

COFFEE SHOP SALES DASHBOARD



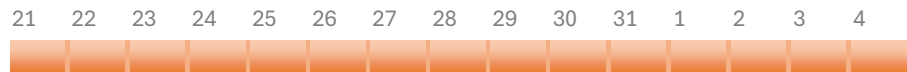
Date

All Periods

DAYS ▾

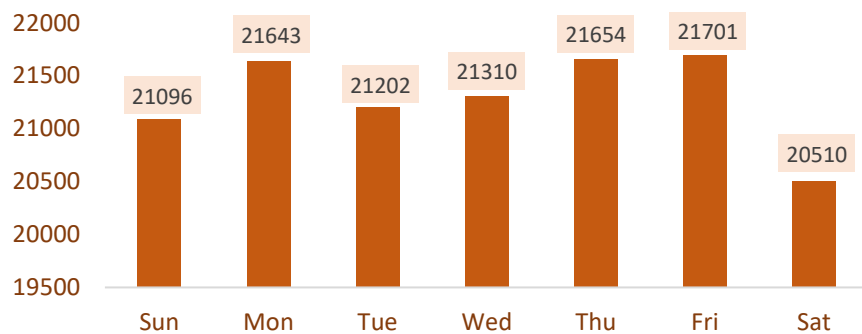
MAY 2023

JUN 2023



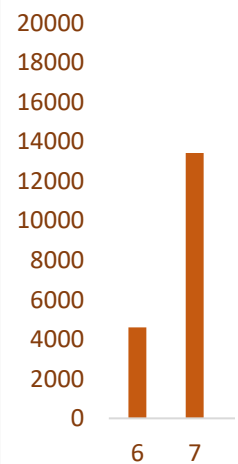
Total Revenue
\$698,8

Transaction by day of week



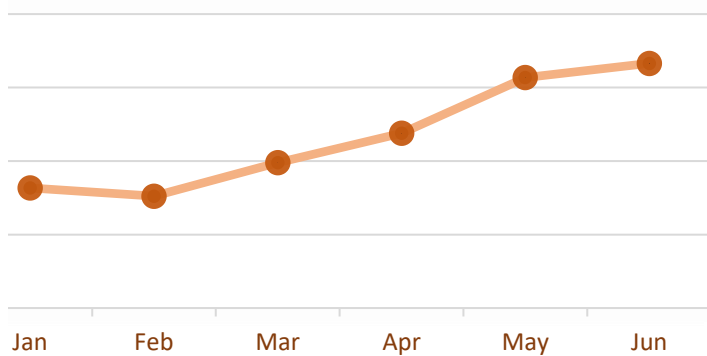
Summarize:

Most sales were implemented in June
Most sales were implemented on Friday and the least on Saturday
Most of the income comes from "Hell's Kitchen" restaurant (\$236,511)
The peak hour is between 7 and 10
"Packaged Chocolate", "Branded" and Loose Tea are the worst seller categories
"Brewed Chai tea" is the bestseller product type, meanwhile, "Sugar free syrup" is the worst.

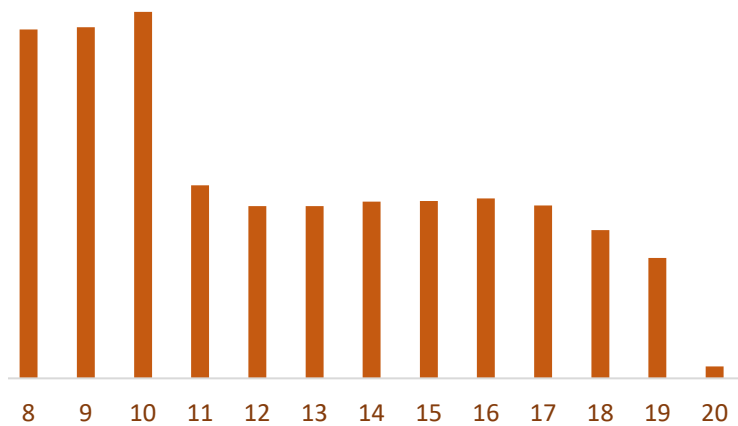


Revenue Total Transactions
312 149,116

Revenue by Month



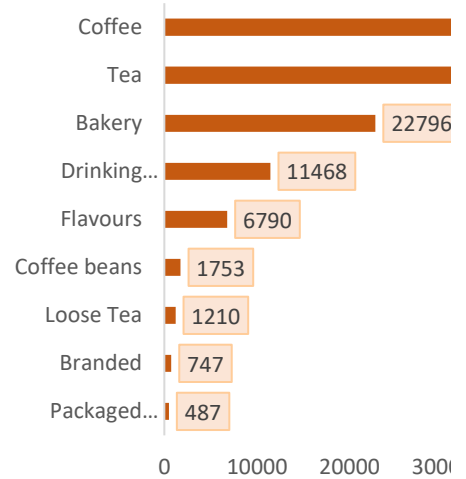
Transaction by Hour



Product Category

Bakery	Branded
Coffee	Coffee beans
Drinking Cho...	Flavours
Loose Tea	Packaged Ch..
Tea	

Total



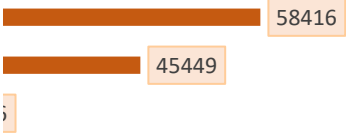
Location

Astoria

Hell's Kitchen

Lower Manhattan

tal



00 40000 50000 60000 70000