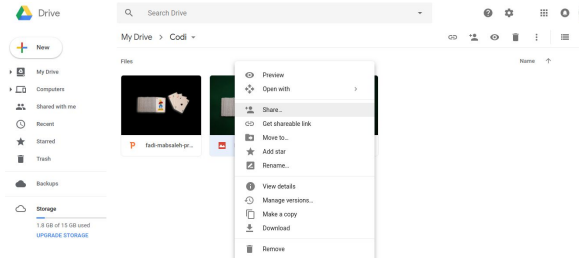
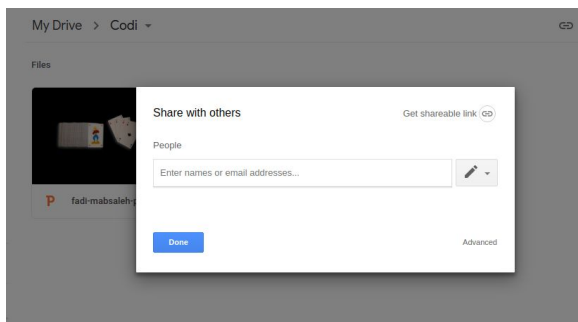


UPLOAD PHOTO ON THE WEBSITE VIA MAVO

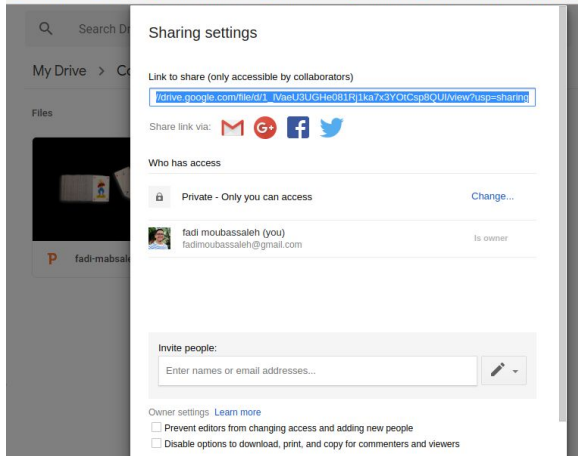
- 1- upload your photo on drive.google.com
- 2- press right click on the photo then press Share



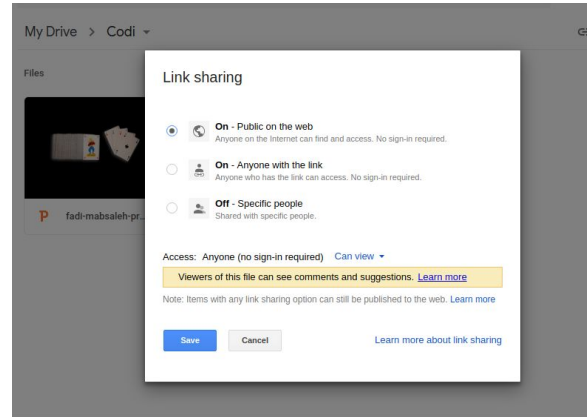
- 3- press on Advanced




- 4- click on Change..



- 5-choose **on - public on the web** then save and copy the shared link.



- 6- go to gdurl.com and paste the link you copied in the field and press create permalink



- 7- scroll down and copy the Standard URL, Then you can paste it on **your website**

