

Date

04/07/1996

06/05/1998

1.266M

Grand Total Sales

100.00%

PCT

ShipCountry

All

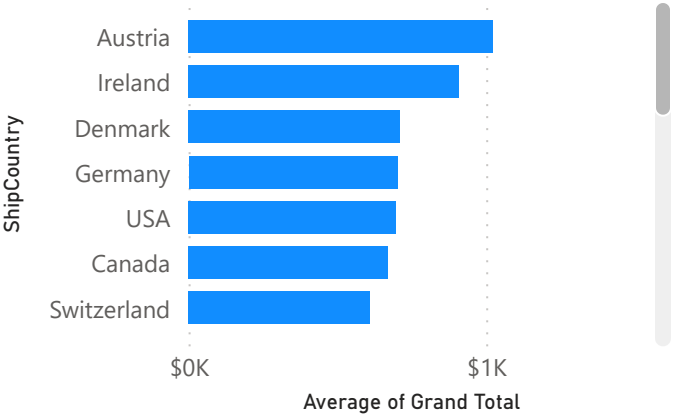
CategoryName

- Beverages
- Condiments
- Confections
- Dairy Products
- Grains/Cereals
- Meat/Poultry
- Produce
- Seafood

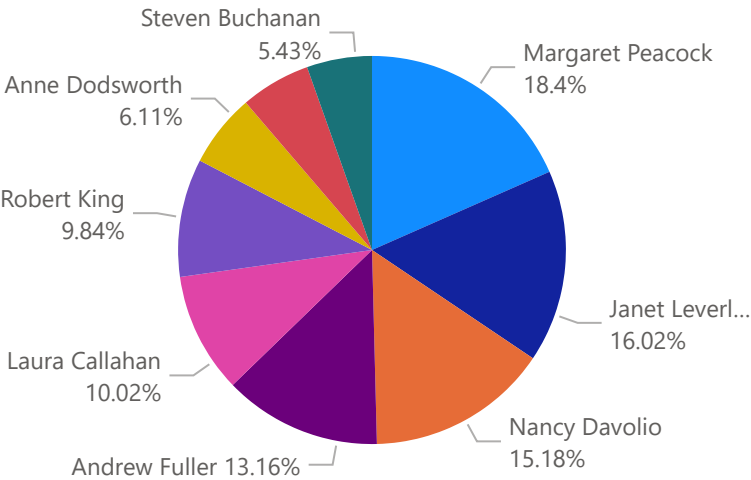
CategoryName	Sum of Grand Total	Sum of PCT of Grand Total
Beverages	\$267,868	21.16%
Dairy Products	\$234,507	18.53%
Confections	\$167,357	13.22%
Meat/Poultry	\$163,022	12.88%
Seafood	\$131,262	10.37%
Condiments	\$106,047	8.38%
Produce	\$99,985	7.90%
Grains/Cereals	\$95,745	7.56%
Total	\$1,265,793	100.00%

Full Name	Sum of Grand Total	Sum of PCT of GrandTotal
Andrew Fuller	\$166,538	13.16%
Anne Dodsworth	\$77,308	6.11%
Janet Leverling	\$202,813	16.02%
Laura Callahan	\$126,862	10.02%
Margaret Peacock	\$232,891	18.40%
Michael Suyama	\$73,913	5.84%
Nancy Davolio	\$192,108	15.18%
Robert King	\$124,568	9.84%
Steven Buchanan	\$68,792	5.43%
Total	\$1,265,793	100.00%

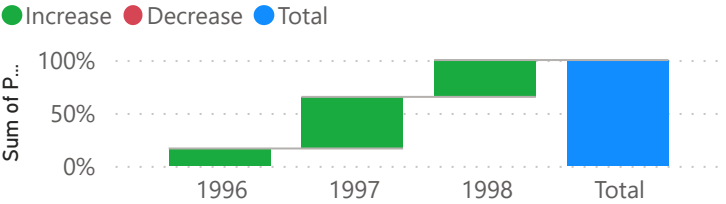
Average of Grand Total by ShipCountry



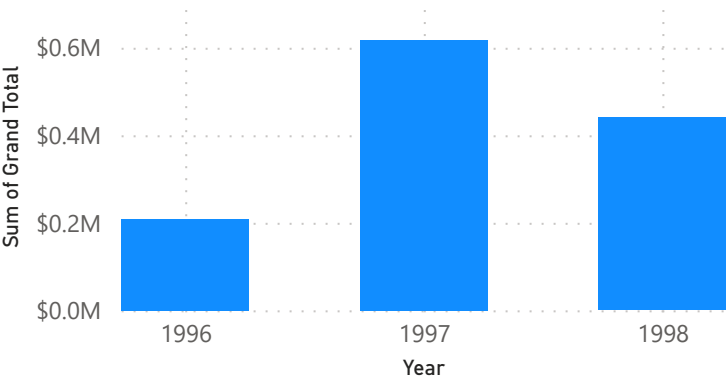
Sum of PCT of Grand Total by Full Name



Sum of PCT of Grand Total by Year



Sum of Grand Total by Year



Month	1996	1997	1998	Total
April		\$53,033	\$123,799	\$176,832
January		\$61,258	\$94,222	\$155,480
March		\$38,547	\$104,854	\$143,401
February		\$38,484	\$99,415	\$137,899
December	\$45,240	\$71,398		\$116,638
October	\$37,516	\$66,749		\$104,265
November	\$45,600	\$43,534		\$89,134
September	\$26,381	\$55,629		\$82,011
July	\$27,862	\$51,021		\$78,883
August	\$25,485	\$47,288		\$72,773
May		\$53,781	\$18,334	\$72,115
June		\$36,363		\$36,363
Total	\$208,084	\$617,085	\$440,624	\$1,265,793