

Date

1/1/2024

12/30/2024



Doctor_Names

- ☐ Alex Davis
- ☐ David Jones
- ☐ David Taylor
- ☐ Jane Davis
- ☐ Jane Smith
- ☐ Linda Brown
- ☐ Linda Wilson
- ☐ Robert Davis
- ☐ Sarah Smith
- ☐ Sarah Taylor

Treatment_Types

- ☐ Chemotherapy
- ☐ ECG
- ☐ MRI
- ☐ Physiotherapy
- ☐ X-Ray

Clear All Slicers

50

Total Patients

10

Total Doctors

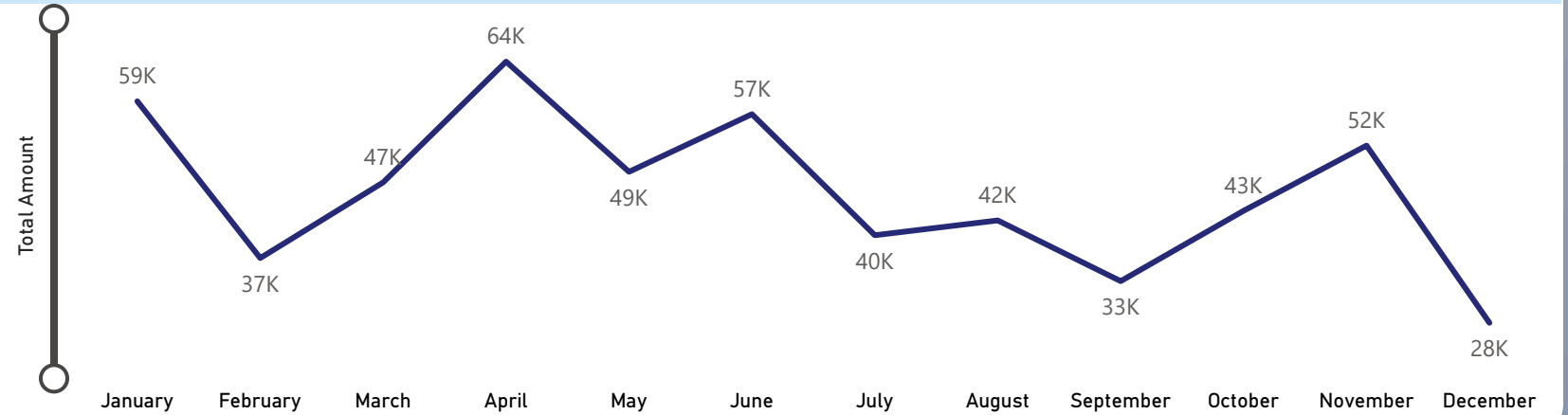
200

Total Appointments

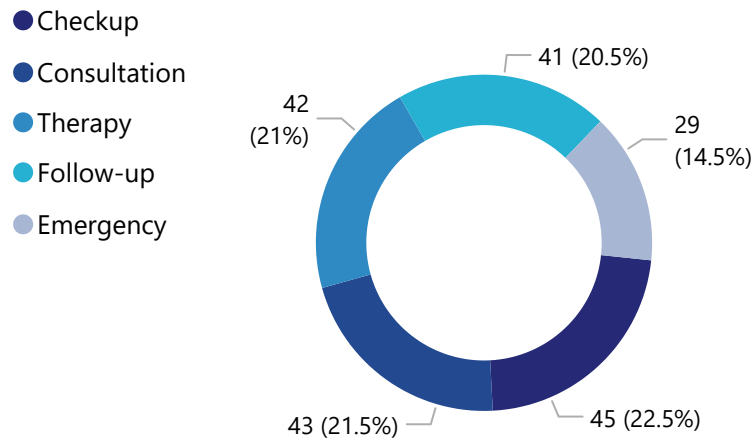
₹ 551K

Total Revenue

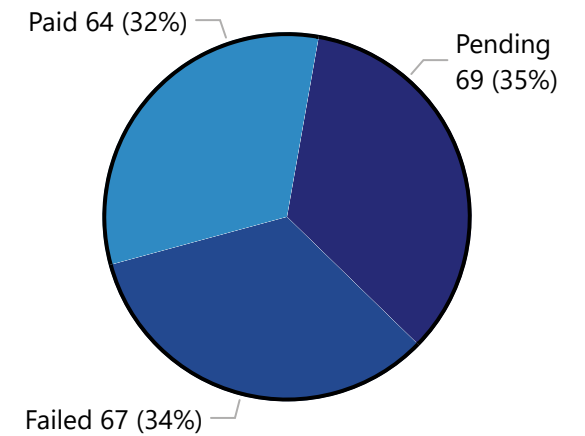
Revenue Trend Over Time



Reason for Patients Visits



Payment Status Breakdown



Date

1/1/2024

12/30/2024

Branch

- ☐ Central Hospital
- ☐ Eastside Clinic
- ☐ Westside Clinic

Specialization

- ☐ Dermatology
- ☐ Oncology
- ☐ Pediatrics

10

Total Doctors

200

Total Appointments

48

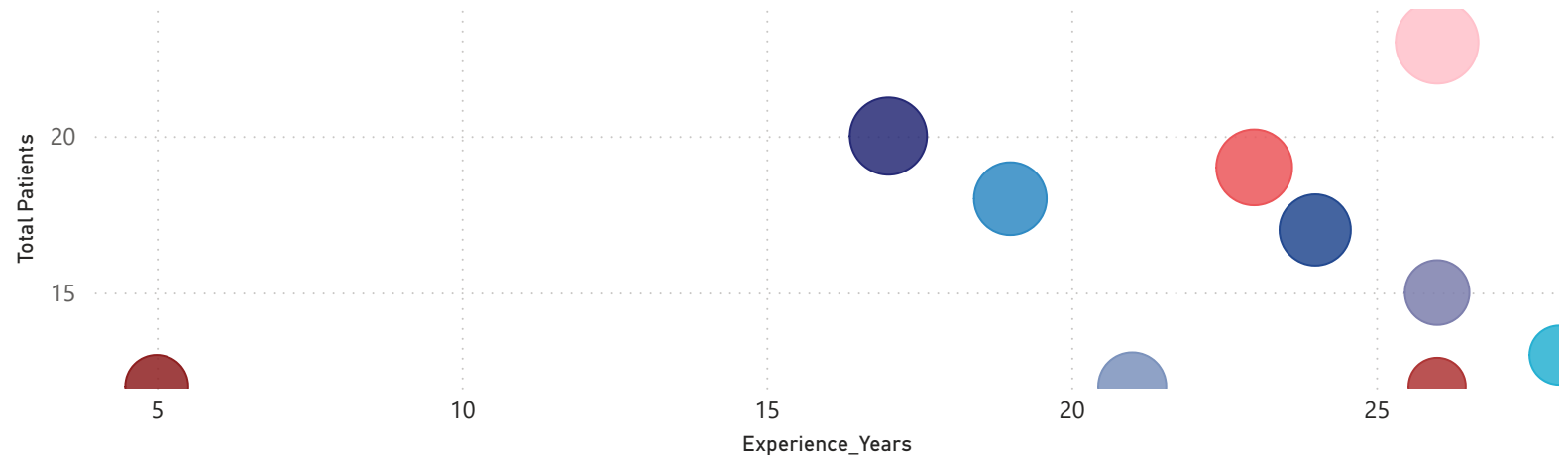
Top Doctor

20

Avg. Appointment

Clear All Slicers

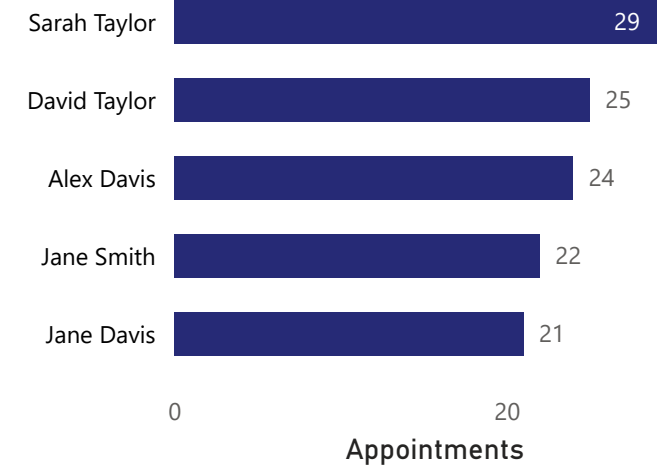
Experience vs Patients Load



Doctor Summary

Name	Specialization	years_experience	Total_Patients
Sarah Taylor	Dermatology	26	23
David Taylor	Dermatology	17	20
Alex Davis	Pediatrics	23	19
Jane Smith	Pediatrics	19	18
Jane Davis	Pediatrics	24	17
Sarah Smith	Pediatrics	26	15
David Jones	Pediatrics	28	13
Linda Brown	Dermatology	5	12
Linda Wilson	Oncology	21	12
Robert Davis	Oncology	26	12
Total			48

Appointments per Doctor



Date

1/1/2024

12/30/2024

Gender

- ☐ F
☐ M

Treatment

- ☐ Chemotherapy
☐ ECG
☐ MRI
☐ Physiotherapy
☐ X-Ray

Clear All Slicers

50

Total Patients

28

Active Patients

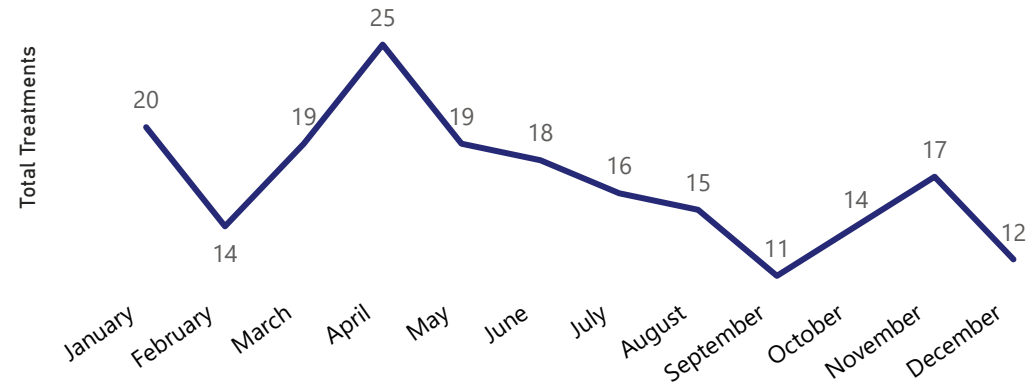
P012

Top Billed Patient

₹ 30K

Top Billed Amount

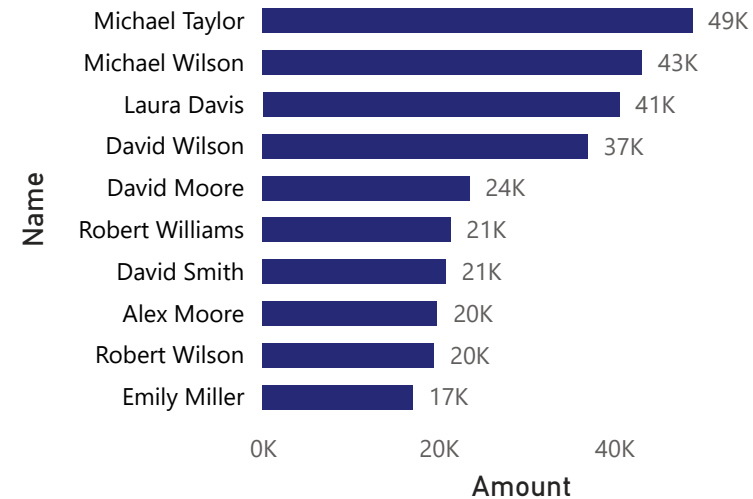
Treatment Volume Over Time



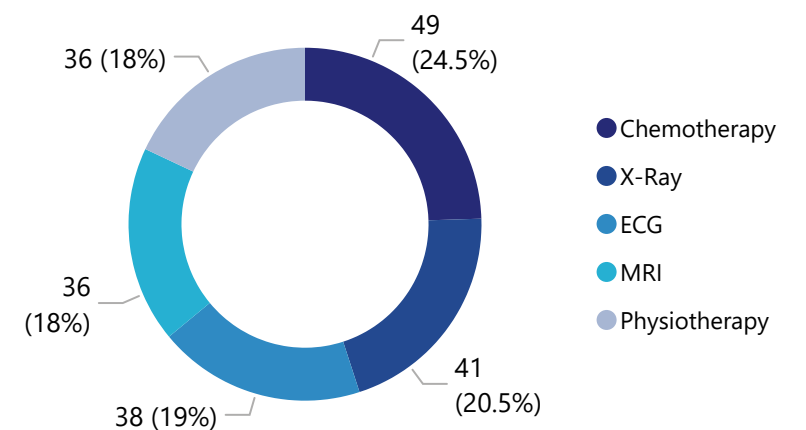
Patient Summary

full_name	Last Visit Date	Total Billed
Alex Johnson	30-12-2024	₹ 10,734.38
Alex Moore	08-12-2024	₹ 13,656.67
Alex Taylor	05-12-2024	₹ 13,236.19
David Moore	26-12-2024	₹ 23,554.06
Emily Williams	24-12-2024	₹ 5,602.68
Jane Wilson	17-12-2024	₹ 14,357.43
Laura Davis	26-12-2024	₹ 30,053.08
Linda Johnson	18-12-2024	₹ 13,237.69
Robert Miller	06-12-2024	₹ 13,732.02
Sarah Miller	20-12-2024	₹ 10,408.9

Top 10 Patients by Billing



Treatment Types Distribution



Date

1/1/2024

12/30/2024



Payment Method

- ☐ Cash
- ☐ Credit Card
- ☐ Insurance

Payment Satus

- ☐ Failed
- ☐ Paid
- ☐ Pending

Clear All Slicers

₹ 551K

Total Revenue

2.76K

Avg Bill Amount

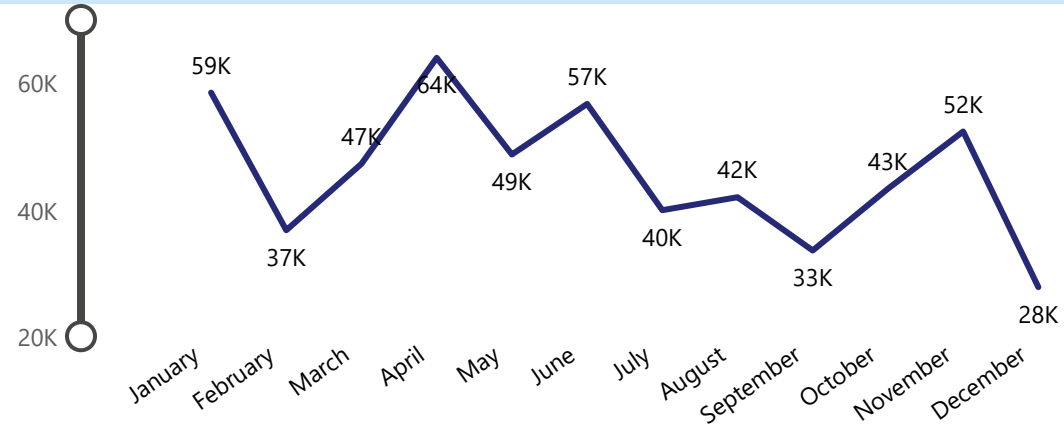
69

Pending Payments

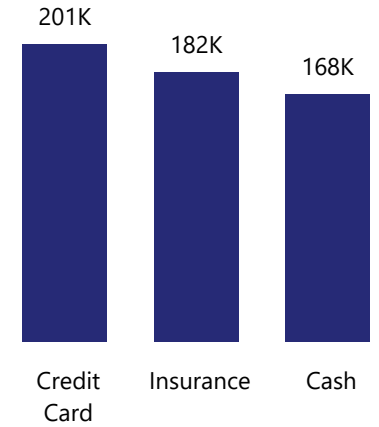
32.00

Paid bill %

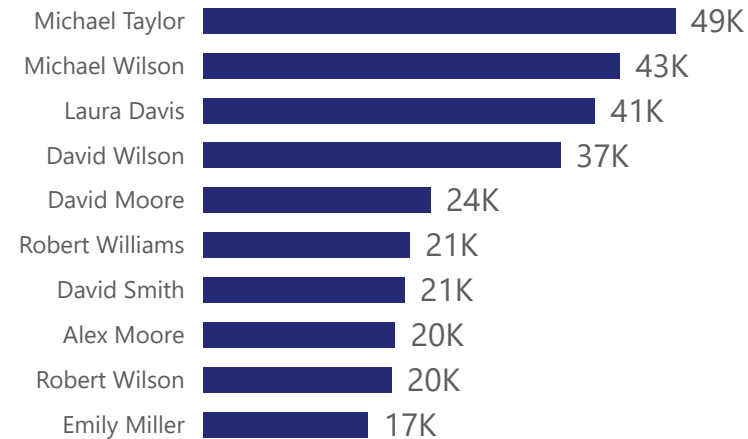
Revenue Trend Over Time



Revenue by Payment Method



Top 10 Revenue Generating Patients



Payment Status Distribution

