

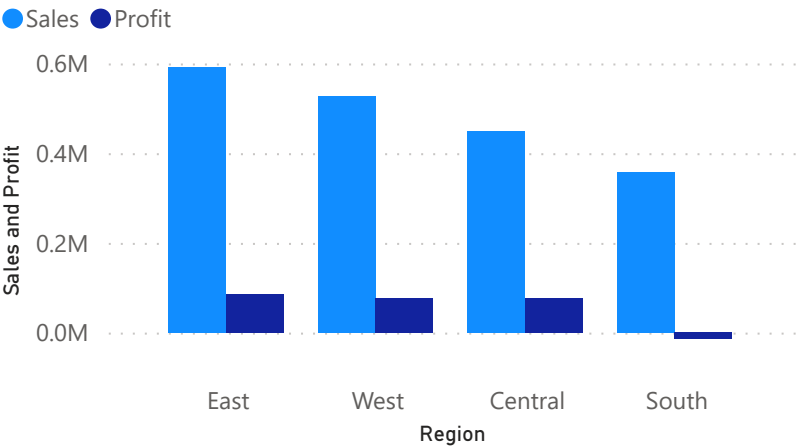
19,24,337.88

Sales

22407761.18%

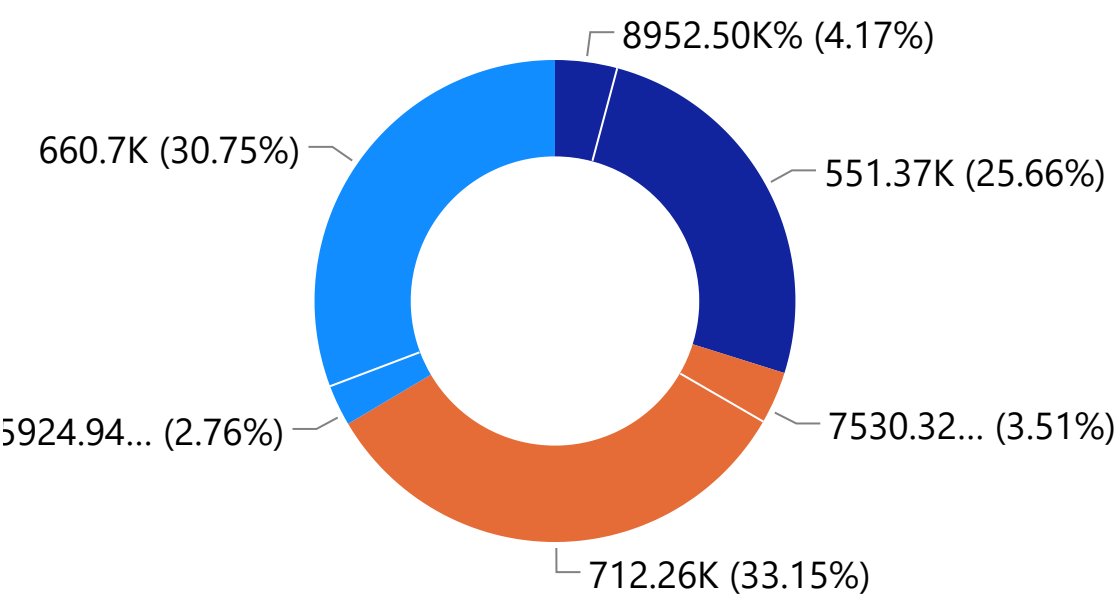
Profit

Sales and Profit by Region



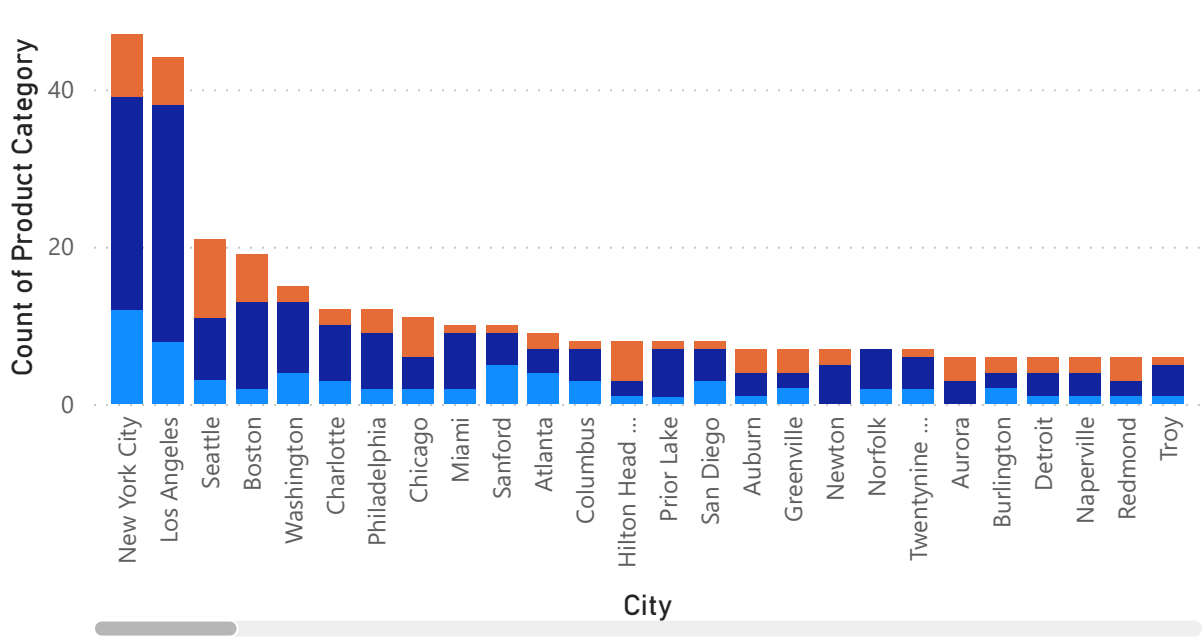
Profit and Sales by Product Category

Product Category: Office Supplies, Technology, Furniture



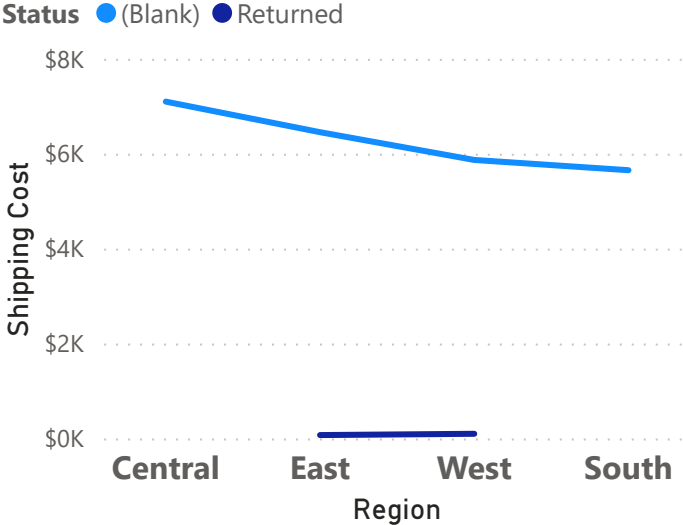
Count of Product Category by City and Product Category

Product Category: Furniture, Office Supplies, Technology



City	Shipping Cost	Profit
Aberdeen	\$49	-28624.50%
Abilene	\$5	338.40%
Addison	\$2	1136.56%
Adrian	\$24	71067.24%
Agawam	\$7	-11420.00%
Alamogordo	\$8	-8882.00%
Albemarle	\$9	-1176.80%
Albuquerque	\$5	66477.10%
Alexandria	\$22	-61879.57%
Allen Park	\$9	77613.92%
Allentown	\$32	-19799.24%
Altamonte Springs	\$154	60176.80%
Total	\$25,245	22407761.18%

Shipping Cost by Region and Status



LOSS DUE TO RETURN by Region

