

GRIDS
Tutorials

Website Workshop

gridsusc.github.io



- Workshop is an introduction to HTML and CSS
- Focus is on Bootstrap
- Beginner-friendly
- By the end of the workshop, you will have the tools to be able to build a responsive website with Bootstrap



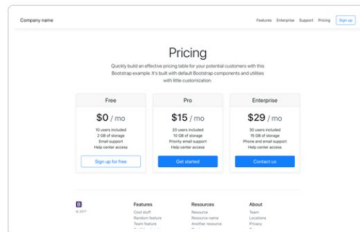
Bootstrap

- **HTML (Hypertext Markup Language) and CSS (Cascading Style Sheets) are two of the core technologies for building Web pages**
- **HTML provides the content and structure of the page**
 - Markup language
- **CSS provides the presentation and design of the page**
 - Sheet style language
 - Independent of HTML

- **Bootstrap is the most popular HTML, CSS, and JS Framework for developing responsive and mobile-first websites**
- **Features responsive grid system, extensive pre-built components, and more**
- **Bootstrap saves you from writing lots of CSS code and is FREE!**

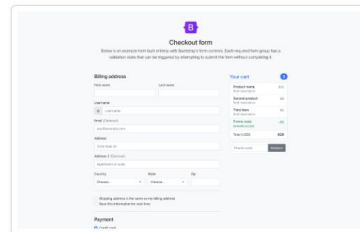
Bootstrap has a number of templates to help you quickly build a responsive website.

See examples on <https://getbootstrap.com/docs/5.1/examples/>



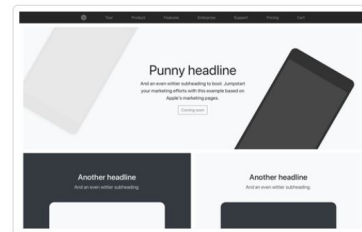
Pricing

Example pricing page built with Cards and featuring a custom header and footer.



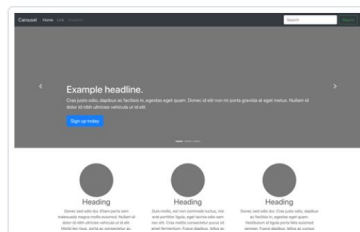
Checkout

Custom checkout form showing our form components and their validation features.



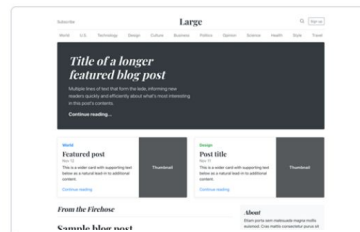
Product

Lean product-focused marketing page with extensive grid and image work.



Carousel

Customize the navbar and carousel, then add some new components.



Blog

Magazine like blog template with header, navigation, featured content.



Dashboard

Basic admin dashboard shell with fixed sidebar and navbar.

Follow along with the workshop by cloning the GitHub repository

[https://github.com/gridsusc/GRIDS-Tutorials/tree/main/
Bootstrap_Workshop_1_Fall2021](https://github.com/gridsusc/GRIDS-Tutorials/tree/main/Bootstrap_Workshop_1_Fall2021)