

\$4,58bn

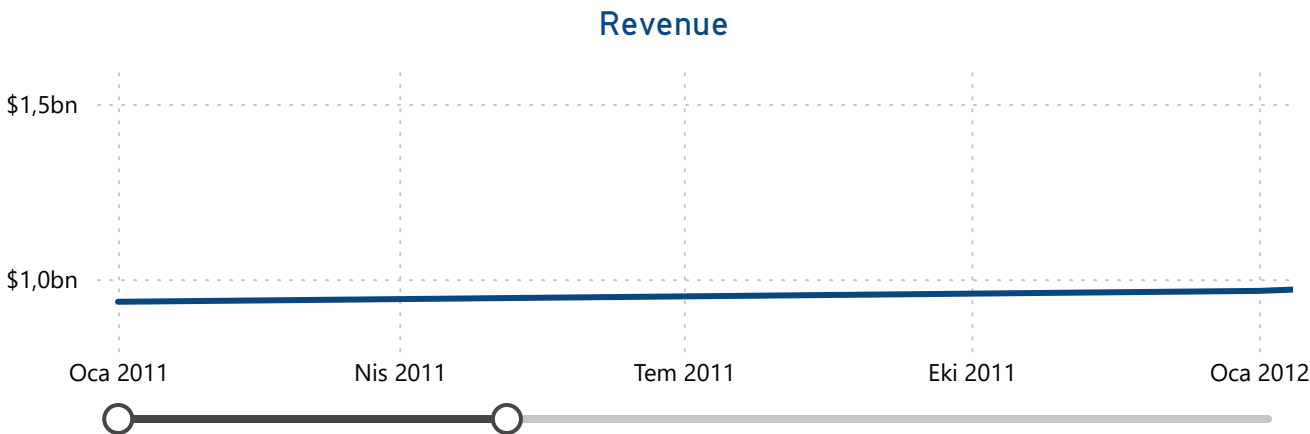
Profit

25K

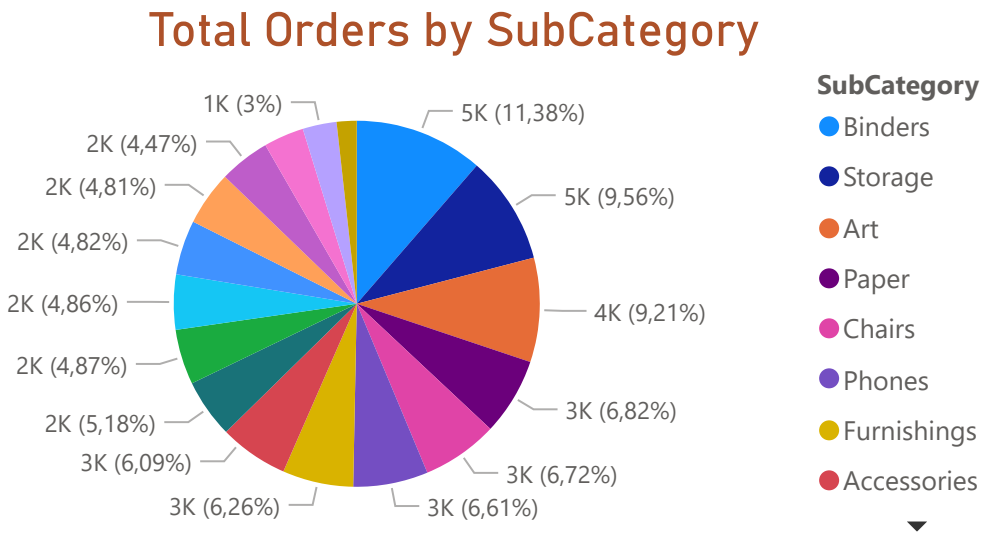
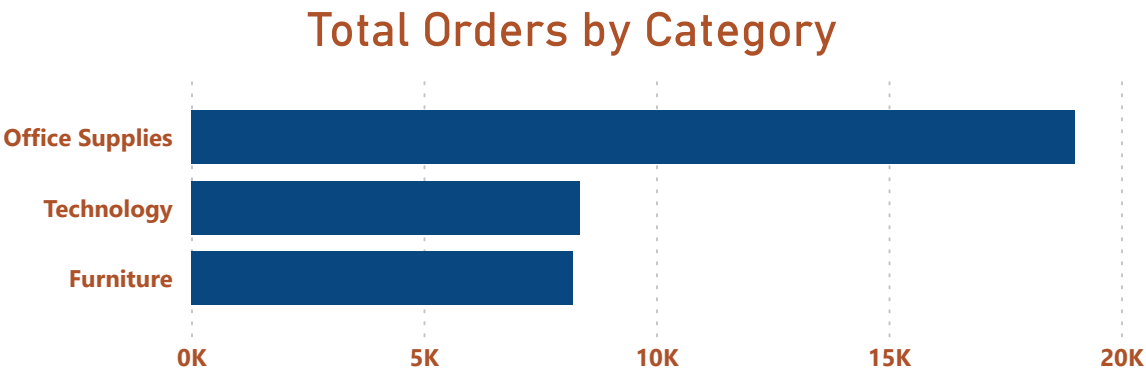
Total Orders

178K

Total Quantity



Product Name	QuantitySoldPerComponent	Profit	Revenue
Staples	834	\$19.058.189	\$2.253.245
Stanley Pencil Sharpener, Water Color	263	\$101.487	\$886.403
Smead File Cart, Single Width	250	(\$670.670)	\$17.554.038
Sanford Pencil Sharpener, Water Color	285	\$519.767	\$2.327.256
Sanford Pencil Sharpener, Easy-Erase	263	\$266.366	\$897.454
Ibico Index Tab, Clear	358	\$4.937.311	\$5.737.155
Eldon File Cart, Single Width	262	\$1.383.311	\$10.289.464
Cardinal Index Tab, Clear	382	\$243.685	\$1.914.921
Avery Index Tab, Clear	264	\$4.228.064	\$1.980.660
Acco Index Tab, Clear	228	\$44.933	\$602.282



Ship Mode

☐ First Class  
☐ Same Day  
☐ Second Class  
☐ Standard Class

(Most Sold by Default) Product Name

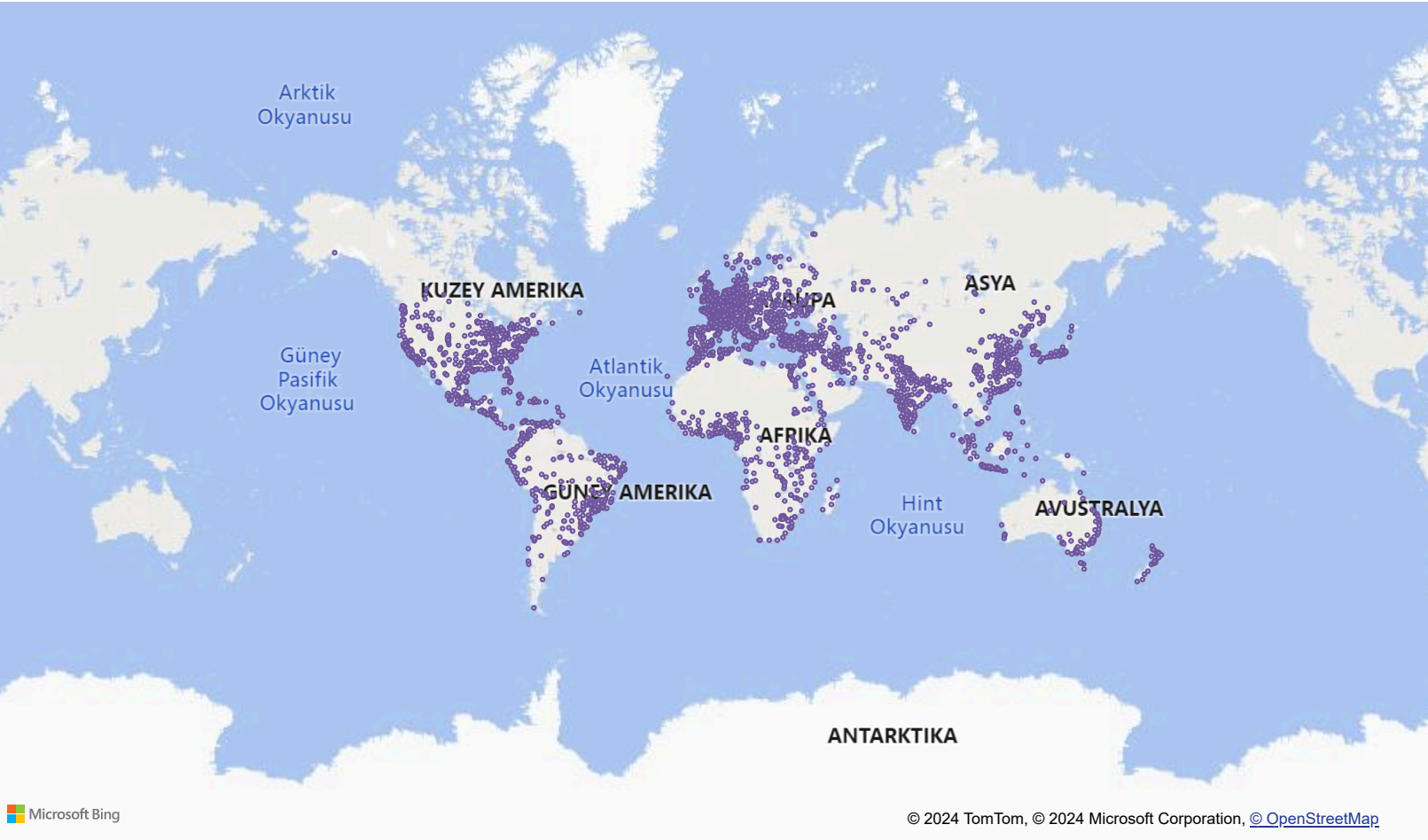
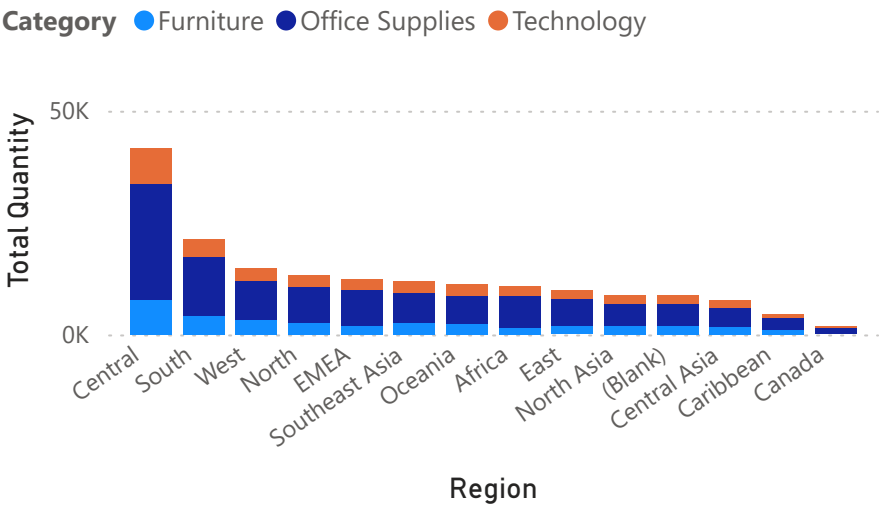
Xerox 1964



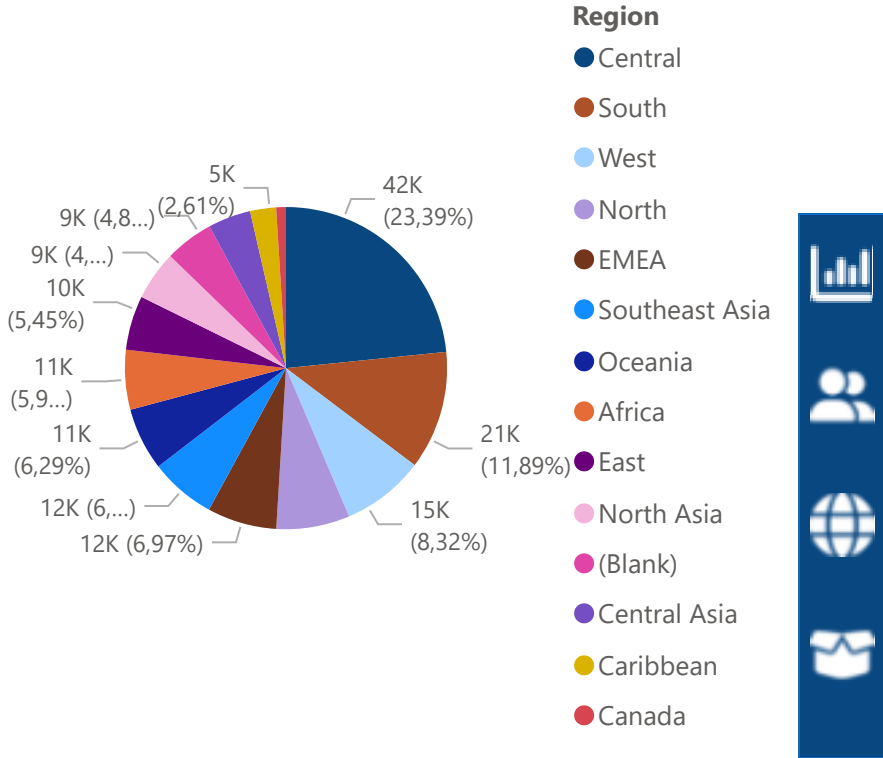
City	Total Quantity	Profit
New York City	101	\$7.432.413
	100	\$53.869
Los Angeles	83	\$1.018.698
Houston	61	\$684.468
San Francisco	60	\$1.512.968
Philadelphia	46	(\$4.198.621)
Vienna	44	\$100.899



Total Quantity by Region and Category



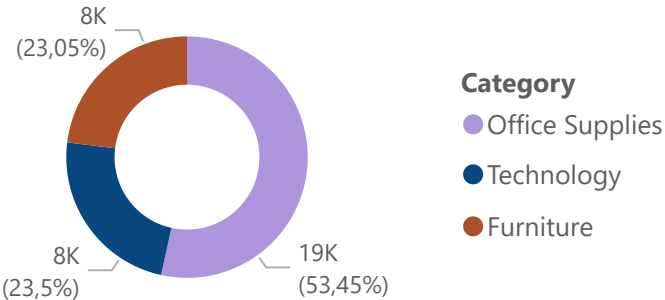
Total Quantity by Region



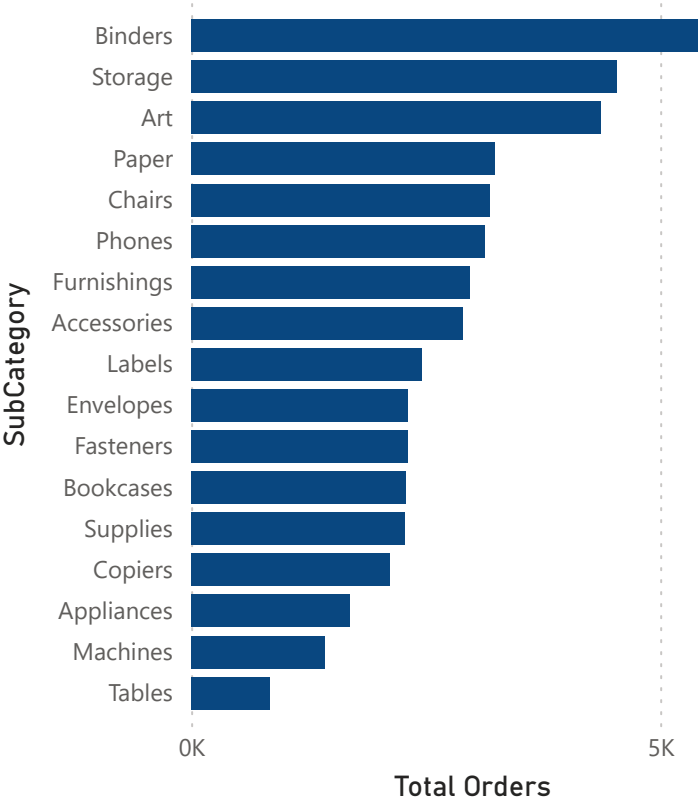
# #10- 4 1/8" x 9 1/2" Recycled Envelopes

Product Name

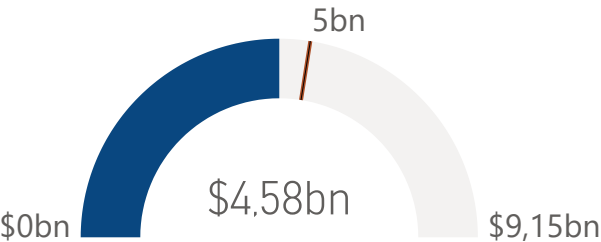
Categories



Categories



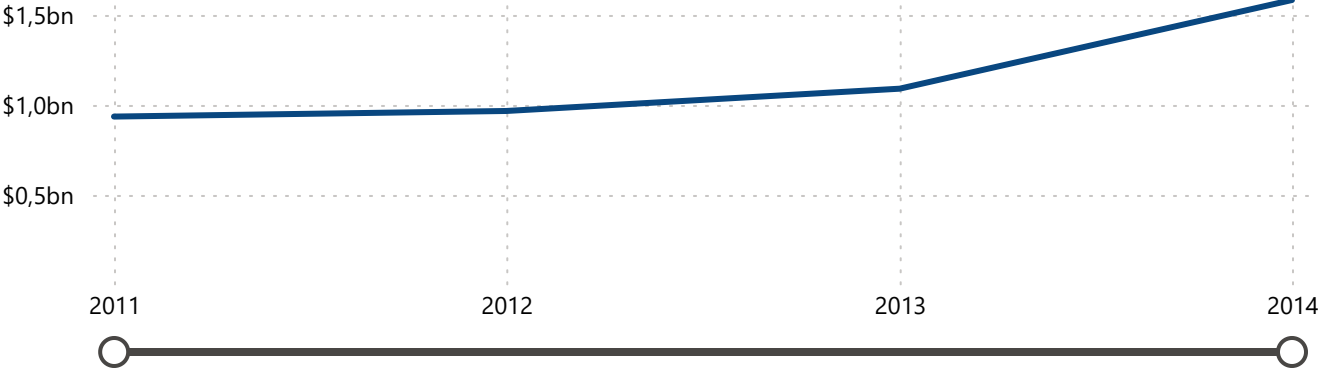
Profit and Target for Products



Target Profit

5bn

Profit



Product Name

Profit

Revenue

Zipper Ring Binder Pockets	\$48.516	\$49.452
Zebra ZM400 Thermal Label Printer	\$3.343.536	\$69.657
Zebra Zazzle Fluorescent Highlighters	\$206.720	\$84.512
Zebra GX420t Direct Thermal/Thermal Transfer Printer	\$2.516.703	\$817.663
Zebra GK420t Direct Thermal/Thermal Transfer Printer	(\$93.828)	\$70.371
XtraLife ClearVue Slant-D Ring Binders by Cardinal	(\$20.384)	\$34.104
XtraLife ClearVue Slant-D Ring Binder, White, 3"	\$769.232	\$227.540
X-Rack File for Hanging Folders	\$413.214	\$104.997
Xiaomi Mi3	\$5.927.896	\$227.996
Xerox WorkCentre 6505DN Laser Multifunction Printer	(\$2.519.958)	\$2.519.958



1590

Customer Count

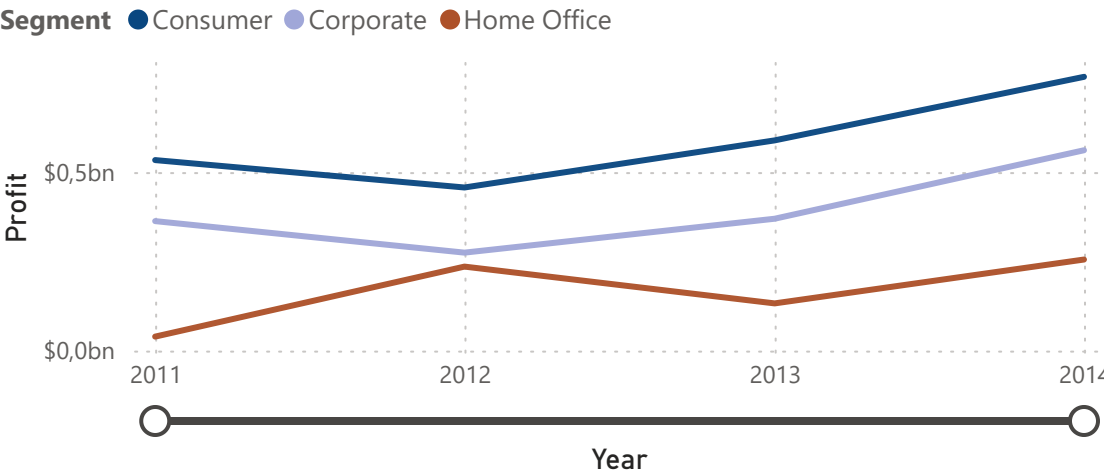
2,88M

Average Profit per Customer

Total Orders (Customer Detail)

Total Profit (Customer Detail)

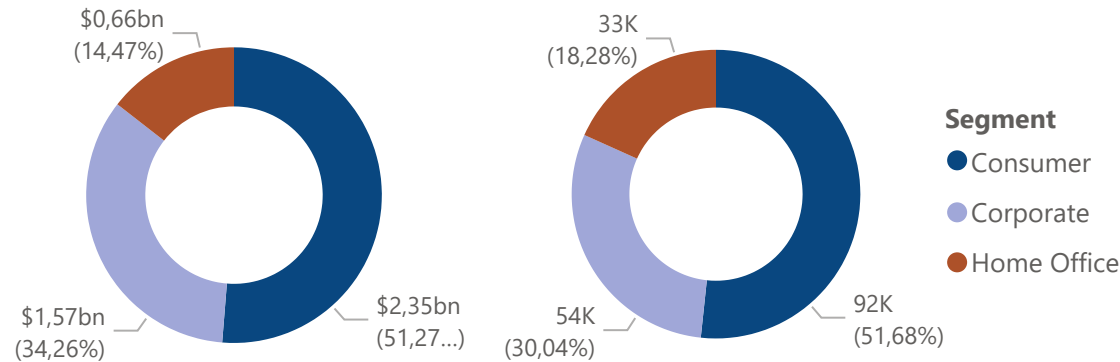
Profit by Year and Segment



CustomerID	CustomerName	Segment	Total Orders	Sum of Revenue
EM-14140	Eugene Moren	Home Office	30	\$216.441.674
RS-19420	Ricardo Sperren	Corporate	28	\$209.814.531
AG-10675	Anna Gayman	Consumer	21	\$209.542.346
EP-13915	Emily Phan	Consumer	33	\$209.012.176
NW-18400	Natalie Webber	Consumer	26	\$208.661.158
AH-10195	Alan Haines	Corporate	25	\$207.191.277
DB-13405	Denny Blanton	Consumer	26	\$205.674.881
KE-16420	Katrina Edelman	Corporate	31	\$201.628.572
MC-17425	Mark Cousins	Corporate	30	\$201.220.045
PT-19090	Pete Takahito	Consumer	25	\$200.375.937
AH-195	Alan Haines	Corporate	9	\$1.434.567
MC-7425	Mark Cousins	Corporate	5	\$981.206

Profit by Segment

Quantity Sold by Segment



Profit by Order Priority

Quantity Sold by Order Priority

