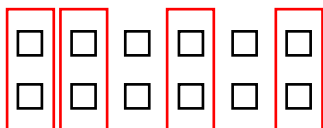
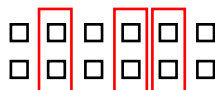


KARL FILTER MODE JUMPER SETTINGS

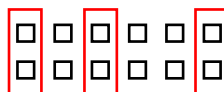
LOW PASS MODE



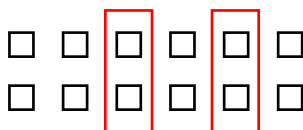
L = LOW PASS MODE
R = HIGH PASS MODE



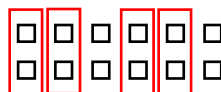
L = HIGH PASS MODE
R = LOW PASS MODE



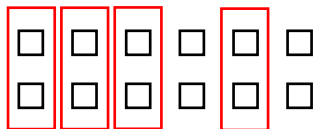
HIGH PASS MODE



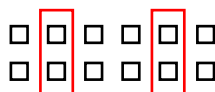
L = LOW PASS MODE
R = PHASER MODE



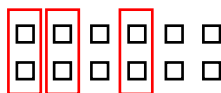
PHASER MODE



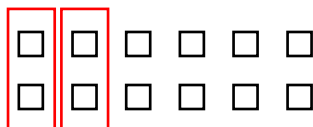
L = OVERDRIVE MODE
R = HIGH PASS MODE



L = LOW PASS MODE
R = OVERDRIVE MODE



OVERDRIVE MODE



L = PHASER MODE
R = OVERDRIVE MODE

