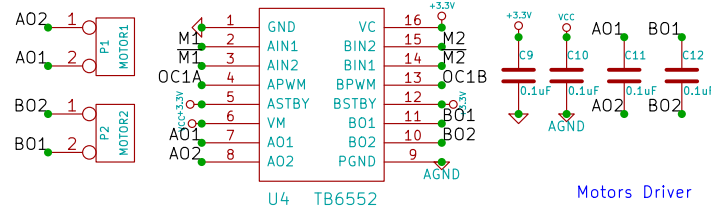
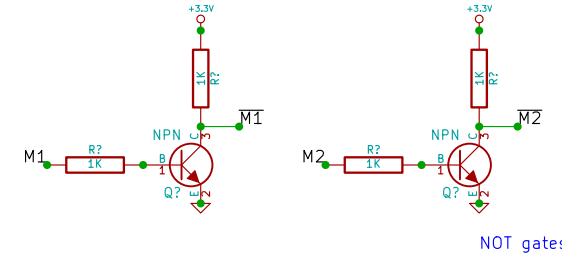


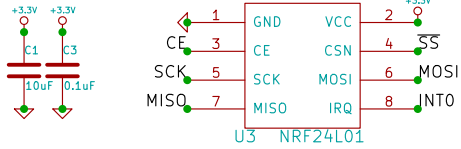
Interrupt Socket/Encoders Purpose



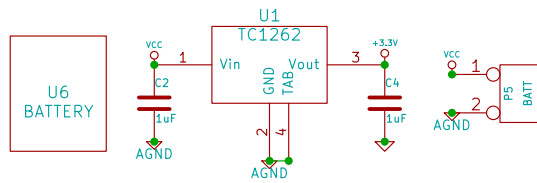
Motors Driver



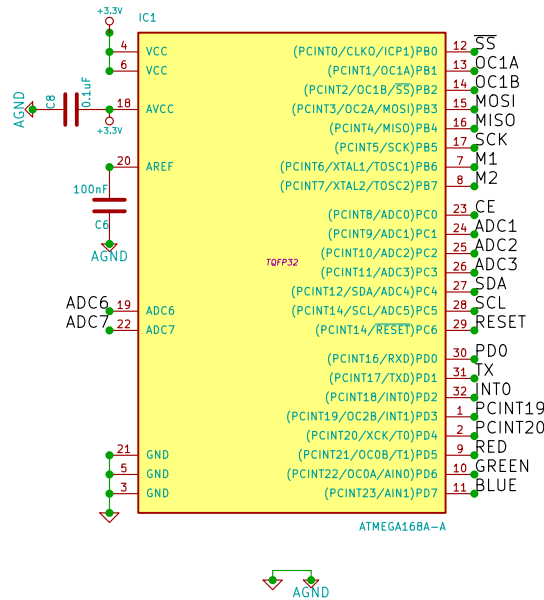
NOT gates



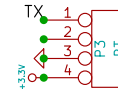
Communication Module



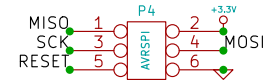
Power Regulator



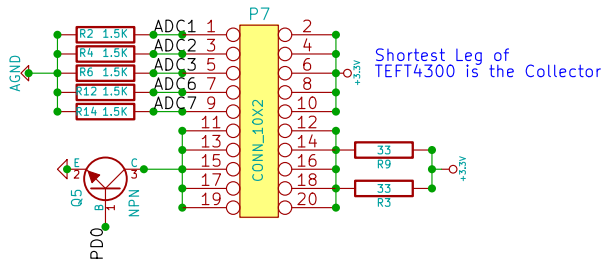
Microcontroller



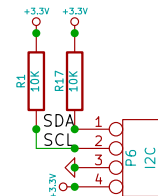
Bluetooth Socket



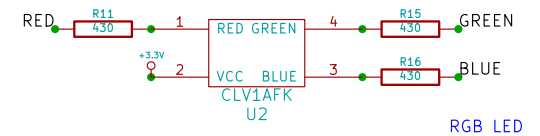
SPI Connector



Sensors Module



Expansion Modules Connector  
I2C or ADC usage



RGB LED

Universidad de los Andes Designed by: Andrés Rengifo This work is licensed under a: Creative Commons Attribution–NonCommercial–ShareAlike 4.0 International License <a href="http://creativecommons.org/licenses/by-nc-sa/4.0/">http://creativecommons.org/licenses/by-nc-sa/4.0/</a>		
File: MainBoard.sch		
Sheet: /		
Title: Main Board		
Size: A4	Date: 4 jul 2015	Rev:
KiCad E.D.A.		Id: 1/1