

SALES ANALYSIS | AMAZON PRODUCTS



FILTER

Product Categ...

All

Qtr

All

\$2.18M

YTD Sales

\$811.09K

QTD Sales

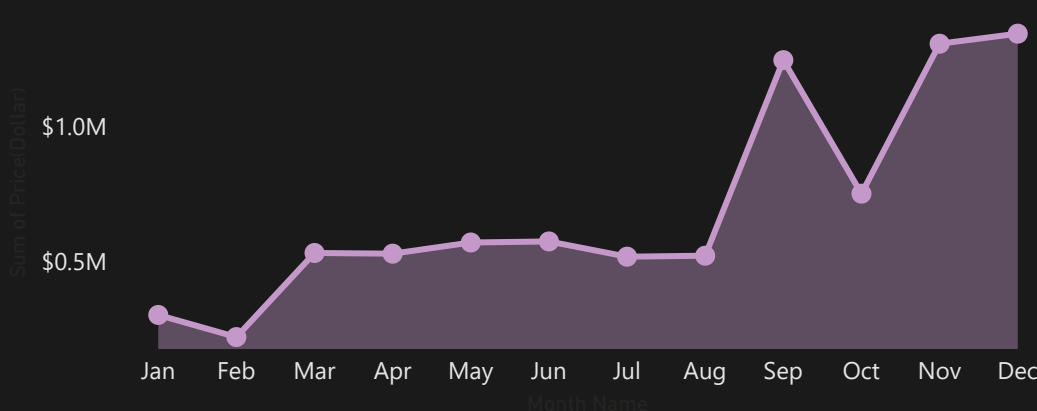
27.75K

YTD Products Sold

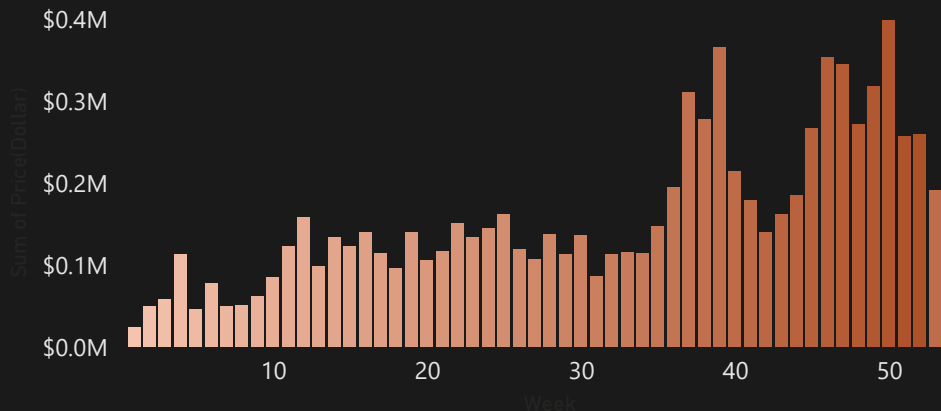
19.42M

YTD Reviews

Sales by Month




Sales by Week



Sales by Product Category

Product Category	YTD Sales	QTD Sales	% YTD Sales
Men Shoes	\$940,266.00	\$325,090	43.18%
Camera	\$492,521.00	\$188,381	22.62%
Men Clothes	\$357,644.00	\$136,700	16.42%
Car Accessories	\$237,290.00	\$91,359	10.90%
Toys	\$110,839.00	\$30,382	5.09%
Mobile & Accessories	\$39,178.00	\$39,178	1.80%
Total	\$2,177,738.00	\$811,090	100.00%

Top 5 Products by YTD Sales



Top 5 Products by YTD Reviews

