

# OFFICIAL CANVASS

## GENERAL PRIMARY ELECTION

MARCH 20, 2018



2329 South MacArthur Boulevard  
Springfield, Illinois 62704  
217/782-4141

James R. Thompson Center  
100 West Randolph  
Suite 14-100  
Chicago, Illinois 60601  
312/814-6440

BOARD MEMBERS  
William J. Cadigan, Chairman  
John R. Keith, Vice Chairman  
Andrew K. Carruthers, Member  
Ian K. Linnabary, Member  
William M. McGuffage, Member  
Katherine S. O'Brien, Member  
Charles W. Scholz, Member  
Casandra B. Watson, Member

[www.elections.il.gov](http://www.elections.il.gov)

Steven S. Sandvoss  
EXECUTIVE DIRECTOR

Illinois State Board of Elections

General Primary of March 20, 2018

Total Voters Registered

7,945,074

County	Reg	County	Reg	County	Reg
ADAMS	47,422	HARDIN	3,176	MORGAN	21,747
ALEXANDER	5,303	HENDERSON	4,847	MOULTRIE	8,548
BOND	10,978	HENRY	35,896	OGLE	30,493
BOONE	32,552	IROQUOIS	17,933	PEORIA	113,911
BROWN	3,337	JACKSON	31,777	PERRY	14,561
BUREAU	23,661	JASPER	6,859	PIATT	12,091
CALHOUN	3,542	JEFFERSON	23,547	PIKE	10,266
CARROLL	10,449	JERSEY	15,188	POPE	2,989
CASS	7,704	JoDAVIESS	15,938	PULASKI	4,395
CHAMPAIGN	119,979	JOHNSON	8,834	PUTNAM	4,269
CHRISTIAN	20,925	KANE	305,679	RANDOLPH	21,563
CLARK	11,886	KANKAKEE	67,383	RICHLAND	11,517
CLAY	8,809	KENDALL	72,920	ROCK ISLAND	86,055
CLINTON	24,486	KNOX	32,995	SALINE	16,361
COLES	29,515	LAKE	439,860	SANGAMON	131,964
COOK	3,043,887	LaSALLE	69,838	SCHUYLER	5,362
CRAWFORD	12,328	LAWRENCE	8,737	SCOTT	3,615
CUMBERLAND	7,636	LEE	22,216	SHELBY	14,595
DeKALB	56,946	LIVINGSTON	21,221	ST. CLAIR	190,018
DeWITT	10,885	LOGAN	18,163	STARK	4,100
DOUGLAS	11,564	MACON	74,132	STEPHENSON	34,036
DuPAGE	633,638	MACOUPIN	32,632	TAZEWELL	89,252
EDGAR	11,968	MADISON	174,508	UNION	11,849
EDWARDS	4,342	MARION	24,318	VERMILION	45,711
EFFINGHAM	23,564	MARSHALL	8,253	WABASH	8,459
FAYETTE	13,572	MASON	9,040	WARREN	11,616
FORD	8,664	MASSAC	10,484	WASHINGTON	9,601
FRANKLIN	28,534	McDONOUGH	18,905	WAYNE	12,193
FULTON	25,423	McHENRY	223,579	WHITE	10,218
GALLATIN	3,765	McLEAN	108,708	WHITESIDE	37,379
GREENE	8,891	MENARD	9,089	WILL	431,906
GRUNDY	33,916	MERCER	12,125	WILLIAMSON	44,661
HAMILTON	5,643	MONROE	25,313	WINNEBAGO	176,057
HANCOCK	12,244	MONTGOMERY	15,873	WOODFORD	25,792

Illinois State Board of Elections

General Primary of March 20, 2018

Total Voters Registered

7,945,074

Total Ballots Cast

2,103,634

26.48%

County	Ballots	County	Ballots	County	Ballots
ADAMS	6,670	HARDIN	900	MORGAN	6,244
ALEXANDER	1,691	HENDERSON	1,278	MOULTRIE	2,918
BOND	2,854	HENRY	7,645	OGLE	8,468
BOONE	7,525	IROQUOIS	4,696	PEORIA	23,250
BROWN	662	JACKSON	8,683	PERRY	2,901
BUREAU	7,446	JASPER	2,314	PIATT	5,378
CALHOUN	905	JEFFERSON	5,680	PIKE	2,548
CARROLL	3,329	JERSEY	3,073	POPE	823
CASS	1,819	JoDAVIESS	3,708	PULASKI	1,252
CHAMPAIGN	31,574	JOHNSON	2,448	PUTNAM	1,181
CHRISTIAN	4,294	KANE	65,419	RANDOLPH	3,680
CLARK	4,826	KANKAKEE	11,976	RICHLAND	4,318
CLAY	2,935	KENDALL	15,883	ROCK ISLAND	17,265
CLINTON	5,462	KNOX	6,517	SALINE	4,578
COLES	9,238	LAKE	98,944	SANGAMON	31,047
COOK	938,639	LaSALLE	16,185	SCHUYLER	1,350
CRAWFORD	4,239	LAWRENCE	1,546	SCOTT	1,411
CUMBERLAND	3,030	LEE	6,147	SHELBY	4,038
DeKALB	14,531	LIVINGSTON	6,776	ST. CLAIR	35,514
DeWITT	2,773	LOGAN	5,688	STARK	1,510
DOUGLAS	3,816	MACON	16,732	STEPHENSON	8,488
DuPAGE	157,671	MACOUPIN	6,727	TAZEWELL	24,919
EDGAR	2,077	MADISON	43,928	UNION	3,196
EDWARDS	1,779	MARION	4,642	VERMILION	9,999
EFFINGHAM	6,023	MARSHALL	2,892	WABASH	2,110
FAYETTE	3,218	MASON	2,007	WARREN	2,288
FORD	2,336	MASSAC	3,183	WASHINGTON	2,944
FRANKLIN	5,380	McDONOUGH	6,078	WAYNE	3,878
FULTON	5,349	McHENRY	48,504	WHITE	2,557
GALLATIN	1,327	McLEAN	28,516	WHITESIDE	8,995
GREENE	1,922	MENARD	3,061	WILL	95,945
GRUNDY	8,070	MERCER	2,352	WILLIAMSON	9,572
HAMILTON	1,631	MONROE	4,012	WINNEBAGO	49,517
HANCOCK	2,562	MONTGOMERY	5,521	WOODFORD	8,288

Illinois State Board of Elections

General Primary of March 20, 2018

Total Ballots Cast	2,103,634	
Total Ballots REPUBLICAN	739,834	35.17%

County	Ballots	County	Ballots	County	Ballots
ADAMS	4,690	HARDIN	611	MORGAN	5,007
ALEXANDER	184	HENDERSON	566	MOULTRIE	2,161
BOND	1,799	HENRY	4,472	OGLE	5,917
BOONE	4,661	IROQUOIS	3,875	PEORIA	10,279
BROWN	492	JACKSON	3,217	PERRY	1,391
BUREAU	4,238	JASPER	1,631	PIATT	3,867
CALHOUN	332	JEFFERSON	3,288	PIKE	1,880
CARROLL	2,176	JERSEY	2,025	POPE	593
CASS	960	JoDAVIESS	2,285	PULASKI	823
CHAMPAIGN	13,367	JOHNSON	1,856	PUTNAM	435
CHRISTIAN	2,279	KANE	30,977	RANDOLPH	1,734
CLARK	4,220	KANKAKEE	6,448	RICHLAND	3,015
CLAY	2,400	KENDALL	7,658	ROCK ISLAND	6,129
CLINTON	4,336	KNOX	3,451	SALINE	3,096
COLES	6,915	LAKE	38,623	SANGAMON	17,048
COOK	137,285	LaSALLE	7,173	SCHUYLER	957
CRAWFORD	3,182	LAWRENCE	1,026	SCOTT	1,230
CUMBERLAND	2,522	LEE	3,982	SHELBY	2,607
DeKALB	6,631	LIVINGSTON	5,473	ST. CLAIR	12,492
DeWITT	1,927	LOGAN	4,605	STARK	1,307
DOUGLAS	3,182	MACON	8,017	STEPHENSON	6,165
DuPAGE	73,201	MACOUPIN	2,848	TAZEWELL	16,131
EDGAR	1,473	MADISON	20,630	UNION	1,754
EDWARDS	1,636	MARION	3,063	VERMILION	5,908
EFFINGHAM	4,743	MARSHALL	2,343	WABASH	1,705
FAYETTE	2,399	MASON	1,022	WARREN	1,486
FORD	1,900	MASSAC	2,627	WASHINGTON	2,404
FRANKLIN	2,265	McDONOUGH	4,708	WAYNE	3,505
FULTON	2,083	McHENRY	25,974	WHITE	1,588
GALLATIN	278	McLEAN	15,038	WHITESIDE	5,657
GREENE	1,147	MENARD	2,471	WILL	39,630
GRUNDY	4,464	MERCER	1,303	WILLIAMSON	4,377
HAMILTON	896	MONROE	2,633	WINNEBAGO	25,635
HANCOCK	1,814	MONTGOMERY	3,744	WOODFORD	6,181

Illinois State Board of Elections

General Primary of March 20, 2018

Total Ballots Cast	2,103,634	
Total Ballots DEMOCRATIC	1,348,157	64.09%

County	Ballots	County	Ballots	County	Ballots
ADAMS	1,980	HARDIN	289	MORGAN	1,237
ALEXANDER	1,506	HENDERSON	712	MOULTRIE	757
BOND	1,055	HENRY	2,674	OGLE	2,551
BOONE	2,776	IROQUOIS	821	PEORIA	12,827
BROWN	170	JACKSON	5,441	PERRY	1,508
BUREAU	2,591	JASPER	683	PIATT	1,352
CALHOUN	573	JEFFERSON	2,387	PIKE	668
CARROLL	951	JERSEY	1,048	POPE	230
CASS	859	JoDAVIESS	1,404	PULASKI	429
CHAMPAIGN	18,201	JOHNSON	592	PUTNAM	746
CHRISTIAN	2,015	KANE	34,442	RANDOLPH	1,942
CLARK	606	KANKAKEE	5,528	RICHLAND	955
CLAY	530	KENDALL	8,186	ROCK ISLAND	11,136
CLINTON	1,126	KNOX	3,066	SALINE	1,482
COLES	2,320	LAKE	59,917	SANGAMON	13,959
COOK	795,421	LaSALLE	8,978	SCHUYLER	393
CRAWFORD	890	LAWRENCE	520	SCOTT	181
CUMBERLAND	508	LEE	1,969	SHELBY	1,388
DeKALB	7,814	LIVINGSTON	1,259	ST. CLAIR	22,957
DeWITT	845	LOGAN	1,003	STARK	199
DOUGLAS	633	MACON	8,715	STEPHENSON	2,322
DuPAGE	83,546	MACOUPIN	3,831	TAZEWELL	8,289
EDGAR	604	MADISON	21,846	UNION	1,441
EDWARDS	143	MARION	1,579	VERMILION	3,785
EFFINGHAM	1,280	MARSHALL	549	WABASH	405
FAYETTE	819	MASON	985	WARREN	802
FORD	436	MASSAC	554	WASHINGTON	540
FRANKLIN	3,113	McDONOUGH	1,370	WAYNE	373
FULTON	3,235	McHENRY	22,264	WHITE	969
GALLATIN	1,049	McLEAN	13,221	WHITESIDE	3,337
GREENE	721	MENARD	577	WILL	55,525
GRUNDY	3,354	MERCER	1,049	WILLIAMSON	5,177
HAMILTON	735	MONROE	1,378	WINNEBAGO	22,507
HANCOCK	744	MONTGOMERY	1,766	WOODFORD	2,036

Illinois State Board of Elections

General Primary of March 20, 2018

Total Ballots Cast

2,103,634

Total Ballots GREEN

344

0.02%

County	Ballots	County	Ballots	County	Ballots
ADAMS	0	HARDIN	0	MORGAN	0
ALEXANDER	1	HENDERSON	0	MOULTRIE	0
BOND	0	HENRY	0	OGLE	0
BOONE	0	IROQUOIS	0	PEORIA	0
BROWN	0	JACKSON	25	PERRY	2
BUREAU	0	JASPER	0	PIATT	0
CALHOUN	0	JEFFERSON	5	PIKE	0
CARROLL	0	JERSEY	0	POPE	0
CASS	0	JoDAVIESS	0	PULASKI	0
CHAMPAIGN	0	JOHNSON	0	PUTNAM	0
CHRISTIAN	0	KANE	0	RANDOLPH	4
CLARK	0	KANKAKEE	0	RICHLAND	0
CLAY	0	KENDALL	0	ROCK ISLAND	0
CLINTON	0	KNOX	0	SALINE	0
COLES	0	LAKE	0	SANGAMON	0
COOK	206	LaSALLE	0	SCHUYLER	0
CRAWFORD	0	LAWRENCE	0	SCOTT	0
CUMBERLAND	0	LEE	0	SHELBY	0
DeKALB	0	LIVINGSTON	0	ST. CLAIR	65
DeWITT	0	LOGAN	0	STARK	0
DOUGLAS	0	MACON	0	STEPHENSON	0
DuPAGE	0	MACOUPIN	0	TAZEWELL	0
EDGAR	0	MADISON	14	UNION	1
EDWARDS	0	MARION	0	VERMILION	0
EFFINGHAM	0	MARSHALL	0	WABASH	0
FAYETTE	0	MASON	0	WARREN	0
FORD	0	MASSAC	0	WASHINGTON	0
FRANKLIN	2	McDONOUGH	0	WAYNE	0
FULTON	0	McHENRY	0	WHITE	0
GALLATIN	0	McLEAN	0	WHITESIDE	0
GREENE	0	MENARD	0	WILL	0
GRUNDY	0	MERCER	0	WILLIAMSON	18
HAMILTON	0	MONROE	1	WINNEBAGO	0
HANCOCK	0	MONTGOMERY	0	WOODFORD	0

Illinois State Board of Elections

General Primary of March 20, 2018

Total Ballots Cast	2,103,634	
Total Ballots LIBERTARIAN	145	0.01%

County	Ballots	County	Ballots	County	Ballots
McLEAN	145				

Illinois State Board of Elections

General Primary of March 20, 2018

Total Ballots Cast	2,103,634	
Total Ballots CONSTITUTION	2	0.00%

County	Ballots	County	Ballots	County	Ballots
MASSAC	2				



Illinois State Board of Elections

General Primary of March 20, 2018

Total Ballots Cast

2,103,634

Total Ballots PROPOSITION ONLY

15,145

0.72%

County	Ballots	County	Ballots	County	Ballots
ADAMS	0	HARDIN	0	MORGAN	0
ALEXANDER	0	HENDERSON	0	MOULTRIE	0
BOND	0	HENRY	499	OGLE	0
BOONE	88	IROQUOIS	0	PEORIA	144
BROWN	0	JACKSON	0	PERRY	0
BUREAU	617	JASPER	0	PIATT	159
CALHOUN	0	JEFFERSON	0	PIKE	0
CARROLL	202	JERSEY	0	POPE	0
CASS	0	JoDAVIESS	19	PULASKI	0
CHAMPAIGN	6	JOHNSON	0	PUTNAM	0
CHRISTIAN	0	KANE	0	RANDOLPH	0
CLARK	0	KANKAKEE	0	RICHLAND	348
CLAY	5	KENDALL	39	ROCK ISLAND	0
CLINTON	0	KNOX	0	SALINE	0
COLES	3	LAKE	404	SANGAMON	40
COOK	5,720	LaSALLE	34	SCHUYLER	0
CRAWFORD	167	LAWRENCE	0	SCOTT	0
CUMBERLAND	0	LEE	196	SHELBY	43
DeKALB	86	LIVINGSTON	44	ST. CLAIR	0
DeWITT	1	LOGAN	80	STARK	4
DOUGLAS	1	MACON	0	STEPHENSON	1
DuPAGE	924	MACOUPIN	48	TAZEWELL	499
EDGAR	0	MADISON	1,438	UNION	0
EDWARDS	0	MARION	0	VERMILION	306
EFFINGHAM	0	MARSHALL	0	WABASH	0
FAYETTE	0	MASON	0	WARREN	0
FORD	0	MASSAC	0	WASHINGTON	0
FRANKLIN	0	McDONOUGH	0	WAYNE	0
FULTON	31	McHENRY	266	WHITE	0
GALLATIN	0	McLEAN	112	WHITESIDE	1
GREENE	54	MENARD	13	WILL	790
GRUNDY	252	MERCER	0	WILLIAMSON	0
HAMILTON	0	MONROE	0	WINNEBAGO	1,375
HANCOCK	4	MONTGOMERY	11	WOODFORD	71

**GOVERNOR AND LIEUTENANT GOVERNOR**

(Won)	BRUCE RAUNER	[EVELYN SANGUINETTI]	REP	372,124	51.53%
	JEANNE IVES	[RICH MORTHAND]	REP	350,038	48.47%
(Won)	JB PRITZKER	[JULIANA STRATTON]	DEM	597,756	45.13%
	DANIEL BISS	[LITESA E. WALLACE]	DEM	353,625	26.70%
	CHRIS KENNEDY	[RA JOY]	DEM	322,730	24.37%
	TIO HARDIMAN	[PATRICIA AVERY]	DEM	21,075	1.59%
	BOB DAIBER	[JONATHAN W. TODD]	DEM	15,009	1.13%
	ROBERT MARSHALL	[DENNIS COLE]	DEM	14,353	1.08%

COUNTY	REP RAUNER	REP IVES	DEM PRITZKER	DEM BISS	DEM KENNEDY
ADAMS	2,663	1,973	1,114	310	428
ALEXANDER	108	74	863	79	178
BOND	930	782	606	83	165
BOONE	2,355	2,208	1,494	757	392
BROWN	213	261	86	22	44
BUREAU	2,178	1,897	1,386	348	637
CALHOUN	162	157	387	39	87
CARROLL	1,240	892	496	140	238
CASS	466	449	394	131	216
CHAMPAIGN	7,704	5,307	5,738	8,023	3,486
CHRISTIAN	1,068	1,179	1,181	359	365
CLARK	1,826	2,031	266	85	132
CLAY	919	1,371	225	83	170
CLINTON	2,665	1,479	616	115	200
COLES	3,314	3,215	1,077	498	609
COOK	73,040	61,999	341,878	214,281	195,374
CRAWFORD	1,583	1,414	377	159	231
CUMBERLAND	871	1,547	252	70	132
DeKALB	3,494	3,058	3,105	2,767	1,718
DeWITT	1,158	724	405	206	182
DOUGLAS	1,770	1,250	253	141	199
DuPAGE	34,610	37,594	29,857	26,390	25,038
EDGAR	802	634	272	114	163
EDWARDS	759	764	55	34	37
EFFINGHAM	1,977	2,650	580	304	303

**GOVERNOR AND LIEUTENANT GOVERNOR**

COUNTY	REP RAUNER	REP IVES	DEM PRITZKER	DEM BISS	DEM KENNEDY
FAYETTE	1,079	1,235	435	63	204
FORD	1,103	747	143	123	145
FRANKLIN	1,053	1,151	1,862	288	667
FULTON	1,048	997	1,631	557	867
GALLATIN	129	137	438	95	224
GREENE	478	636	410	44	151
GRUNDY	2,193	2,135	1,594	735	916
HAMILTON	403	442	356	88	158
HANCOCK	797	986	338	135	203
HARDIN	205	353	109	18	123
HENDERSON	334	225	359	36	157
HENRY	2,414	1,974	1,480	329	721
IROQUOIS	2,243	1,537	319	164	285
JACKSON	1,571	1,549	2,952	1,339	722
JASPER	631	933	291	135	120
JEFFERSON	1,654	1,545	1,390	259	438
JERSEY	825	1,153	646	119	166
JoDAVIESS	1,081	1,162	605	301	424
JOHNSON	805	932	401	74	84
KANE	14,356	16,100	13,485	10,373	10,549
KANKAKEE	3,249	3,118	2,818	1,147	1,368
KENDALL	3,507	4,033	3,470	2,405	2,029
KNOX	1,634	1,765	1,880	506	536
LAKE	20,763	17,417	23,715	17,788	16,833
LaSALLE	3,271	3,806	4,368	1,926	2,276
LAWRENCE	557	431	279	78	97
LEE	1,944	1,846	1,112	366	347
LIVINGSTON	2,793	2,424	593	325	287
LOGAN	2,604	1,728	474	240	206
MACON	4,442	3,437	4,410	1,849	1,479
MACOUPIN	1,299	1,518	2,273	475	625
MADISON	10,613	9,594	12,720	2,466	2,103
MARION	1,522	1,438	912	177	326
MARSHALL	1,164	1,005	280	109	136

**GOVERNOR AND LIEUTENANT GOVERNOR**

COUNTY	REP RAUNER	REP IVES	DEM PRITZKER	DEM BISS	DEM KENNEDY
MASON	597	400	537	133	225
MASSAC	1,334	1,046	352	49	91
McDONOUGH	2,409	2,009	594	355	309
McHENRY	12,504	13,015	8,510	7,504	5,673
McLEAN	7,896	6,894	4,932	5,952	1,880
MENARD	1,267	1,073	341	102	109
MERCER	588	694	583	85	313
MONROE	1,492	1,111	849	218	218
MONTGOMERY	1,677	1,816	1,081	174	349
MORGAN	2,545	2,208	630	311	216
MOULTRIE	1,115	958	335	134	198
OGLE	2,978	2,764	1,337	704	413
PEORIA	5,405	4,668	6,556	2,886	2,771
PERRY	658	704	802	90	492
PIATT	2,238	1,428	544	338	389
PIKE	658	1,142	324	74	149
POPE	276	286	111	27	76
PULASKI	410	349	284	17	84
PUTNAM	244	182	361	108	213
RANDOLPH	852	848	1,249	123	413
RICHLAND	1,481	1,313	415	216	171
ROCK ISLAND	2,806	3,286	5,650	1,380	3,452
SALINE	1,145	1,637	955	125	254
SANGAMON	8,821	7,763	7,921	3,296	2,282
SCHUYLER	419	502	198	58	76
SCOTT	612	522	82	34	46
SHELBY	1,013	1,555	596	306	353
ST. CLAIR	7,064	5,283	16,945	1,556	2,361
STARK	666	560	106	31	44
STEPHENSON	2,995	2,941	1,187	689	333
TAZEWELL	8,006	7,372	4,348	1,812	1,728
UNION	809	856	930	185	198
VERMILION	3,247	2,509	1,742	715	996
WABASH	803	804	170	57	117

**GOVERNOR AND LIEUTENANT GOVERNOR**

COUNTY	REP RAUNER	REP IVES	DEM PRITZKER	DEM BISS	DEM KENNEDY
WARREN	804	649	480	121	158
WASHINGTON	1,502	758	292	60	144
WAYNE	1,231	2,142	172	62	83
WHITE	790	740	411	95	214
WHITESIDE	2,856	2,517	2,022	420	673
WILL	18,369	20,858	26,292	13,576	13,686
WILLIAMSON	1,907	2,371	3,037	711	793
WINNEBAGO	12,781	12,299	11,094	7,564	2,755
WOODFORD	3,215	2,808	888	502	536
COUNTY	DEM HARDIMAN	DEM DAIBER	DEM MARSHALL		
ADAMS	17	24	40		
ALEXANDER	42	36	45		
BOND	13	122	25		
BOONE	28	33	46		
BROWN	2	3	6		
BUREAU	28	40	54		
CALHOUN	1	13	12		
CARROLL	13	15	18		
CASS	9	23	30		
CHAMPAIGN	567	88	118		
CHRISTIAN	21	27	31		
CLARK	13	19	57		
CLAY	4	10	11		
CLINTON	10	131	28		
COLES	22	39	46		
COOK	15,143	5,406	7,989		
CRAWFORD	23	16	39		
CUMBERLAND	6	11	22		
DeKALB	75	66	52		
DeWITT	12	11	14		
DOUGLAS	7	15	8		
DuPAGE	686	487	496		
EDGAR	7	13	16		
EDWARDS	3	3	5		

**GOVERNOR AND LIEUTENANT GOVERNOR**

COUNTY	DEM HARDIMAN	DEM DAIBER	DEM MARSHALL
EFFINGHAM	12	26	26
FAYETTE	8	41	28
FORD	1	7	10
FRANKLIN	23	42	80
FULTON	17	53	61
GALLATIN	11	35	55
GREENE	8	22	27
GRUNDY	22	26	25
HAMILTON	12	20	20
HANCOCK	17	7	24
HARDIN	2	2	7
HENDERSON	9	19	33
HENRY	26	30	33
IROQUOIS	9	15	20
JACKSON	64	44	95
JASPER	11	22	31
JEFFERSON	43	43	84
JERSEY	10	38	27
JoDAVIESS	10	16	22
JOHNSON	4	3	10
KANE	341	247	299
KANKAKEE	47	57	42
KENDALL	92	74	62
KNOX	24	40	39
LAKE	522	316	346
LaSALLE	44	124	100
LAWRENCE	10	15	18
LEE	21	41	37
LIVINGSTON	10	18	15
LOGAN	9	21	25
MACON	149	132	195
MACOUPIN	24	234	78
MADISON	250	3,575	263
MARION	15	69	44

**GOVERNOR AND LIEUTENANT GOVERNOR**

COUNTY	DEM HARDIMAN	DEM DAIBER	DEM MARSHALL
MARSHALL	5	5	11
MASON	7	15	18
MASSAC	9	11	16
McDONOUGH	24	17	27
McHENRY	172	126	158
McLEAN	132	112	116
MENARD	2	11	6
MERCER	8	10	26
MONROE	16	45	15
MONTGOMERY	19	40	33
MORGAN	13	26	26
MOULTRIE	9	18	25
OGLE	23	31	22
PEORIA	192	99	110
PERRY	11	20	45
PIATT	16	12	20
PIKE	13	14	43
POPE	2	3	2
PULASKI	0	5	12
PUTNAM	3	6	10
RANDOLPH	14	53	35
RICHLAND	14	21	34
ROCK ISLAND	132	151	182
SALINE	10	23	35
SANGAMON	99	136	103
SCHUYLER	8	17	17
SCOTT	1	4	11
SHELBY	16	26	42
ST. CLAIR	212	882	290
STARK	2	1	6
STEPHENSON	20	23	35
TAZEWELL	57	82	117
UNION	8	21	39
VERMILION	96	56	84

**GOVERNOR AND LIEUTENANT GOVERNOR**

COUNTY	DEM HARDIMAN	DEM DAIBER	DEM MARSHALL
WABASH	5	8	14
WARREN	7	12	9
WASHINGTON	4	13	12
WAYNE	4	7	24
WHITE	19	27	70
WHITESIDE	41	48	67
WILL	678	372	434
WILLIAMSON	61	64	125
WINNEBAGO	242	189	315
WOODFORD	20	22	23



**ATTORNEY GENERAL**

(Won)	ERIKA HAROLD	REP	389,197	59.16%
	GARY GRASSO	REP	268,688	40.84%
(Won)	KWAME RAOUL	DEM	390,472	30.17%
	PAT QUINN	DEM	352,425	27.23%
	SHARON FAIRLEY	DEM	164,304	12.70%
	NANCY ROTERING	DEM	123,446	9.54%
	SCOTT DRURY	DEM	102,193	7.90%
	JESSE RUIZ	DEM	70,158	5.42%
	RENATO MARIOTTI	DEM	51,902	4.01%
	AARON GOLDSTEIN	DEM	39,196	3.03%

COUNTY	REP HAROLD	REP GRASSO	DEM RAOUL	DEM QUINN	DEM FAIRLEY
ADAMS	2,364	1,880	182	1,045	172
ALEXANDER	82	82	346	506	55
BOND	792	634	62	571	51
BOONE	2,166	1,895	206	1,409	247
BROWN	255	184	18	83	14
BUREAU	1,853	1,642	286	1,320	159
CALHOUN	160	110	33	303	26
CARROLL	1,026	835	64	513	65
CASS	467	327	91	341	52
CHAMPAIGN	10,501	2,449	4,978	4,000	2,032
CHRISTIAN	1,245	834	423	611	98
CLARK	1,906	1,344	29	289	61
CLAY	1,071	856	28	311	23
CLINTON	2,147	1,403	77	485	82
COLES	3,677	2,161	420	675	154
COOK	76,672	48,108	272,671	177,270	106,226
CRAWFORD	1,590	1,078	62	461	61
CUMBERLAND	1,209	915	67	178	29
DeKALB	3,599	2,465	2,054	2,001	944
DeWITT	1,261	529	256	227	39
DOUGLAS	2,124	733	137	171	52
DuPAGE	36,580	30,276	19,648	19,572	14,311
EDGAR	833	478	84	228	47
EDWARDS	697	511	7	75	14
EFFINGHAM	2,141	1,910	205	407	54

**ATTORNEY GENERAL**

COUNTY	REP HAROLD	REP GRASSO	DEM RAOUL	DEM QUINN	DEM FAIRLEY
FAYETTE	1,113	924	65	403	61
FORD	1,247	493	75	127	34
FRANKLIN	943	991	224	1,657	138
FULTON	1,000	870	508	1,049	183
GALLATIN	108	115	45	432	64
GREENE	595	370	38	370	44
GRUNDY	2,270	1,685	928	954	221
HAMILTON	354	355	69	338	40
HANCOCK	972	614	34	377	100
HARDIN	217	228	13	157	10
HENDERSON	283	194	17	416	25
HENRY	2,275	1,601	163	1,495	295
IROQUOIS	2,222	1,282	146	248	42
JACKSON	1,492	1,231	723	2,484	383
JASPER	676	583	26	341	46
JEFFERSON	1,429	1,293	142	1,274	124
JERSEY	1,024	703	65	567	64
JoDAVIESS	1,123	871	85	810	120
JOHNSON	758	743	40	311	31
KANE	17,275	11,259	8,691	8,604	4,960
KANKAKEE	3,255	2,635	2,206	1,279	327
KENDALL	4,156	2,873	2,367	2,113	750
KNOX	1,749	1,352	285	1,625	198
LAKE	21,897	13,589	12,472	10,978	8,146
LaSALLE	3,492	3,019	2,341	2,697	559
LAWRENCE	491	411	35	260	51
LEE	1,805	1,515	201	995	156
LIVINGSTON	2,816	1,881	237	404	83
LOGAN	2,356	1,405	183	316	66
MACON	4,870	2,540	2,253	2,450	461
MACOUPIN	1,518	1,030	380	1,889	246
MADISON	9,945	7,881	4,263	9,713	1,247
MARION	1,483	1,223	139	704	111
MARSHALL	1,139	749	89	183	46

**ATTORNEY GENERAL**

COUNTY	REP HAROLD	REP GRASSO	DEM RAOUL	DEM QUINN	DEM FAIRLEY
MASON	493	390	134	354	51
MASSAC	995	956	30	338	31
McDONOUGH	2,594	1,274	153	519	178
McHENRY	13,416	9,800	5,634	5,132	2,761
McLEAN	8,842	4,920	2,924	3,829	1,160
MENARD	1,310	726	117	213	50
MERCER	627	557	56	606	99
MONROE	1,256	1,082	128	748	79
MONTGOMERY	2,146	991	176	877	103
MORGAN	2,771	1,523	205	398	95
MOULTRIE	1,191	664	127	217	34
OGLE	2,754	2,345	235	1,297	251
PEORIA	5,486	3,638	3,205	3,909	1,118
PERRY	520	674	253	759	58
PIATT	2,787	759	259	362	92
PIKE	823	687	31	338	40
POPE	253	226	35	111	20
PULASKI	350	292	63	217	19
PUTNAM	192	187	120	277	36
RANDOLPH	740	759	166	1,098	58
RICHLAND	1,375	949	64	491	58
ROCK ISLAND	3,220	2,396	872	5,434	1,321
SALINE	1,187	1,010	105	844	55
SANGAMON	10,955	4,688	4,139	3,872	1,480
SCHUYLER	500	336	36	192	18
SCOTT	559	362	10	89	8
SHELBY	1,228	1,047	199	403	71
ST. CLAIR	6,036	4,962	6,203	10,250	1,066
STARK	622	424	35	77	8
STEPHENSON	3,065	2,173	151	1,341	189
TAZEWELL	7,892	5,693	1,320	2,748	605
UNION	694	715	118	653	68
VERMILION	3,709	1,826	709	1,144	209
WABASH	738	675	41	193	29

**ATTORNEY GENERAL**

COUNTY	REP HAROLD	REP GRASSO	DEM RAOUL	DEM QUINN	DEM FAIRLEY
WARREN	765	561	64	456	47
WASHINGTON	971	808	29	270	25
WAYNE	1,510	1,171	22	172	38
WHITE	738	576	37	438	86
WHITESIDE	2,631	2,110	232	1,861	214
WILL	20,318	16,611	17,518	14,169	5,310
WILLIAMSON	2,055	1,724	416	2,629	264
WINNEBAGO	11,013	11,216	1,802	11,354	2,131
WOODFORD	3,104	2,058	317	674	171
COUNTY	DEM ROTHERING	DEM DRURY	DEM RUIZ	DEM MARIOTTI	DEM GOLDSTEIN
ADAMS	128	103	77	99	70
ALEXANDER	44	106	48	37	44
BOND	86	59	29	54	32
BOONE	238	171	143	150	89
BROWN	13	16	7	7	5
BUREAU	211	195	97	120	58
CALHOUN	39	41	8	19	20
CARROLL	83	52	27	49	34
CASS	44	139	32	26	30
CHAMPAIGN	1,318	2,220	688	935	803
CHRISTIAN	130	428	47	109	68
CLARK	51	57	10	28	23
CLAY	19	37	14	32	15
CLINTON	110	98	36	64	83
COLES	179	347	79	283	83
COOK	61,731	48,974	49,440	26,250	23,488
CRAWFORD	79	57	27	38	32
CUMBERLAND	40	103	20	22	24
DeKALB	965	701	312	311	293
DeWITT	55	151	25	43	24
DOUGLAS	40	131	25	30	20
DuPAGE	10,875	7,390	3,270	4,182	1,793
EDGAR	31	100	16	31	25
EDWARDS	13	6	2	10	4

**ATTORNEY GENERAL**

COUNTY	DEM ROTHERING	DEM DRURY	DEM RUIZ	DEM MARIOTTI	DEM GOLDSTEIN
EFFINGHAM	108	243	26	80	98
FAYETTE	53	80	7	38	44
FORD	24	83	36	21	11
FRANKLIN	197	204	95	178	99
FULTON	208	766	73	164	101
GALLATIN	50	83	23	25	42
GREENE	42	59	16	35	20
GRUNDY	362	392	144	141	75
HAMILTON	37	61	21	33	23
HANCOCK	64	37	28	30	23
HARDIN	16	14	4	10	17
HENDERSON	37	43	22	16	22
HENRY	213	127	80	108	70
IROQUOIS	76	134	53	46	49
JACKSON	342	205	170	447	155
JASPER	37	52	15	19	40
JEFFERSON	143	224	80	128	71
JERSEY	81	87	26	46	31
JoDAVIESS	116	52	34	73	36
JOHNSON	30	40	33	23	32
KANE	4,761	2,936	2,078	1,546	1,098
KANKAKEE	520	530	214	198	94
KENDALL	995	701	498	371	212
KNOX	265	174	103	159	119
LAKE	14,066	6,980	1,978	2,226	1,770
LaSALLE	997	961	415	392	206
LAWRENCE	29	31	24	24	23
LEE	164	105	71	77	95
LIVINGSTON	107	243	43	67	26
LOGAN	60	200	35	56	29
MACON	567	1,436	184	378	275
MACOUPIN	247	338	86	220	137
MADISON	1,507	1,384	532	919	614
MARION	136	164	41	98	75

**ATTORNEY GENERAL**

COUNTY	DEM ROTHERING	DEM DRURY	DEM RUIZ	DEM MARIOTTI	DEM GOLDSTEIN
MARSHALL	31	120	9	32	15
MASON	75	213	24	30	22
MASSAC	35	38	14	19	10
McDONOUGH	148	50	64	86	61
McHENRY	3,414	2,188	811	1,093	584
McLEAN	1,185	1,615	474	1,029	414
MENARD	29	87	17	20	13
MERCER	76	57	34	41	24
MONROE	140	71	29	75	40
MONTGOMERY	106	179	40	110	56
MORGAN	89	234	35	77	47
MOULTRIE	47	185	18	40	25
OGLE	202	137	114	125	109
PEORIA	785	1,779	371	667	404
PERRY	74	109	29	64	38
PIATT	101	280	37	68	51
PIKE	44	52	27	29	34
POPE	15	9	4	8	4
PULASKI	17	20	12	17	14
PUTNAM	45	109	17	36	19
RANDOLPH	110	171	34	96	48
RICHLAND	67	44	23	40	22
ROCK ISLAND	1,169	516	564	477	229
SALINE	77	71	38	60	44
SANGAMON	900	1,563	310	737	431
SCHUYLER	29	38	20	19	13
SCOTT	14	21	4	12	9
SHELBY	68	370	21	81	68
ST. CLAIR	1,018	997	513	719	512
STARK	15	31	9	11	3
STEPHENSON	184	94	63	102	80
TAZEWELL	626	1,743	202	400	236
UNION	92	98	46	140	51
VERMILION	289	772	156	162	135

**ATTORNEY GENERAL**

COUNTY	DEM ROTHERING	DEM DRURY	DEM RUIZ	DEM MARIOTTI	DEM GOLDSTEIN
WABASH	33	17	9	29	12
WARREN	86	36	16	38	17
WASHINGTON	50	50	14	30	19
WAYNE	29	20	11	24	14
WHITE	66	80	19	17	38
WHITESIDE	305	160	168	141	108
WILL	6,094	4,989	2,870	2,174	1,094
WILLIAMSON	278	284	150	351	189
WINNEBAGO	1,872	1,238	903	941	806
WOODFORD	138	407	48	114	42

# SECRETARY OF STATE

(Won)	JASON HELLAND	REP	609,190	100.00%
(Won)	JESSE WHITE	DEM	1,209,978	100.00%

COUNTY	REP HELLAND	DEM WHITE
ADAMS	4,038	1,839
ALEXANDER	147	1,159
BOND	1,404	942
BOONE	3,916	2,572
BROWN	424	165
BUREAU	3,234	2,289
CALHOUN	240	494
CARROLL	1,790	858
CASS	738	784
CHAMPAIGN	10,959	15,767
CHRISTIAN	1,901	1,857
CLARK	2,993	522
CLAY	1,793	492
CLINTON	3,385	1,021
COLES	5,395	2,125
COOK	113,662	708,950
CRAWFORD	2,581	814
CUMBERLAND	2,044	471
DeKALB	5,656	7,133
DeWITT	1,630	792
DOUGLAS	2,560	577
DuPAGE	61,114	76,721
EDGAR	1,203	542
EDWARDS	1,160	127
EFFINGHAM	3,787	1,172
FAYETTE	1,965	745
FORD	1,563	395
FRANKLIN	1,797	2,749
FULTON	1,758	3,007
GALLATIN	201	781
GREENE	881	592



**SECRETARY OF STATE**

COUNTY	REP HELLAND	DEM WHITE
GRUNDY	3,830	2,932
HAMILTON	615	617
HANCOCK	1,471	695
HARDIN	412	254
HENDERSON	464	611
HENRY	3,694	2,437
IROQUOIS	3,302	777
JACKSON	2,498	4,707
JASPER	1,198	595
JEFFERSON	2,565	2,130
JERSEY	1,547	951
JoDAVIESS	1,890	1,303
JOHNSON	1,427	548
KANE	27,317	33,217
KANKAKEE	5,470	5,129
KENDALL	6,624	7,640
KNOX	2,960	2,815
LAKE	33,115	53,968
LaSALLE	5,964	7,989
LAWRENCE	870	484
LEE	3,196	1,706
LIVINGSTON	4,555	1,153
LOGAN	3,502	912
MACON	6,760	7,727
MACOUPIN	2,368	3,457
MADISON	16,420	17,917
MARION	2,562	1,424
MARSHALL	1,731	507
MASON	786	890
MASSAC	1,886	500
McDONOUGH	3,696	1,246
McHENRY	21,213	19,426
McLEAN	12,968	11,942
MENARD	1,851	530

**SECRETARY OF STATE**

COUNTY	REP HELLAND	DEM WHITE
MERCER	1,086	983
MONROE	2,246	1,228
MONTGOMERY	2,859	1,515
MORGAN	4,054	1,073
MOULTRIE	1,697	609
OGLE	4,835	2,364
PEORIA	8,699	11,979
PERRY	1,104	1,335
PIATT	3,164	1,211
PIKE	1,412	616
POPE	447	217
PULASKI	613	402
PUTNAM	353	646
RANDOLPH	1,350	1,745
RICHLAND	2,236	855
ROCK ISLAND	5,242	10,148
SALINE	2,094	1,309
SANGAMON	14,061	12,888
SCHUYLER	779	371
SCOTT	848	164
SHELBY	2,093	1,269
ST. CLAIR	9,864	20,581
STARK	977	189
STEPHENSON	4,949	2,157
TAZEWELL	12,718	7,611
UNION	1,299	1,289
VERMILION	5,105	3,480
WABASH	1,347	370
WARREN	1,289	744
WASHINGTON	1,724	487
WAYNE	2,516	309
WHITE	1,218	839
WHITESIDE	4,608	3,124
WILL	34,342	51,620

SECRETARY OF STATE

COUNTY	REP HELLAND	DEM WHITE
WILLIAMSON	3,463	4,502
WINNEBAGO	20,904	20,298
WOODFORD	4,949	1,861

# COMPTROLLER

(Won)	DARLENE SENER	REP	607,187	100.00%
(Won)	SUSANA A. MENDOZA	DEM	1,147,095	100.00%

COUNTY	REP SENGER	DEM MENDOZA
ADAMS	3,985	1,620
ALEXANDER	144	916
BOND	1,397	873
BOONE	3,927	2,445
BROWN	423	153
BUREAU	3,191	2,103
CALHOUN	226	417
CARROLL	1,797	817
CASS	731	724
CHAMPAIGN	10,894	15,097
CHRISTIAN	1,894	1,779
CLARK	2,983	446
CLAY	1,776	435
CLINTON	3,387	978
COLES	5,329	2,005
COOK	112,847	668,401
CRAWFORD	2,550	754
CUMBERLAND	2,014	436
DeKALB	5,633	6,842
DeWITT	1,630	760
DOUGLAS	2,524	551
DuPAGE	62,073	73,403
EDGAR	1,201	506
EDWARDS	1,143	113
EFFINGHAM	3,732	1,114
FAYETTE	1,941	698
FORD	1,551	381
FRANKLIN	1,788	2,559
FULTON	1,759	2,847
GALLATIN	196	631
GREENE	875	533

**COMPTROLLER**

COUNTY	REP SENGER	DEM MENDOZA
GRUNDY	3,694	2,746
HAMILTON	597	504
HANCOCK	1,462	637
HARDIN	404	215
HENDERSON	465	518
HENRY	3,673	2,357
IROQUOIS	3,292	744
JACKSON	2,462	4,431
JASPER	1,178	514
JEFFERSON	2,535	1,922
JERSEY	1,520	859
JoDAVIESS	1,877	1,218
JOHNSON	1,414	510
KANE	27,406	31,828
KANKAKEE	5,422	4,778
KENDALL	6,583	7,273
KNOX	2,937	2,656
LAKE	33,213	53,183
LaSALLE	5,882	7,594
LAWRENCE	855	442
LEE	3,140	1,632
LIVINGSTON	4,513	1,077
LOGAN	3,468	875
MACON	6,685	6,936
MACOUPIN	2,360	3,256
MADISON	16,209	19,256
MARION	2,545	1,349
MARSHALL	1,727	463
MASON	796	792
MASSAC	1,855	455
McDONOUGH	3,692	1,190
McHENRY	21,213	18,416
McLEAN	12,905	11,619
MENARD	1,838	506

**COMPTROLLER**

COUNTY	REP SENGER	DEM MENDOZA
MERCER	1,091	914
MONROE	2,239	1,215
MONTGOMERY	2,833	1,567
MORGAN	4,024	1,005
MOULTRIE	1,669	614
OGLE	4,807	2,282
PEORIA	8,684	11,489
PERRY	1,095	1,254
PIATT	3,153	1,167
PIKE	1,407	545
POPE	445	185
PULASKI	609	355
PUTNAM	347	581
RANDOLPH	1,338	1,614
RICHLAND	2,218	777
ROCK ISLAND	5,241	9,690
SALINE	2,052	1,189
SANGAMON	14,074	12,660
SCHUYLER	765	340
SCOTT	842	151
SHELBY	2,066	1,181
ST. CLAIR	9,816	18,377
STARK	966	182
STEPHENSON	4,925	2,017
TAZEWELL	12,574	6,878
UNION	1,281	1,221
VERMILION	5,090	3,265
WABASH	1,332	341
WARREN	1,281	707
WASHINGTON	1,704	443
WAYNE	2,486	292
WHITE	1,213	739
WHITESIDE	4,606	3,007
WILL	34,434	49,357

**COMPTROLLER**

COUNTY	REP SENGER	DEM MENDOZA
WILLIAMSON	3,424	4,157
WINNEBAGO	20,783	19,517
WOODFORD	4,915	1,732

# TREASURER

(Won)	JIM DODGE	REP	602,626	100.00%
(Won)	MICHAEL W. FRERICHs	DEM	1,087,950	100.00%

COUNTY	REP DODGE	DEM FRERICHs
ADAMS	3,987	1,585
ALEXANDER	146	872
BOND	1,389	841
BOONE	3,903	2,385
BROWN	424	148
BUREAU	3,145	2,024
CALHOUN	234	408
CARROLL	1,782	815
CASS	738	706
CHAMPAIGN	10,823	15,431
CHRISTIAN	1,885	1,762
CLARK	2,950	428
CLAY	1,768	436
CLINTON	3,341	966
COLES	5,292	1,937
COOK	112,425	626,969
CRAWFORD	2,544	741
CUMBERLAND	2,009	429
DeKALB	5,609	6,618
DeWITT	1,622	757
DOUGLAS	2,501	540
DuPAGE	61,354	71,668
EDGAR	1,202	503
EDWARDS	1,143	116
EFFINGHAM	3,738	1,086
FAYETTE	1,937	682
FORD	1,547	386
FRANKLIN	1,780	2,486
FULTON	1,750	2,785
GALLATIN	196	611
GREENE	866	520



**TREASURER**

COUNTY	REP DODGE	DEM FRERICHS
GRUNDY	3,661	2,700
HAMILTON	597	496
HANCOCK	1,467	623
HARDIN	405	205
HENDERSON	468	494
HENRY	3,670	2,290
IROQUOIS	3,289	744
JACKSON	2,465	4,256
JASPER	1,184	505
JEFFERSON	2,537	1,878
JERSEY	1,516	855
JoDAVIESS	1,876	1,187
JOHNSON	1,410	489
KANE	26,480	30,892
KANKAKEE	5,339	4,615
KENDALL	6,534	7,078
KNOX	2,941	2,665
LAKE	32,994	49,407
LaSALLE	5,858	7,484
LAWRENCE	858	447
LEE	3,100	1,381
LIVINGSTON	4,454	1,055
LOGAN	3,479	841
MACON	6,641	6,649
MACOUPIN	2,359	3,227
MADISON	16,150	15,827
MARION	2,535	1,331
MARSHALL	1,707	457
MASON	774	770
MASSAC	1,862	442
McDONOUGH	3,656	1,132
McHENRY	20,729	17,183
McLEAN	12,862	11,359
MENARD	1,834	485

**TREASURER**

COUNTY	REP DODGE	DEM FRERICHS
MERCER	1,076	910
MONROE	2,210	1,189
MONTGOMERY	2,814	1,512
MORGAN	3,999	1,049
MOULTRIE	1,655	608
OGLE	4,792	2,217
PEORIA	8,701	11,373
PERRY	1,091	1,218
PIATT	3,148	1,162
PIKE	1,397	535
POPE	443	184
PULASKI	600	335
PUTNAM	341	556
RANDOLPH	1,324	1,589
RICHLAND	2,205	744
ROCK ISLAND	5,194	9,513
SALINE	2,037	1,130
SANGAMON	13,995	12,311
SCHUYLER	766	330
SCOTT	844	144
SHELBY	2,067	1,186
ST. CLAIR	9,659	17,988
STARK	970	180
STEPHENSON	4,921	1,984
TAZEWELL	12,456	6,644
UNION	1,267	1,175
VERMILION	5,081	3,397
WABASH	1,340	338
WARREN	1,279	702
WASHINGTON	1,691	437
WAYNE	2,473	280
WHITE	1,207	711
WHITESIDE	4,584	2,949
WILL	34,223	47,982

**TREASURER**

COUNTY	REP DODGE	DEM FRERICHS
WILLIAMSON	3,403	4,045
WINNEBAGO	20,775	18,555
WOODFORD	4,877	1,698

**REPRESENTATIVE IN CONGRESS  
FIRST CONGRESSIONAL DISTRICT**

(Won)	JIMMY LEE TILLMAN, II	REP	15,389	100.00%
(Won)	BOBBY L. RUSH	DEM	104,114	100.00%

COUNTY	REP TILLMAN, II	DEM RUSH
COOK	8,668	97,945
WILL	6,721	6,169

**REPRESENTATIVE IN CONGRESS  
SECOND CONGRESSIONAL DISTRICT**

(Won)	DAVID MERKLE	REP	4,963	36.59%
	PATRICK HARMON	REP	4,810	35.46%
	JOHN F MORROW	REP	3,790	27.94%
(Won)	ROBIN KELLY	DEM	80,659	82.05%
	MARCUS LEWIS	DEM	17,640	17.95%

COUNTY	REP MERKLE	REP HARMON	REP MORROW	DEM KELLY	DEM LEWIS
COOK	1,461	2,179	1,635	72,635	15,621
KANKAKEE	2,694	1,589	1,318	4,172	1,062
WILL	808	1,042	837	3,852	957

**REPRESENTATIVE IN CONGRESS  
THIRD CONGRESSIONAL DISTRICT**

(Won)	ARTHUR J. JONES	REP	20,681	100.00%
(Won)	DANIEL WILLIAM LIPINSKI	DEM	48,675	51.13%
	MARIE NEWMAN	DEM	46,530	48.87%

COUNTY	REP JONES	DEM LIPINSKI	DEM NEWMAN
COOK	16,476	45,611	42,166
DuPAGE	66	53	82
WILL	4,139	3,011	4,282

**REPRESENTATIVE IN CONGRESS  
FOURTH CONGRESSIONAL DISTRICT**

(Won)	MARK WAYNE LORCH	REP	5,805	100.00%
(Won)	JESUS "CHUY" GARCIA	DEM	49,631	66.22%
	SOL A. FLORES	DEM	16,398	21.88%
	RICHARD GONZALEZ	DEM	8,921	11.90%

COUNTY	REP LORCH	DEM GARCIA	DEM FLORES	DEM GONZALEZ
COOK	5,805	49,631	16,398	8,921

**REPRESENTATIVE IN CONGRESS  
FIFTH CONGRESSIONAL DISTRICT**

(Won)	TOM HANSON	REP	18,837	100.00%
(Won)	MIKE QUIGLEY	DEM	66,254	62.46%
	SAMEENA MUSTAFA	DEM	25,591	24.13%
	BENJAMIN THOMAS WOLF	DEM	10,032	9.46%
	STEVEN J. SCHWARTZBERG	DEM	4,196	3.96%

COUNTY	REP HANSON	DEM QUIGLEY	DEM MUSTAFA	DEM WOLF	DEM SCHWARTZBERG
COOK	13,767	62,101	24,360	9,548	3,965
DuPAGE	5,070	4,153	1,231	484	231

**REPRESENTATIVE IN CONGRESS  
SIXTH CONGRESSIONAL DISTRICT**

(Won)	PETER J. ROSKAM	REP	56,544	100.00%
(Won)	SEAN CASTEN	DEM	19,774	29.51%
	KELLY MAZESKI	DEM	17,984	26.84%
	CAROLE CHENEY	DEM	11,663	17.40%
	AMANDA HOWLAND	DEM	8,483	12.66%
	BECKY ANDERSON WILKINS	DEM	4,001	5.97%
	JENNIFER ZORDANI	DEM	2,743	4.09%
	RYAN HUFFMAN	DEM	2,365	3.53%

COUNTY	REP ROSKAM	DEM CASTEN	DEM MAZESKI	DEM CHENEY	DEM HOWLAND
COOK	6,751	2,312	2,753	1,997	1,160
DuPAGE	31,700	12,764	8,526	6,686	3,957
KANE	7,142	1,615	2,333	1,282	1,163
LAKE	5,248	1,167	1,849	932	1,151
McHENRY	5,703	1,916	2,523	766	1,052
COUNTY	DEM WILKINS	DEM ZORDANI	DEM HUFFMAN		
COOK	268	404	421		
DuPAGE	2,941	1,548	1,038		
KANE	453	331	413		
LAKE	135	189	188		
McHENRY	204	271	305		

**REPRESENTATIVE IN CONGRESS  
SEVENTH CONGRESSIONAL DISTRICT**

(Won)	CRAIG CAMERON	REP	3,706	56.33%
	JEFFREY A. LEEF	REP	2,873	43.67%
(Won)	DANNY K. DAVIS	DEM	81,570	73.86%
	ANTHONY V. CLARK	DEM	28,867	26.14%

COUNTY	REP CAMERON	REP LEEف	DEM DAVIS	DEM CLARK
COOK	3,706	2,873	81,570	28,867

**REPRESENTATIVE IN CONGRESS  
EIGHTH CONGRESSIONAL DISTRICT**

(Won)	JITENDRA "JD" DIGANVKER	REP	25,448	100.00%
(Won)	RAJA KRISHNAMOORTHY	DEM	44,042	100.00%

COUNTY	REP DIGANVKER	DEM KRISHNAMOORTHY
COOK	12,212	25,019
DuPAGE	11,204	15,232
KANE	2,032	3,791

**REPRESENTATIVE IN CONGRESS  
NINTH CONGRESSIONAL DISTRICT**

(Won)	JOHN D. ELLESON	REP	10,476	40.37%
	SARGIS SANGARI	REP	7,954	30.65%
	D. VINCENT THOMAS JR.	REP	4,886	18.83%
	MAXWELL RICE	REP	2,634	10.15%
(Won)	JANICE D. SCHAKOWSKY	DEM	108,417	100.00%

COUNTY	REP ELLESON	REP SANGARI	REP THOMAS JR.	REP RICE	DEM SCHAKOWSKY
COOK	10,476	7,954	4,886	2,634	108,417

**REPRESENTATIVE IN CONGRESS  
TENTH CONGRESSIONAL DISTRICT**

(Won)	DOUGLAS R. BENNETT	REP	11,026	36.23%
	JEREMY WYNES	REP	10,556	34.69%
	SAPAN SHAH	REP	8,841	29.05%
	ALOYS RUTAGWIBIRA	REP	10	0.03% W-I
(Won)	BRAD SCHNEIDER	DEM	58,195	100.00%

COUNTY	REP BENNETT	REP WYNES	REP SHAH	REP RUTAGWIBIRA	DEM SCHNEIDER
COOK	2,253	2,756	2,138	6	15,977
LAKE	8,773	7,800	6,703	4	42,218

**REPRESENTATIVE IN CONGRESS  
ELEVENTH CONGRESSIONAL DISTRICT**

(Won)	NICK STELLA	REP	23,992	79.33%
	CONSTANT G. "CONNOR"	REP	6,253	20.67%
	VLAKANCIC			
(Won)	BILL FOSTER	DEM	49,762	100.00%

COUNTY	REP STELLA	REP VLAKANCIC	DEM FOSTER
COOK	287	81	428
DuPAGE	10,264	2,347	17,231
KANE	2,724	721	6,968
KENDALL	1,119	298	2,434
WILL	9,598	2,806	22,701



**REPRESENTATIVE IN CONGRESS  
TWELFTH CONGRESSIONAL DISTRICT**

(Won)	MIKE BOST	REP	31,658	83.50%
	PRESTON NELSON	REP	6,258	16.50%
(Won)	BRENDAN KELLY	DEM	40,555	80.98%
	DAVID BEQUETTE	DEM	9,526	19.02%
(Won)	RANDY AUXIER	GRN	131	100.00%

COUNTY	REP BOST	REP NELSON	DEM KELLY	DEM BEQUETTE	GRN AUXIER
ALEXANDER	139	41	848	187	1
FRANKLIN	1,899	293	1,990	609	2
JACKSON	2,860	292	3,345	1,292	25
JEFFERSON	2,560	569	1,576	439	5
MADISON	3,673	1,239	6,380	1,697	12
MONROE	2,145	409	828	474	1
PERRY	1,253	103	1,086	231	2
PULASKI	604	123	300	51	0
RANDOLPH	1,483	205	1,444	305	4
ST. CLAIR	9,791	2,282	18,520	3,003	62
UNION	1,531	178	995	251	1
WILLIAMSON	3,720	524	3,243	987	16

**REPRESENTATIVE IN CONGRESS  
THIRTEENTH CONGRESSIONAL DISTRICT**

(Won)	RODNEY DAVIS	REP	44,512	100.00%
(Won)	BETSY DIRKSEN	DEM	24,515	45.65%
	LONDRIGAN			
	ERIK JONES	DEM	12,024	22.39%
	DAVID M. GILL	DEM	7,757	14.45%
	JON EBEL	DEM	7,167	13.35%
	ANGEL SIDES	DEM	2,237	4.17%

COUNTY	REP DAVIS	DEM LONDRIGAN	DEM JONES	DEM GILL	DEM EBEL
BOND	421	131	71	37	15
CALHOUN	279	220	162	58	23
CHAMPAIGN	6,167	5,274	2,629	2,211	4,500
CHRISTIAN	2,088	894	422	383	128
DeWITT	1,705	376	88	291	51
GREENE	968	319	119	104	46
JERSEY	1,711	506	227	128	57
MACON	7,138	4,036	1,496	1,147	775
MACOUPIN	2,514	1,782	917	387	243
MADISON	7,750	3,428	2,649	766	592
McLEAN	2,263	1,494	1,355	1,074	195
MONTGOMERY	3,138	725	503	180	86
PIATT	3,266	590	202	339	122
SANGAMON	5,104	4,740	1,184	652	334
COUNTY	DEM SIDES				
BOND	18				
CALHOUN	18				
CHAMPAIGN	347				
CHRISTIAN	85				
DeWITT	17				
GREENE	36				
JERSEY	42				
MACON	458				
MACOUPIN	165				
MADISON	462				
McLEAN	223				

**REPRESENTATIVE IN CONGRESS  
THIRTEENTH CONGRESSIONAL DISTRICT**

COUNTY	DEM SIDES
MONTGOMERY	106
PIATT	27
SANGAMON	233

**REPRESENTATIVE IN CONGRESS  
FOURTEENTH CONGRESSIONAL DISTRICT**

(Won)	RANDALL M. "RANDY" HULTGRÉN	REP	51,672	100.00%
(Won)	LAUREN UNDERWOOD	DEM	29,391	57.35%
	MATTHEW BROLLEY	DEM	6,845	13.36%
	JIM WALZ	DEM	5,100	9.95%
	VICTOR SWANSON	DEM	3,597	7.02%
	JOHN J. HOSTA	DEM	2,578	5.03%
	GEORGE WEBER	DEM	2,570	5.01%
	DANIEL ROLDAN-JOHNSON	DEM	1,170	2.28%

COUNTY	REP HULTGREN	DEM UNDERWOOD	DEM BROLLEY	DEM WALZ	DEM SWANSON
DeKALB	2,571	1,523	299	280	215
DuPAGE	1,086	924	188	92	77
KANE	14,617	8,741	1,892	1,481	1,044
KENDALL	5,346	2,454	1,368	361	381
LAKE	6,076	3,835	740	1,005	522
McHENRY	16,025	7,419	1,502	1,372	946
WILL	5,951	4,495	856	509	412
COUNTY	DEM HOSTA	DEM WEBER	DEM ROLDAN-JOHNSON		
DeKALB	142	127	65		
DuPAGE	67	58	42		
KANE	606	460	257		
KENDALL	218	256	130		
LAKE	283	371	166		
McHENRY	867	913	333		
WILL	395	385	177		

**REPRESENTATIVE IN CONGRESS  
FIFTEENTH CONGRESSIONAL DISTRICT**

(Won)	JOHN M. SHIMKUS	REP	73,825	100.00%
(Won)	KEVIN GAITHER	DEM	17,300	62.07%
	CARL SPOERER	DEM	10,573	37.93%

COUNTY	REP SHIMKUS	DEM GAITHER	DEM SPOERER
BOND	1,083	359	258
CHAMPAIGN	4,923	1,222	961
CLARK	3,065	337	161
CLAY	1,927	252	181
CLINTON	3,674	558	436
COLES	5,443	1,180	897
CRAWFORD	2,596	547	227
CUMBERLAND	2,053	279	168
DOUGLAS	2,633	359	203
EDGAR	1,247	339	175
EDWARDS	1,315	77	41
EFFINGHAM	3,919	651	423
FAYETTE	2,018	389	301
FORD	678	85	52
GALLATIN	226	383	221
HAMILTON	731	329	158
HARDIN	494	103	119
JASPER	1,324	381	144
JOHNSON	1,563	249	229
LAWRENCE	896	310	155
MADISON	5,319	1,984	1,218
MARION	2,669	865	528
MASSAC	2,088	251	205
MOULTRIE	1,776	510	161
POPE	512	86	104
RICHLAND	2,443	508	236
SALINE	2,412	613	463
SHELBY	2,212	823	343
VERMILION	5,188	2,044	1,190
WABASH	1,409	236	117

**REPRESENTATIVE IN CONGRESS  
FIFTEENTH CONGRESSIONAL DISTRICT**

COUNTY	REP SHIMKUS	DEM GAITHER	DEM SPOERER
WASHINGTON	1,981	265	181
WAYNE	2,662	213	94
WHITE	1,346	513	223

**REPRESENTATIVE IN CONGRESS  
SIXTEENTH CONGRESSIONAL DISTRICT**

(Won)	ADAM KINZINGER	REP	44,878	67.87%
	JAMES T. "JIM" MARTER	REP	21,242	32.13%
(Won)	SARA DADY	DEM	17,173	40.32%
	NEILL MOHAMMAD	DEM	11,599	27.23%
	AMY "MURRI" BRIEL	DEM	8,291	19.47%
	BETH VERCOLIO-OSMUND	DEM	5,526	12.98%

COUNTY	REP KINZINGER	REP MARTER	DEM DADY	DEM MOHAMMAD	DEM BRIEL
BOONE	2,967	1,586	1,310	647	353
BUREAU	2,967	1,102	739	560	568
DeKALB	2,334	1,248	1,181	2,309	587
FORD	788	247	64	86	40
GRUNDY	3,019	1,278	879	677	820
IROQUOIS	2,817	948	238	234	172
LaSALLE	4,145	2,879	1,960	2,185	2,231
LEE	2,678	1,072	677	490	385
LIVINGSTON	3,921	1,291	442	311	216
OGLE	3,859	1,877	1,082	611	424
PUTNAM	324	99	198	126	160
STARK	179	49	19	6	14
WILL	1,474	703	529	372	446
WINNEBAGO	13,406	6,863	7,855	2,985	1,875
COUNTY	DEM VERCOLIO-OSMUND				
BOONE	264				
BUREAU	339				
DeKALB	436				
FORD	31				
GRUNDY	492				
IROQUOIS	101				
LaSALLE	1,585				
LEE	186				
LIVINGSTON	144				
OGLE	251				
PUTNAM	91				
STARK	5				

**REPRESENTATIVE IN CONGRESS  
SIXTEENTH CONGRESSIONAL DISTRICT**

COUNTY	DEM VERCOLIO-OSMUND
WILL	289
WINNEBAGO	1,312

**REPRESENTATIVE IN CONGRESS  
SEVENTEENTH CONGRESSIONAL DISTRICT**

(Won)	WILLIAM W. "BILL" FAWELL	REP	38,411	100.00%
(Won)	CHERI BUSTOS	DEM	42,964	100.00%

COUNTY	REP FAWELL	DEM BUSTOS
CARROLL	1,795	879
FULTON	1,752	2,970
HENDERSON	468	588
HENRY	3,662	2,501
JoDAVIESS	1,841	1,307
KNOX	2,884	2,902
MERCER	1,078	989
PEORIA	2,129	5,613
ROCK ISLAND	5,203	10,205
STEPHENSON	4,881	2,156
TAZEWELL	3,247	2,684
WARREN	1,275	753
WHITESIDE	4,560	3,111
WINNEBAGO	3,636	6,306



**REPRESENTATIVE IN CONGRESS  
EIGHTEENTH CONGRESSIONAL DISTRICT**

(Won)	DARIN LaHOOD	REP	61,722	78.87%
	DONALD RAY RIENTS	REP	16,535	21.13%
(Won)	JUNIUS RODRIGUEZ	DEM	14,990	41.71%
	BRIAN J. DETERS	DEM	14,189	39.48%
	DARREL MILLER	DEM	6,757	18.80%

COUNTY	REP LaHOOD	REP RIENTS	DEM RODRIGUEZ	DEM DETERS	DEM MILLER
ADAMS	3,635	912	307	1,438	168
BROWN	390	93	31	80	34
CASS	735	166	152	369	186
HANCOCK	1,337	378	267	270	148
LOGAN	3,271	976	335	328	207
MARSHALL	1,638	546	193	175	119
MASON	828	161	171	495	193
McDONOUGH	3,236	1,048	574	426	209
McLEAN	8,723	3,250	3,603	2,363	1,700
MENARD	1,805	419	174	220	96
MORGAN	3,836	856	385	478	241
PEORIA	6,261	1,341	3,083	2,021	983
PIKE	1,345	384	162	256	160
SANGAMON	8,799	1,848	2,281	2,415	1,011
SCHUYLER	680	222	85	166	88
SCOTT	821	249	44	72	40
STARK	805	170	50	45	28
TAZEWELL	9,024	2,171	2,094	2,031	847
WOODFORD	4,553	1,345	999	541	299

**STATE CENTRAL COMMITTEEWOMAN  
FIRST CONGRESSIONAL DISTRICT**

(Won) MICHELLE A. HARRIS DEM 93,107 100.00%

COUNTY	DEM HARRIS
COOK	86,508
WILL	6,599

**STATE CENTRAL COMMITTEEMAN  
FIRST CONGRESSIONAL DISTRICT**

(Won) BOBBY L. RUSH DEM 99,571 100.00%

COUNTY	DEM RUSH
COOK	93,579
WILL	5,992

**STATE CENTRAL COMMITTEEWOMAN  
SECOND CONGRESSIONAL DISTRICT**

(Won) ROBIN KELLY DEM 72,194 73.49%  
CARRIE M. AUSTIN DEM 26,042 26.51%

COUNTY	DEM KELLY	DEM AUSTIN
COOK	64,930	23,360
KANKAKEE	3,714	1,456
WILL	3,550	1,226

**STATE CENTRAL COMMITTEEMAN  
SECOND CONGRESSIONAL DISTRICT**

(Won)	AL RILEY	DEM	51,632	58.36%
	WILLIAM CALLOWAY	DEM	36,840	41.64%

COUNTY	DEM RILEY	DEM CALLOWAY
COOK	46,750	32,764
KANKAKEE	2,462	2,086
WILL	2,420	1,990

**STATE CENTRAL COMMITTEEWOMAN  
THIRD CONGRESSIONAL DISTRICT**

(Won)	SILVANA TABARES	DEM	41,914	52.18%
	REBECCA DAVIES	DEM	38,406	47.82%

COUNTY	DEM TABARES	DEM DAVIES
COOK	39,688	34,194
DuPAGE	52	64
WILL	2,174	4,148

**STATE CENTRAL COMMITTEEMAN  
THIRD CONGRESSIONAL DISTRICT**

(Won)	MICHAEL J. MADIGAN	DEM	56,407	98.98%
	MATEUSZ TOMKOWIAK	DEM	579	1.02% W-I

COUNTY	DEM MADIGAN	DEM TOMKOWIAK
COOK	52,165	505
DuPAGE	88	0
WILL	4,154	74

**STATE CENTRAL COMMITTEEWOMAN  
FOURTH CONGRESSIONAL DISTRICT**

(Won) IRIS Y. MARTINEZ DEM 60,670 100.00%

COUNTY	DEM MARTINEZ
COOK	60,670

**STATE CENTRAL COMMITTEEMAN  
FOURTH CONGRESSIONAL DISTRICT**

(Won) JESUS "CHUY" GARCIA DEM 63,706 100.00%

COUNTY	DEM GARCIA
COOK	63,706

**STATE CENTRAL COMMITTEEWOMAN  
FIFTH CONGRESSIONAL DISTRICT**

(Won) CYNTHIA M. SANTOS DEM 54,451 60.69%  
MELISSA LINDBERG DEM 35,276 39.31%

COUNTY	DEM SANTOS	DEM LINDBERG
COOK	51,446	33,068
DuPAGE	3,005	2,208

**STATE CENTRAL COMMITTEEMAN  
FIFTH CONGRESSIONAL DISTRICT**

(Won) JOHN J. CULLERTON DEM 57,883 63.46%  
ROSS OUTTEN DEM 33,325 36.54%

COUNTY	DEM CULLERTON	DEM OUTTEN
COOK	54,518	31,358
DuPAGE	3,365	1,967

**STATE CENTRAL COMMITTEEWOMAN  
SIXTH CONGRESSIONAL DISTRICT**

(Won) NANCY SHEPHERDSON ..... DEM 57,800 100.00%

COUNTY	DEM SHEPHERDSON
COOK	8,129
DuPAGE	32,013
KANE	6,894
LAKE	5,029
McHENRY	5,735

**STATE CENTRAL COMMITTEEMAN  
SIXTH CONGRESSIONAL DISTRICT**

(Won) PATRICK WATSON ..... DEM 23,722 41.99%  
 JESSE MEDINA JR. .... DEM 22,347 39.55%  
 GREG HOSE ..... DEM 10,430 18.46%

COUNTY	DEM WATSON	DEM MEDINA JR.	DEM HOSE
COOK	3,860	2,939	872
DuPAGE	12,303	11,809	7,473
KANE	2,649	3,041	839
LAKE	2,201	1,857	587
McHENRY	2,709	2,701	659

**STATE CENTRAL COMMITTEEWOMAN  
SEVENTH CONGRESSIONAL DISTRICT**

(Won) KAREN YARBROUGH ..... DEM 92,006 100.00%

COUNTY	DEM YARBROUGH
COOK	92,006

**STATE CENTRAL COMMITTEEMAN  
SEVENTH CONGRESSIONAL DISTRICT**

(Won)	DANNY K. DAVIS	DEM	75,886	70.66%
	ANTHONY V. CLARK	DEM	31,515	29.34%

COUNTY	DEM DAVIS	DEM CLARK
COOK	75,886	31,515

**STATE CENTRAL COMMITTEEWOMAN  
EIGHTH CONGRESSIONAL DISTRICT**

(Won)	CRISTINA CASTRO	DEM	41,240	100.00%
-------	-----------------	-----	--------	---------

COUNTY	DEM CASTRO
COOK	23,218
DuPAGE	14,227
KANE	3,795

**STATE CENTRAL COMMITTEEMAN  
EIGHTH CONGRESSIONAL DISTRICT**

(Won)	MICHAEL C. CUDZIK	DEM	40,030	100.00%
-------	-------------------	-----	--------	---------

COUNTY	DEM CUDZIK
COOK	22,546
DuPAGE	13,881
KANE	3,603

**STATE CENTRAL COMMITTEEWOMAN  
NINTH CONGRESSIONAL DISTRICT**

(Won) CAROL RONEN DEM 98,114 100.00%

COUNTY	DEM RONEN
COOK	98,114

**STATE CENTRAL COMMITTEEMAN  
NINTH CONGRESSIONAL DISTRICT**

(Won) MICHAEL CABONARGI DEM 94,423 100.00%

COUNTY	DEM CABONARGI
COOK	94,423

**STATE CENTRAL COMMITTEEWOMAN  
TENTH CONGRESSIONAL DISTRICT**

(Won) LAUREN BETH GASH DEM 55,004 100.00%

COUNTY	DEM GASH
COOK	14,906
LAKE	40,098

**STATE CENTRAL COMMITTEEMAN  
TENTH CONGRESSIONAL DISTRICT**

(Won) DANIEL M. PIERCE DEM 53,101 100.00%

COUNTY	DEM PIERCE
COOK	14,443
LAKE	38,658

**STATE CENTRAL COMMITTEEWOMAN  
ELEVENTH CONGRESSIONAL DISTRICT**

(Won)	JULIA KENNEDY BECKMAN	DEM	27,550	58.29%
	MAGGIE WUNDERLY	DEM	19,715	41.71%

COUNTY	DEM BECKMAN	DEM WUNDERLY
COOK	251	151
DuPAGE	9,004	6,895
KANE	4,062	2,460
KENDALL	1,370	947
WILL	12,863	9,262

**STATE CENTRAL COMMITTEEMAN  
ELEVENTH CONGRESSIONAL DISTRICT**

(Won)	KEVIN "DUFFY" BLACKBURN	DEM	25,507	53.36%
	JUAN R. THOMAS	DEM	22,294	46.64%

COUNTY	DEM BLACKBURN	DEM THOMAS
COOK	224	171
DuPAGE	7,780	7,976
KANE	2,855	3,975
KENDALL	1,089	1,232
WILL	13,559	8,940



**STATE CENTRAL COMMITTEEWOMAN  
TWELFTH CONGRESSIONAL DISTRICT**

(Won) KATHY WEST DEM 44,079 100.00%

COUNTY	DEM WEST
ALEXANDER	870
FRANKLIN	2,468
JACKSON	4,206
JEFFERSON	1,861
MADISON	7,308
MONROE	1,184
PERRY	1,304
PULASKI	331
RANDOLPH	1,554
ST. CLAIR	17,904
UNION	1,130
WILLIAMSON	3,959

**STATE CENTRAL COMMITTEEMAN  
TWELFTH CONGRESSIONAL DISTRICT**

(Won) JERRY F. COSTELLO DEM 47,171 100.00%

COUNTY	DEM COSTELLO
ALEXANDER	992
FRANKLIN	2,602
JACKSON	4,362
JEFFERSON	1,943
MADISON	7,964
MONROE	1,233
PERRY	1,358
PULASKI	356
RANDOLPH	1,766
ST. CLAIR	19,159
UNION	1,225
WILLIAMSON	4,211

**STATE CENTRAL COMMITTEEWOMAN  
THIRTEENTH CONGRESSIONAL DISTRICT**

(Won)	JAYNE MAZZOTTI	DEM	26,400	56.87%
	PAMELLA GRONEMEYER	DEM	20,025	43.13%

COUNTY	DEM MAZZOTTI	DEM GRONEMEYER
BOND	123	111
CALHOUN	252	172
CHAMPAIGN	5,525	6,086
CHRISTIAN	1,415	474
DeWITT	482	270
GREENE	303	225
JERSEY	471	413
MACON	4,375	2,592
MACOUPIN	1,920	1,278
MADISON	4,013	3,224
McLEAN	2,086	1,828
MONTGOMERY	975	516
PIATT	611	481
SANGAMON	3,849	2,355

**STATE CENTRAL COMMITTEEMAN  
THIRTEENTH CONGRESSIONAL DISTRICT**

(Won) TERRY REDMAN DEM 43,616 100.00%

COUNTY	DEM REDMAN
BOND	226
CALHOUN	394
CHAMPAIGN	10,826
CHRISTIAN	1,720
DeWITT	759
GREENE	512
JERSEY	831
MACON	6,398
MACOUPIN	3,049
MADISON	6,898
McLEAN	3,852
MONTGOMERY	1,419
PIATT	1,091
SANGAMON	5,641

**STATE CENTRAL COMMITTEEWOMAN  
FOURTEENTH CONGRESSIONAL DISTRICT**

(Won) KRISTINA ZAHORIK DEM 23,932 52.35%  
ALISON SQUIRES DEM 21,781 47.65%

COUNTY	DEM ZAHORIK	DEM SQUIRES
DeKALB	1,240	1,152
DuPAGE	711	588
KANE	6,684	5,896
KENDALL	2,374	2,293
LAKE	3,238	3,070
McHENRY	6,381	5,549
WILL	3,304	3,233

**STATE CENTRAL COMMITTEEMAN  
FOURTEENTH CONGRESSIONAL DISTRICT**

(Won)	PETER JANKO	DEM	23,776	52.43%
	MARK GUETHLE	DEM	21,571	47.57%

COUNTY	DEM JANKO	DEM GUETHLE
DeKALB	1,267	1,095
DuPAGE	677	587
KANE	5,904	6,528
KENDALL	2,581	2,024
LAKE	3,213	2,958
McHENRY	6,799	5,246
WILL	3,335	3,133

**STATE CENTRAL COMMITTEEWOMAN  
FIFTEENTH CONGRESSIONAL DISTRICT**

(Won)	VIVIAN ROBINSON	DEM	8,097	30.11%
	DIANA K. DOUGLAS	DEM	7,828	29.11%
	TONYA LOKER	DEM	4,861	18.08%
	RENA ELKINS BEVER	DEM	3,379	12.57%
	GERMAINE LIGHT	DEM	2,723	10.13%

COUNTY	DEM ROBINSON	DEM DOUGLAS	DEM LOKER	DEM BEVER	DEM LIGHT
BOND	217	184	89	65	34
CHAMPAIGN	545	595	254	224	363
CLARK	130	162	94	65	36
CLAY	104	107	133	56	19
CLINTON	268	257	190	157	80
COLES	571	537	294	239	302
CRAWFORD	250	227	137	115	35
CUMBERLAND	140	119	86	42	51
DOUGLAS	130	194	81	80	50
EDGAR	149	146	105	50	40
EDWARDS	22	27	27	37	7
EFFINGHAM	286	300	251	125	71
FAYETTE	246	189	137	61	36
FORD	36	43	23	14	21
GALLATIN	162	225	96	44	48
HAMILTON	109	158	170	31	27
HARDIN	110	60	20	19	4
JASPER	133	143	131	74	24
JOHNSON	175	148	66	48	35
LAWRENCE	126	141	63	85	33
MADISON	997	898	557	349	248
MARION	419	337	278	200	111
MASSAC	82	283	59	31	20
MOULTRIE	186	194	72	73	58
POPE	81	52	18	13	14
RICHLAND	228	161	185	115	45
SALINE	494	314	123	101	53
SHELBY	316	372	197	135	79

**STATE CENTRAL COMMITTEEWOMAN  
FIFTEENTH CONGRESSIONAL DISTRICT**

COUNTY	DEM ROBINSON	DEM DOUGLAS	DEM LOKER	DEM BEVER	DEM LIGHT
VERMILION	994	849	446	284	655
WABASH	34	43	14	269	16
WASHINGTON	113	120	91	58	46
WAYNE	54	34	198	25	17
WHITE	190	209	176	95	45

**STATE CENTRAL COMMITTEEMAN  
FIFTEENTH CONGRESSIONAL DISTRICT**

(Won) BRANDON PHELPS DEM 26,877 100.00%

COUNTY	DEM PHELPS
BOND	600
CHAMPAIGN	1,915
CLARK	457
CLAY	423
CLINTON	938
COLES	1,915
CRAWFORD	755
CUMBERLAND	427
DOUGLAS	514
EDGAR	484
EDWARDS	112
EFFINGHAM	1,015
FAYETTE	672
FORD	135
GALLATIN	686
HAMILTON	522
HARDIN	251
JASPER	521
JOHNSON	512
LAWRENCE	420
MADISON	3,037
MARION	1,344
MASSAC	480
MOULTRIE	572
POPE	186
RICHLAND	757
SALINE	1,215
SHELBY	1,120
VERMILION	3,076
WABASH	326
WASHINGTON	443
WAYNE	292



**STATE CENTRAL COMMITTEEMAN  
FIFTEENTH CONGRESSIONAL DISTRICT**

COUNTY	DEM PHELPS
WHITE	755

**STATE CENTRAL COMMITTEEWOMAN  
SIXTEENTH CONGRESSIONAL DISTRICT**

(Won)	CHRISTINE BENSON	DEM	16,025	39.67%
	ELIZABETH LINDQUIST	DEM	12,438	30.79%
	ANGELIQUE "ANGIE" BODINE	DEM	11,937	29.55%

COUNTY	DEM BENSON	DEM LINDQUIST	DEM BODINE
BOONE	562	659	1,268
BUREAU	1,084	570	518
DeKALB	1,420	1,487	1,024
FORD	67	91	58
GRUNDY	1,610	685	543
IROQUOIS	206	304	208
LaSALLE	4,947	1,536	1,429
LEE	523	600	524
LIVINGSTON	419	321	323
OGLE	695	792	766
PUTNAM	342	124	100
STARK	13	18	14
WILL	745	447	414
WINNEBAGO	3,392	4,804	4,748

**STATE CENTRAL COMMITTEEMAN  
SIXTEENTH CONGRESSIONAL DISTRICT**

(Won)	TOM P. WALSH	DEM	19,834	49.57%
	JOHN M. NELSON	DEM	15,198	37.99%
	ARTHUR BARDSLEY	DEM	4,978	12.44%

COUNTY	DEM WALSH	DEM NELSON	DEM BARDSLEY
BOONE	903	1,145	332
BUREAU	1,251	641	241
DeKALB	1,758	1,318	734
FORD	105	67	43
GRUNDY	1,594	871	280
IROQUOIS	326	237	148
LaSALLE	5,753	1,566	647
LEE	647	772	216
LIVINGSTON	576	380	112
OGLE	937	979	314
PUTNAM	372	127	58
STARK	22	19	3
WILL	1,033	397	186
WINNEBAGO	4,557	6,679	1,664

**STATE CENTRAL COMMITTEEWOMAN  
SEVENTEENTH CONGRESSIONAL DISTRICT**

(Won)	KATE JENNINGS	DEM	27,744	70.78%
	JODY COSS	DEM	11,454	29.22%

COUNTY	DEM JENNINGS	DEM COSS
CARROLL	583	245
FULTON	1,875	908
HENDERSON	376	133
HENRY	1,638	629
JoDAVIESS	745	435
KNOX	1,677	644
MERCER	658	232
PEORIA	3,595	1,506
ROCK ISLAND	6,958	2,461
STEPHENSON	1,252	748
TAZEWELL	1,708	704
WARREN	500	180
WHITESIDE	2,121	830
WINNEBAGO	4,058	1,799

**STATE CENTRAL COMMITTEEMAN  
SEVENTEENTH CONGRESSIONAL DISTRICT**

(Won)	DON JOHNSTON	DEM	22,567	56.82%
	EDWARD KLEIN	DEM	17,150	43.18%

COUNTY	DEM JOHNSTON	DEM KLEIN
CARROLL	439	374
FULTON	1,546	1,211
HENDERSON	337	175
HENRY	1,499	822
JoDAVIESS	579	592
KNOX	1,307	1,027
MERCER	605	314
PEORIA	2,515	2,602
ROCK ISLAND	6,359	3,634
STEPHENSON	1,009	957
TAZEWELL	1,306	1,127
WARREN	364	308
WHITESIDE	1,646	1,271
WINNEBAGO	3,056	2,736

**STATE CENTRAL COMMITTEEWOMAN  
EIGHTEENTH CONGRESSIONAL DISTRICT**

(Won) SHIRLEY A. McCOMBS DEM 33,734 100.00%

COUNTY	DEM McCOMBS
ADAMS	1,717
BROWN	149
CASS	685
HANCOCK	613
LOGAN	792
MARSHALL	447
MASON	796
McDONOUGH	1,147
McLEAN	7,373
MENARD	497
MORGAN	1,075
PEORIA	5,814
PIKE	537
SANGAMON	5,349
SCHUYLER	323
SCOTT	144
STARK	125
TAZEWELL	4,510
WOODFORD	1,641

**STATE CENTRAL COMMITTEEMAN  
EIGHTEENTH CONGRESSIONAL DISTRICT**

(Won) WILLIAM "BILL" HOULIHAN DEM 33,493 100.00%

COUNTY	DEM HOULIHAN
ADAMS	1,684
BROWN	145
CASS	666
HANCOCK	595
LOGAN	798
MARSHALL	455
MASON	784
McDONOUGH	1,130
McLEAN	7,267
MENARD	471
MORGAN	1,057
PEORIA	5,868
PIKE	529
SANGAMON	5,355
SCHUYLER	306
SCOTT	143
STARK	124
TAZEWELL	4,454
WOODFORD	1,662

**STATE SENATOR  
SECOND LEGISLATIVE DISTRICT**

(Won) OMAR AQUINO DEM 19,579 100.00%

COUNTY	DEM AQUINO
COOK	19,579

**STATE SENATOR  
THIRD LEGISLATIVE DISTRICT**

(Won) MATTIE HUNTER DEM 25,401 100.00%

COUNTY	DEM HUNTER
COOK	25,401

**STATE SENATOR  
FIFTH LEGISLATIVE DISTRICT**

(Won) PATRICIA VAN PELT DEM 23,842 100.00%

COUNTY	DEM VAN PELT
COOK	23,842

**STATE SENATOR  
SIXTH LEGISLATIVE DISTRICT**

(Won) JOHN J. CULLERTON DEM 33,193 100.00%

COUNTY	DEM CULLERTON
COOK	33,193

**STATE SENATOR  
EIGHTH LEGISLATIVE DISTRICT**

(Won)	RAM VILLIVALAM	DEM	14,689	51.31%
	IRA I. SILVERSTEIN	DEM	8,586	29.99%
	CAROLINE	DEM	3,864	13.50%
	McATEER-FOURNIER			
	DAVID A. ZULKEY	DEM	1,491	5.21%

COUNTY	DEM VILLIVALAM	DEM SILVERSTEIN	DEM McATEER-FOURNIE	DEM ZULKEY
COOK	14,689	8,586	3,864	1,491

**STATE SENATOR  
NINTH LEGISLATIVE DISTRICT**

(Won)	JOAN MCCARTHY	REP	8,643	100.00%
	LASONDE			
(Won)	LAURA FINE	DEM	38,378	100.00%

COUNTY	REP LASONDE	DEM FINE
COOK	8,643	38,378

**STATE SENATOR  
ELEVENTH LEGISLATIVE DISTRICT**

(Won)	MARTIN A. SANDOVAL	DEM	20,451	100.00%
-------	--------------------	-----	--------	---------

COUNTY	DEM SANDOVAL
COOK	20,451



**STATE SENATOR  
TWELFTH LEGISLATIVE DISTRICT**

(Won) STEVEN LANDEK DEM 16,374 100.00%

COUNTY	DEM LANDEK
COOK	16,374

**STATE SENATOR  
FOURTEENTH LEGISLATIVE DISTRICT**

(Won) EMIL JONES, III DEM 32,119 100.00%

COUNTY	DEM JONES, III
COOK	32,119

**STATE SENATOR  
FIFTEENTH LEGISLATIVE DISTRICT**

(Won) NAPOLEON B. HARRIS, III DEM 27,322 100.00%

COUNTY	DEM HARRIS, III
COOK	25,441
WILL	1,881

**STATE SENATOR  
SEVENTEENTH LEGISLATIVE DISTRICT**

(Won) DONNE E. TROTTER DEM 31,861 100.00%

COUNTY	DEM TROTTER
COOK	30,262
KANKAKEE	686
WILL	913

**STATE SENATOR  
EIGHTEENTH LEGISLATIVE DISTRICT**

(Won) BILL CUNNINGHAM DEM 31,038 100.00%

COUNTY	DEM CUNNINGHAM
COOK	31,038

**STATE SENATOR  
TWENTIETH LEGISLATIVE DISTRICT**

(Won) IRIS Y. MARTINEZ DEM 19,414 73.36%  
BART GOLDBERG DEM 7,050 26.64%

COUNTY	DEM MARTINEZ	DEM GOLDBERG
COOK	19,414	7,050

**STATE SENATOR  
TWENTY-FIRST LEGISLATIVE DISTRICT**

(Won) MICHAEL G. CONNELLY REP 17,952 100.00%  
(Won) LAURA ELLMAN DEM 18,438 100.00%

COUNTY	REP CONNELLY	DEM ELLMAN
DuPAGE	15,584	16,030
WILL	2,368	2,408

**STATE SENATOR  
TWENTY-THIRD LEGISLATIVE DISTRICT**

(Won)	SETH LEWIS	REP	12,193	100.00%
<hr style="border-top: 1px dotted black;"/>				
(Won)	THOMAS CULLERTON	DEM	13,101	100.00%
<hr style="border-top: 1px dotted black;"/>				

COUNTY	REP LEWIS	DEM CULLERTON
COOK	486	673
DuPAGE	11,707	12,428

**STATE SENATOR  
TWENTY-FOURTH LEGISLATIVE DISTRICT**

(Won)	CHRIS NYBO	REP	17,575	100.00%
<hr style="border-top: 1px dotted black;"/>				
(Won)	SUZANNE "SUZY" GLOWIAK	DEM	20,984	100.00%
<hr style="border-top: 1px dotted black;"/>				

COUNTY	REP NYBO	DEM GLOWIAK
COOK	525	1,081
DuPAGE	17,050	19,903

**STATE SENATOR  
TWENTY-SIXTH LEGISLATIVE DISTRICT**

(Won)	DAN McCONCHIE	REP	16,408	100.00%
<hr style="border-top: 1px dotted black;"/>				
(Won)	TOM GEORGES	DEM	16,261	100.00%
<hr style="border-top: 1px dotted black;"/>				

COUNTY	REP McCONCHIE	DEM GEORGES
COOK	1,209	1,110
KANE	571	575
LAKE	10,349	10,103
McHENRY	4,279	4,473

**STATE SENATOR  
TWENTY-SEVENTH LEGISLATIVE DISTRICT**

(Won)	TOM ROONEY	REP	15,537	100.00%
<hr style="border-top: 1px dotted black;"/>				
(Won)	ANN GILLESPIE	DEM	18,279	74.81%
	JOE SONNEFELDT	DEM	6,154	25.19%
<hr style="border-top: 1px dotted black;"/>				

COUNTY	REP ROONEY	DEM GILLESPIE	DEM SONNEFELDT
COOK	15,537	18,279	6,154

**STATE SENATOR  
TWENTY-NINTH LEGISLATIVE DISTRICT**

(Won)	BARRETT DAVIE	REP	8,400	100.00%
<hr style="border-top: 1px dotted black;"/>				
(Won)	JULIE A. MORRISON	DEM	21,888	100.00%
<hr style="border-top: 1px dotted black;"/>				

COUNTY	REP DAVIE	DEM MORRISON
COOK	3,866	9,590
LAKE	4,534	12,298

**STATE SENATOR  
THIRTIETH LEGISLATIVE DISTRICT**

(Won)	SOOJAE LEE	REP	5,062	100.00%
<hr style="border-top: 1px dotted black;"/>				
(Won)	TERRY LINK	DEM	14,181	100.00%
<hr style="border-top: 1px dotted black;"/>				

COUNTY	REP LEE	DEM LINK
COOK	394	984
LAKE	4,668	13,197

**STATE SENATOR  
THIRTY-SECOND LEGISLATIVE DISTRICT**

(Won)	CRAIG WILCOX	REP	15,906	100.00%
<hr style="border-top: 1px dotted black;"/>				
(Won)	MARY MAHADY	DEM	12,541	100.00%
<hr style="border-top: 1px dotted black;"/>				

COUNTY	REP WILCOX	DEM MAHADY
LAKE	3,410	3,314
McHENRY	12,496	9,227

**STATE SENATOR  
THIRTY-THIRD LEGISLATIVE DISTRICT**

(Won)	KAREN McCONNAUGHAY	REP	14,613	100.00%
<hr style="border-top: 1px dotted black;"/>				
(Won)	NANCY ZETTLER	DEM	14,764	100.00%
<hr style="border-top: 1px dotted black;"/>				

COUNTY	REP McCONNAUGHAY	DEM ZETTLER
KANE	9,853	9,992
McHENRY	4,760	4,772

**STATE SENATOR  
THIRTY-FIFTH LEGISLATIVE DISTRICT**

(Won)	DAVE SYVERSON	REP	16,612	100.00%
<hr style="border-top: 1px dotted black;"/>				

COUNTY	REP SYVERSON
BOONE	4,045
DeKALB	3,940
KANE	2,068
WINNEBAGO	6,559

**STATE SENATOR  
THIRTY-SIXTH LEGISLATIVE DISTRICT**

(Won)	NEIL ANDERSON	REP	11,092	100.00%
<hr style="border-top: 1px dotted black;"/>				
(Won)	GREGG JOHNSON	DEM	13,110	100.00%
<hr style="border-top: 1px dotted black;"/>				

COUNTY	REP ANDERSON	DEM JOHNSON
CARROLL	516	352
HENRY	410	427
ROCK ISLAND	5,610	9,519
WHITESIDE	4,556	2,812

**STATE SENATOR  
THIRTY-EIGHTH LEGISLATIVE DISTRICT**

(Won)	SUE REZIN	REP	13,841	100.00%
<hr style="border-top: 1px dotted black;"/>				
(Won)	HEIDI HENRY	DEM	13,616	100.00%
<hr style="border-top: 1px dotted black;"/>				

COUNTY	REP REZIN	DEM HENRY
BUREAU	534	1,013
GRUNDY	3,553	2,301
KENDALL	2,306	1,901
LaSALLE	5,484	6,654
LIVINGSTON	128	82
PUTNAM	383	529
WILL	1,453	1,136

**STATE SENATOR  
THIRTY-NINTH LEGISLATIVE DISTRICT**

(Won)	DON HARMON	DEM	23,397	100.00%
<hr style="border-top: 1px dotted black;"/>				

COUNTY	DEM HARMON
COOK	21,655
DuPAGE	1,742

**STATE SENATOR  
FORTY-FIRST LEGISLATIVE DISTRICT**

(Won)	JOHN CURRAN	REP	17,455	100.00%
<hr style="border-top: 1px dotted black;"/>				
(Won)	BRIDGET M. FITZGERALD	DEM	20,628	100.00%

COUNTY	REP CURRAN	DEM FITZGERALD
COOK	3,188	5,041
DuPAGE	11,963	13,592
WILL	2,304	1,995

**STATE SENATOR  
FORTY-SECOND LEGISLATIVE DISTRICT**

(Won)	LINDA HOLMES	DEM	11,331	100.00%
<hr style="border-top: 1px dotted black;"/>				

COUNTY	DEM HOLMES
DuPAGE	2,764
KANE	5,914
KENDALL	1,127
WILL	1,526

**STATE SENATOR  
FORTY-FOURTH LEGISLATIVE DISTRICT**

(Won)	BILL BRADY	REP	21,790	100.00%
<hr style="border-top: 1px dotted black;"/>				

COUNTY	REP BRADY
LOGAN	3,823
McLEAN	3,647
MENARD	1,957
SANGAMON	3,495
TAZEWELL	8,868

**STATE SENATOR  
FORTY-FIFTH LEGISLATIVE DISTRICT**

(Won)	BRIAN W. STEWART	REP	21,092	100.00%
<hr style="border-top: 1px dotted black;"/>				
(Won)	DAVID SIMPSON	DEM	10,019	100.00%
<hr style="border-top: 1px dotted black;"/>				

COUNTY	REP STEWART	DEM SIMPSON
CARROLL	1,378	444
DeKALB	1,742	1,493
JoDAVIESS	1,966	1,177
LaSALLE	704	457
LEE	2,862	1,443
OGLE	4,887	2,172
STEPHENSON	5,258	1,944
WHITESIDE	273	88
WINNEBAGO	2,022	801

**STATE SENATOR  
FORTY-SEVENTH LEGISLATIVE DISTRICT**

(Won)	JIL TRACY	REP	16,013	100.00%
<hr style="border-top: 1px dotted black;"/>				
	KURT FOWLER	DEM	282	100.00% W-I
<hr style="border-top: 1px dotted black;"/>				

COUNTY	REP TRACY	DEM FOWLER
ADAMS	4,356	36
BROWN	439	2
CASS	827	7
FULTON	591	9
HANCOCK	1,609	21
HENDERSON	501	1
KNOX	715	7
MASON	812	2
McDONOUGH	3,991	143
SCHUYLER	830	6
WARREN	1,342	48



**STATE SENATOR  
FORTY-EIGHTH LEGISLATIVE DISTRICT**

(Won)	SETH McMILLAN	REP	11,009	99.97%	
	CHRISTOPHER M. HICKS	REP	3	0.03%	W-I
(Won)	ANDY MANAR	DEM	13,715	100.00%	

COUNTY	REP McMILLAN	REP HICKS	DEM MANAR
CHRISTIAN	1,973	0	1,847
MACON	2,154	0	4,145
MACOUPIN	1,850	0	3,167
MADISON	787	0	630
MONTGOMERY	2,841	0	1,578
SANGAMON	1,404	3	2,348

**STATE SENATOR  
FIFTIETH LEGISLATIVE DISTRICT**

(Won)	STEVE McCLURE	REP	19,049	100.00%	
-------	---------------	-----	--------	---------	--

COUNTY	REP McCLURE
CALHOUN	233
GREENE	864
JERSEY	1,402
MACOUPIN	499
MADISON	452
MORGAN	4,093
PIKE	1,383
SANGAMON	9,284
SCOTT	839

**STATE SENATOR  
FIFTY-FIRST LEGISLATIVE DISTRICT**

(Won)	CHAPIN ROSE	REP	24,881	100.00%
	BENJAMIN CHAPMAN	DEM	214	100.00% W-I

COUNTY	REP ROSE	DEM CHAPMAN
CHAMPAIGN	5,228	214
DeWITT	1,750	0
DOUGLAS	2,876	0
EDGAR	1,165	0
MACON	4,800	0
McLEAN	1,197	0
MOULTRIE	1,883	0
PIATT	3,487	0
SHELBY	2,241	0
VERMILION	254	0

**STATE SENATOR  
FIFTY-THIRD LEGISLATIVE DISTRICT**

(Won)	JASON BARICKMAN	REP	22,686	100.00%
-------	-----------------	-----	--------	---------

COUNTY	REP BARICKMAN
FORD	1,627
IROQUOIS	3,471
LIVINGSTON	4,772
McLEAN	8,480
VERMILION	1,414
WOODFORD	2,922

**STATE SENATOR  
FIFTY-FOURTH LEGISLATIVE DISTRICT**

(Won)	JASON PLUMMER	REP	13,265	57.23%
	BENJAMIN L. STRATEMEYER	REP	4,689	20.23%
	RAFAEL HIM	REP	2,766	11.93%
	GEORGE BARBER	REP	2,459	10.61%

COUNTY	REP PLUMMER	REP STRATEMEYER	REP HIM	REP BARBER
BOND	668	106	81	907
CLINTON	1,843	965	1,085	215
EFFINGHAM	2,168	450	347	277
FAYETTE	1,560	296	282	169
MADISON	3,482	807	395	570
MARION	1,350	1,347	190	95
ST. CLAIR	1,217	243	210	135
WASHINGTON	977	475	176	91

**STATE SENATOR  
FIFTY-SIXTH LEGISLATIVE DISTRICT**

	CARRIE PATTON	REP	2	100.00% W-I
(Won)	RACHELLE AUD CROWE	DEM	15,191	100.00%

COUNTY	REP PATTON	DEM CROWE
JERSEY	2	121
MADISON	0	13,816
ST. CLAIR	0	1,254

**STATE SENATOR  
FIFTY-SEVENTH LEGISLATIVE DISTRICT**

(Won)	TANYA HILDENBRAND	REP	5,235	64.91%
	BOB ROMANIK	REP	2,830	35.09%
(Won)	CHRISTOPHER BELT	DEM	16,618	100.00%

COUNTY	REP HILDENBRAND	REP ROMANIK	DEM BELT
MADISON	117	117	1,027
ST. CLAIR	5,118	2,713	15,591

**STATE SENATOR  
FIFTY-NINTH LEGISLATIVE**

(Won)	DALE FOWLER	REP	15,434	100.00%
-------	-------------	-----	--------	---------

COUNTY	REP FOWLER
ALEXANDER	154
FRANKLIN	1,991
GALLATIN	228
HAMILTON	679
HARDIN	506
JACKSON	254
JOHNSON	1,581
MASSAC	2,028
POPE	504
PULASKI	636
SALINE	2,501
UNION	537
WILLIAMSON	3,835

**REPRESENTATIVE IN THE GENERAL ASSEMBLY  
FIRST REPRESENTATIVE DISTRICT**

(Won)	AARON M. ORTIZ	DEM	5,636	53.12%
	DANIEL J. BURKE	DEM	4,974	46.88%

COUNTY	DEM ORTIZ	DEM BURKE
COOK	5,636	4,974

**REPRESENTATIVE IN THE GENERAL ASSEMBLY  
SECOND REPRESENTATIVE DISTRICT**

(Won)	THERESA MAH	DEM	10,659	100.00%
-------	-------------	-----	--------	---------

COUNTY	DEM MAH
COOK	10,659

**REPRESENTATIVE IN THE GENERAL ASSEMBLY  
THIRD REPRESENTATIVE DISTRICT**

(Won)	LUIS ARROYO	DEM	7,893	100.00%
-------	-------------	-----	-------	---------

COUNTY	DEM ARROYO
COOK	7,893

**REPRESENTATIVE IN THE GENERAL ASSEMBLY  
FOURTH REPRESENTATIVE DISTRICT**

(Won)	DELIA C. RAMIREZ	DEM	7,120	47.99%
	IRIS J. MILLAN	DEM	3,076	20.73%
	ALYX S. PATTISON	DEM	2,346	15.81%
	ANNE SHAW	DEM	2,294	15.46%

COUNTY	DEM RAMIREZ	DEM MILLAN	DEM PATTISON	DEM SHAW
COOK	7,120	3,076	2,346	2,294

**REPRESENTATIVE IN THE GENERAL ASSEMBLY  
FIFTH REPRESENTATIVE DISTRICT**

(Won)	LAMONT J. ROBINSON, JR.	DEM	7,230	40.83%
	DILARA SAYEED	DEM	4,844	27.36%
	KENNETH (KEN) DUNKIN	DEM	3,246	18.33%
	FELICIA N. BULLOCK	DEM	2,387	13.48%

COUNTY	DEM ROBINSON, JR.	DEM SAYEED	DEM DUNKIN	DEM BULLOCK
COOK	7,230	4,844	3,246	2,387

**REPRESENTATIVE IN THE GENERAL ASSEMBLY  
SIXTH REPRESENTATIVE DISTRICT**

(Won)	SONYA MARIE HARPER	DEM	11,564	100.00%
-------	--------------------	-----	--------	---------

COUNTY	DEM HARPER
COOK	11,564

**REPRESENTATIVE IN THE GENERAL ASSEMBLY  
SEVENTH REPRESENTATIVE DISTRICT**

(Won)	EMANUEL "CHRIS" WELCH	DEM	16,269	100.00%
-------	-----------------------	-----	--------	---------

COUNTY	DEM WELCH
COOK	16,269

**REPRESENTATIVE IN THE GENERAL ASSEMBLY  
EIGHTH REPRESENTATIVE DISTRICT**

(Won)	LA SHAWN K. FORD	DEM	15,419	100.00%
-------	------------------	-----	--------	---------

COUNTY	DEM FORD
COOK	15,419

**REPRESENTATIVE IN THE GENERAL ASSEMBLY  
NINTH REPRESENTATIVE DISTRICT**

(Won) ARTHUR TURNER DEM 11,767 100.00%

COUNTY	DEM TURNER
COOK	11,767

**REPRESENTATIVE IN THE GENERAL ASSEMBLY  
TENTH REPRESENTATIVE DISTRICT**

(Won) MELISSA CONYEARS-ERVIN DEM 12,396 100.00%

COUNTY	DEM CONYEARS-ERVIN
COOK	12,396

**REPRESENTATIVE IN THE GENERAL ASSEMBLY  
ELEVENTH REPRESENTATIVE DISTRICT**

(Won) ANN M. WILLIAMS DEM 17,007 100.00%

COUNTY	DEM WILLIAMS
COOK	17,007

**REPRESENTATIVE IN THE GENERAL ASSEMBLY  
TWELFTH REPRESENTATIVE DISTRICT**

(Won) SARA FEIGENHOLTZ DEM 18,262 100.00%

COUNTY	DEM FEIGENHOLTZ
COOK	18,262

**REPRESENTATIVE IN THE GENERAL ASSEMBLY  
THIRTEENTH REPRESENTATIVE DISTRICT**

(Won) GREGORY HARRIS DEM 18,045 100.00%

COUNTY	DEM HARRIS
COOK	18,045

**REPRESENTATIVE IN THE GENERAL ASSEMBLY  
FOURTEENTH REPRESENTATIVE DISTRICT**

(Won) KELLY M. CASSIDY DEM 16,609 85.94%  
ARTHUR NOAH SIEGEL DEM 2,718 14.06%

COUNTY	DEM CASSIDY	DEM SIEGEL
COOK	16,609	2,718

**REPRESENTATIVE IN THE GENERAL ASSEMBLY  
FIFTEENTH REPRESENTATIVE DISTRICT**

(Won) AMANDA BIELA REP 3,096 100.00%  
(Won) JOHN C. D'AMICO DEM 11,861 100.00%

COUNTY	REP BIELA	DEM D'AMICO
COOK	3,096	11,861

**REPRESENTATIVE IN THE GENERAL ASSEMBLY  
SIXTEENTH REPRESENTATIVE DISTRICT**

(Won) LOU LANG DEM 11,698 100.00%

COUNTY	DEM LANG
COOK	11,698



**REPRESENTATIVE IN THE GENERAL ASSEMBLY  
SEVENTEENTH REPRESENTATIVE DISTRICT**

(Won)	PETER LEE	REP	4,631	100.00%
(Won)	JENNIFER GONG-GERSHOWITZ	DEM	7,800	36.61%
	CANDANCE CHOW	DEM	7,165	33.63%
	MARY RITA LUECKE	DEM	3,526	16.55%
	ALEXANDRA EIDENBERG	DEM	1,812	8.51%
	PETE DAGHER	DEM	1,002	4.70%

COUNTY	REP LEE	DEM GONG-GERSHOWITZ	DEM CHOW	DEM LUECKE	DEM EIDENBERG
COOK	4,631	7,800	7,165	3,526	1,812
COUNTY	DEM DAGHER				
COOK	1,002				

**REPRESENTATIVE IN THE GENERAL ASSEMBLY  
EIGHTEENTH REPRESENTATIVE DISTRICT**

(Won)	JULIE CHO	REP	3,944	100.00%
(Won)	ROBYN GABEL	DEM	19,926	100.00%

COUNTY	REP CHO	DEM GABEL
COOK	3,944	19,926

**REPRESENTATIVE IN THE GENERAL ASSEMBLY  
NINETEENTH REPRESENTATIVE DISTRICT**

(Won)	AMMIE KESSEM	REP	2,637	100.00%
(Won)	ROBERT MARTWICK	DEM	9,332	67.16%
	JEFFREY LAPORTE	DEM	4,563	32.84%

COUNTY	REP KESSEM	DEM MARTWICK	DEM LAPORTE
COOK	2,637	9,332	4,563

**REPRESENTATIVE IN THE GENERAL ASSEMBLY  
TWENTIETH REPRESENTATIVE DISTRICT**

(Won)	MICHAEL P. McAULIFFE	REP	5,382	100.00%
(Won)	MERRY MARWIG	DEM	10,411	100.00%

COUNTY	REP McAULIFFE	DEM MARWIG
COOK	5,382	10,411

**REPRESENTATIVE IN THE GENERAL ASSEMBLY  
TWENTY-FIRST REPRESENTATIVE DISTRICT**

(Won)	SILVANA TABARES	DEM	7,519	100.00%
-------	-----------------	-----	-------	---------

COUNTY	DEM TABARES
COOK	7,519

**REPRESENTATIVE IN THE GENERAL ASSEMBLY  
TWENTY-SECOND REPRESENTATIVE DISTRICT**

(Won)	MICHAEL J. MADIGAN	DEM	12,597	100.00%
-------	--------------------	-----	--------	---------

COUNTY	DEM MADIGAN
COOK	12,597

**REPRESENTATIVE IN THE GENERAL ASSEMBLY  
TWENTY-THIRD REPRESENTATIVE DISTRICT**

(Won)	MICHAEL J. ZALEWSKI	DEM	8,431	100.00%
-------	---------------------	-----	-------	---------

COUNTY	DEM ZALEWSKI
COOK	8,431

**REPRESENTATIVE IN THE GENERAL ASSEMBLY  
TWENTY-FOURTH REPRESENTATIVE DISTRICT**

(Won)	ELIZABETH "LISA" HERNÁNDEZ	DEM	6,308	57.67%
	ROBERT RAFAEL REYES	DEM	4,630	42.33%

COUNTY	DEM HERNANDEZ	DEM REYES
COOK	6,308	4,630

**REPRESENTATIVE IN THE GENERAL ASSEMBLY  
TWENTY-FIFTH REPRESENTATIVE DISTRICT**

(Won)	CURTIS J. TARVER II	DEM	4,737	25.21%
	FLYNN RUSH	DEM	3,071	16.34%
	GRACE CHAN McKIBBEN	DEM	2,838	15.10%
	ADRIENNE IRMER	DEM	2,811	14.96%
	ANGELIQUE N. COLLINS	DEM	2,260	12.03%
	ANNE MARIE MILES	DEM	1,731	9.21%
	WILLIAM CALLOWAY	DEM	1,343	7.15%

COUNTY	DEM TARVER II	DEM RUSH	DEM McKIBBEN	DEM IRMER	DEM COLLINS
COOK	4,737	3,071	2,838	2,811	2,260
COUNTY	DEM MILES	DEM CALLOWAY			
COOK	1,731	1,343			

**REPRESENTATIVE IN THE GENERAL ASSEMBLY  
TWENTY-SIXTH REPRESENTATIVE DISTRICT**

(Won)	CHRISTIAN L. MITCHELL	DEM	15,926	100.00%
-------	-----------------------	-----	--------	---------

COUNTY	DEM MITCHELL
COOK	15,926

**REPRESENTATIVE IN THE GENERAL ASSEMBLY  
TWENTY-SEVENTH REPRESENTATIVE DISTRICT**

(Won)	JUSTIN Q. SLAUGHTER	DEM	10,917	54.55%
	TAWANA J. (T.J.)	DEM	9,095	45.45%
	ROBINSON			

COUNTY	DEM SLAUGHTER	DEM ROBINSON
COOK	10,917	9,095

**REPRESENTATIVE IN THE GENERAL ASSEMBLY  
TWENTY-EIGHTH REPRESENTATIVE DISTRICT**

(Won)	ROBERT "BOB" RITA	DEM	11,123	69.99%
	MARY CARVLIN	DEM	2,752	17.32%
	KIMBERLY NICOLE	DEM	2,017	12.69%
	KOSCHNITZKY			

COUNTY	DEM RITA	DEM CARVLIN	DEM KOSCHNITZKY
COOK	11,123	2,752	2,017

**REPRESENTATIVE IN THE GENERAL ASSEMBLY  
TWENTY-NINTH REPRESENTATIVE DISTRICT**

(Won)	THADDEUS JONES	DEM	11,021	64.23%
	COREAN DAVIS	DEM	6,137	35.77%

COUNTY	DEM JONES	DEM DAVIS
COOK	9,811	5,312
WILL	1,210	825

**REPRESENTATIVE IN THE GENERAL ASSEMBLY  
THIRTIETH REPRESENTATIVE DISTRICT**

(Won) WILLIAM "WILL" DAVIS DEM 10,569 100.00%

COUNTY	DEM DAVIS
COOK	10,569

**REPRESENTATIVE IN THE GENERAL ASSEMBLY  
THIRTY-FIRST REPRESENTATIVE DISTRICT**

(Won) MARY E. FLOWERS DEM 14,077 82.78%  
WILLIE PRESTON DEM 2,929 17.22%

COUNTY	DEM FLOWERS	DEM PRESTON
COOK	14,077	2,929

**REPRESENTATIVE IN THE GENERAL ASSEMBLY  
THIRTY-SECOND REPRESENTATIVE DISTRICT**

(Won) ANDRÉ THAPEDI DEM 10,273 100.00%

COUNTY	DEM THAPEDI
COOK	10,273

**REPRESENTATIVE IN THE GENERAL ASSEMBLY  
THIRTY-THIRD REPRESENTATIVE DISTRICT**

(Won) MARCUS C. EVANS, JR. DEM 16,541 100.00%

COUNTY	DEM EVANS, JR.
COOK	16,541

**REPRESENTATIVE IN THE GENERAL ASSEMBLY  
THIRTY-FOURTH REPRESENTATIVE DISTRICT**

(Won) ELGIE R. SIMS, JR. DEM 14,926 100.00%

COUNTY	DEM SIMS, JR.
COOK	13,323
KANKAKEE	685
WILL	918

**REPRESENTATIVE IN THE GENERAL ASSEMBLY  
THIRTY-FIFTH REPRESENTATIVE DISTRICT**

(Won) HERBERT HEBEIN REP 4,413 100.00%

(Won) FRANCES ANN HURLEY DEM 17,377 100.00%

COUNTY	REP HEBEIN	DEM HURLEY
COOK	4,413	17,377

**REPRESENTATIVE IN THE GENERAL ASSEMBLY  
THIRTY-SIXTH REPRESENTATIVE DISTRICT**

(Won) KELLY M. BURKE DEM 14,361 100.00%

COUNTY	DEM BURKE
COOK	14,361

**REPRESENTATIVE IN THE GENERAL ASSEMBLY  
THIRTY-SEVENTH REPRESENTATIVE DISTRICT**

(Won)	MARGO McDERMED	REP	8,046	100.00%
(Won)	MATTHEW J. HUNT	DEM	8,355	100.00%

COUNTY	REP McDERMED	DEM HUNT
COOK	1,710	2,628
WILL	6,336	5,727

**REPRESENTATIVE IN THE GENERAL ASSEMBLY  
THIRTY-EIGHTH REPRESENTATIVE DISTRICT**

(Won)	DEBBIE MEYERS-MARTIN	DEM	7,974	44.83%
	DAVID BONNER	DEM	4,685	26.34%
	MAX SOLOMON	DEM	3,177	17.86%
	CECIL MATTHEWS JR	DEM	1,953	10.98%

COUNTY	DEM MEYERS-MARTIN	DEM BONNER	DEM SOLOMON	DEM MATTHEWS JR
COOK	7,559	4,432	3,107	1,859
WILL	415	253	70	94

**REPRESENTATIVE IN THE GENERAL ASSEMBLY  
THIRTY-NINTH REPRESENTATIVE DISTRICT**

(Won)	WILL GUZZARDI	DEM	11,086	100.00%
-------	---------------	-----	--------	---------

COUNTY	DEM GUZZARDI
COOK	11,086

**REPRESENTATIVE IN THE GENERAL ASSEMBLY  
FORTIETH REPRESENTATIVE DISTRICT**

(Won) JAIME M. ANDRADE, JR. DEM 12,191 100.00%

COUNTY	DEM ANDRADE, JR.
COOK	12,191

**REPRESENTATIVE IN THE GENERAL ASSEMBLY  
FORTY-FIRST REPRESENTATIVE DISTRICT**

(Won) GRANT WEHRLI REP 7,414 100.00%

(Won) VAL MONTGOMERY DEM 8,809 100.00%

COUNTY	REP WEHRLI	DEM MONTGOMERY
DuPAGE	5,024	6,422
WILL	2,390	2,387

**REPRESENTATIVE IN THE GENERAL ASSEMBLY  
FORTY-SECOND REPRESENTATIVE DISTRICT**

(Won) AMY L. GRANT REP 7,593 66.26%

BURT MINOR REP 2,567 22.40%

RYAN EDWARD BYRNE REP 1,299 11.34%

(Won) KATHLEEN V. CARRIER DEM 9,469 100.00%

COUNTY	REP GRANT	REP MINOR	REP BYRNE	DEM CARRIER
DuPAGE	7,593	2,567	1,299	9,469



**REPRESENTATIVE IN THE GENERAL ASSEMBLY  
FORTY-THIRD REPRESENTATIVE DISTRICT**

(Won)	ANDREW R. CUMING	REP	2,197	100.00%
(Won)	ANNA MOELLER	DEM	4,270	100.00%

COUNTY	REP CUMING	DEM MOELLER
COOK	500	1,107
KANE	1,697	3,163

**REPRESENTATIVE IN THE GENERAL ASSEMBLY  
FORTY-FOURTH REPRESENTATIVE DISTRICT**

(Won)	KATY DOLAN BAUMER	REP	3,174	100.00%
(Won)	FRED CRESPO	DEM	6,459	100.00%

COUNTY	REP BAUMER	DEM CRESPO
COOK	3,174	6,459

**REPRESENTATIVE IN THE GENERAL ASSEMBLY  
FORTY-FIFTH REPRESENTATIVE DISTRICT**

(Won)	CHRISTINE JENNIFER WINGER	REP	7,630	100.00%
(Won)	CYNTHIA BORBAS	DEM	6,885	100.00%

COUNTY	REP WINGER	DEM BORBAS
COOK	474	659
DuPAGE	7,156	6,226

**REPRESENTATIVE IN THE GENERAL ASSEMBLY  
FORTY-SIXTH REPRESENTATIVE DISTRICT**

(Won)	GORDON (JAY) KINZLER	REP	3,783	79.44%
	ROGER OROZCO	REP	979	20.56%
(Won)	DEB CONROY	DEM	6,269	100.00%

COUNTY	REP KINZLER	REP OROZCO	DEM CONROY
DuPAGE	3,783	979	6,269

**REPRESENTATIVE IN THE GENERAL ASSEMBLY  
FORTY-SEVENTH REPRESENTATIVE DISTRICT**

(Won)	DEANNE MARIE MAZZOCHI	REP	8,758	100.00%
(Won)	JAMES M. "JIM" CAFFREY	DEM	5,953	53.65%
	ANNE SOMMERKAMP	DEM	5,142	46.35%

COUNTY	REP MAZZOCHI	DEM CAFFREY	DEM SOMMERKAMP
COOK	501	637	484
DuPAGE	8,257	5,316	4,658

**REPRESENTATIVE IN THE GENERAL ASSEMBLY  
FORTY-EIGHTH REPRESENTATIVE DISTRICT**

(Won)	PETER BREEN	REP	8,609	100.00%
(Won)	TERRA COSTA HOWARD	DEM	10,859	100.00%

COUNTY	REP BREEN	DEM HOWARD
DuPAGE	8,609	10,859

**REPRESENTATIVE IN THE GENERAL ASSEMBLY  
FORTY-NINTH REPRESENTATIVE DISTRICT**

(Won)	TONIA JANE KHOURI	REP	5,250	65.55%
	NIC ZITO	REP	2,759	34.45%
(Won)	KARINA VILLA	DEM	7,513	100.00%

COUNTY	REP KHOURI	REP ZITO	DEM VILLA
COOK	244	160	445
DuPAGE	1,520	814	2,188
KANE	3,486	1,785	4,880

**REPRESENTATIVE IN THE GENERAL ASSEMBLY  
FIFTIETH REPRESENTATIVE DISTRICT**

(Won)	KEITH R. WHEELER	REP	8,074	100.00%
(Won)	JAMES G. LESLIE	DEM	7,118	100.00%

COUNTY	REP WHEELER	DEM LESLIE
KANE	5,650	4,726
KENDALL	2,424	2,392

**REPRESENTATIVE IN THE GENERAL ASSEMBLY  
FIFTY-FIRST REPRESENTATIVE DISTRICT**

(Won)	NICK SAUER	REP	9,003	100.00%
-------	------------	-----	-------	---------

COUNTY	REP SAUER
COOK	40
LAKE	8,963

**REPRESENTATIVE IN THE GENERAL ASSEMBLY  
FIFTY-SECOND REPRESENTATIVE DISTRICT**

(Won) DAVID McSWEENEY REP 7,383 100.00%

COUNTY	REP McSWEENEY
COOK	1,211
KANE	577
LAKE	1,242
McHENRY	4,353

**REPRESENTATIVE IN THE GENERAL ASSEMBLY  
FIFTY-THIRD REPRESENTATIVE DISTRICT**

(Won) EDDIE CORRIGAN REP 5,832 61.53%  
 KATIE MILLER REP 3,647 38.47%  
 (Won) MARK L. WALKER DEM 11,975 100.00%

COUNTY	REP CORRIGAN	REP MILLER	DEM WALKER
COOK	5,832	3,647	11,975

**REPRESENTATIVE IN THE GENERAL ASSEMBLY  
FIFTY-FOURTH REPRESENTATIVE DISTRICT**

(Won) TOM MORRISON REP 7,451 100.00%  
 (Won) MAGGIE TREVOR DEM 9,763 100.00%

COUNTY	REP MORRISON	DEM TREVOR
COOK	7,451	9,763

**REPRESENTATIVE IN THE GENERAL ASSEMBLY  
FIFTY-FIFTH REPRESENTATIVE DISTRICT**

(Won)	MARILYN SMOLENSKI	REP	4,690	100.00%
(Won)	MARTIN J. MOYLAN	DEM	9,433	100.00%

COUNTY	REP SMOLENSKI	DEM MOYLAN
COOK	4,690	9,433

**REPRESENTATIVE IN THE GENERAL ASSEMBLY  
FIFTY-SIXTH REPRESENTATIVE DISTRICT**

(Won)	JILLIAN ROSE BERNAS	REP	3,457	60.00%
	CHARLOTTE "CHAR" KEGARISE	REP	2,305	40.00%
(Won)	MICHELLE MUSSMAN	DEM	8,361	100.00%

COUNTY	REP ROSE BERNAS	REP KEGARISE	DEM MUSSMAN
COOK	2,838	1,974	7,152
DuPAGE	619	331	1,209

**REPRESENTATIVE IN THE GENERAL ASSEMBLY  
FIFTY-SEVENTH REPRESENTATIVE DISTRICT**

(Won)	MARY BATTINUS	REP	3,726	100.00%
(Won)	JONATHAN CARROLL	DEM	8,286	100.00%

COUNTY	REP BATTINUS	DEM CARROLL
COOK	3,578	7,802
LAKE	148	484

**REPRESENTATIVE IN THE GENERAL ASSEMBLY  
FIFTY-EIGHTH REPRESENTATIVE DISTRICT**

(Won)	CINDY MASOVER	REP	4,650	100.00%
(Won)	BOB MORGAN	DEM	12,194	100.00%

COUNTY	REP MASOVER	DEM MORGAN
COOK	275	1,286
LAKE	4,375	10,908

**REPRESENTATIVE IN THE GENERAL ASSEMBLY  
FIFTY-NINTH REPRESENTATIVE DISTRICT**

(Won)	KAREN FELDMAN	REP	2,485	58.89%
	MARKO SUKOVIC	REP	1,735	41.11%
(Won)	DANIEL DIDECH	DEM	5,942	60.43%
	SUSAN MALTER	DEM	3,891	39.57%

COUNTY	REP FELDMAN	REP SUKOVIC	DEM DIDECH	DEM MALTER
COOK	271	163	608	500
LAKE	2,214	1,572	5,334	3,391

**REPRESENTATIVE IN THE GENERAL ASSEMBLY  
SIXTIETH REPRESENTATIVE DISTRICT**

(Won)	RITA MAYFIELD	DEM	5,327	100.00%
-------	---------------	-----	-------	---------

COUNTY	DEM MAYFIELD
LAKE	5,327

**REPRESENTATIVE IN THE GENERAL ASSEMBLY  
SIXTY-FIRST REPRESENTATIVE DISTRICT**

(Won)	SHERI JESIEL	REP	5,392	100.00%
(Won)	JOYCE MASON	DEM	6,233	100.00%

COUNTY	REP JESIEL	DEM MASON
LAKE	5,392	6,233

**REPRESENTATIVE IN THE GENERAL ASSEMBLY  
SIXTY-SECOND REPRESENTATIVE DISTRICT**

(Won)	KEN IDSTEIN	REP	3,387	61.46%
	ADAM SOLANO	REP	2,124	38.54%
(Won)	SAM YINGLING	DEM	6,586	100.00%

COUNTY	REP IDSTEIN	REP SOLANO	DEM YINGLING
LAKE	3,387	2,124	6,586

**REPRESENTATIVE IN THE GENERAL ASSEMBLY  
SIXTY-THIRD REPRESENTATIVE DISTRICT**

(Won)	STEVEN REICK	REP	8,334	100.00%
-------	--------------	-----	-------	---------

COUNTY	REP REICK
McHENRY	8,334

**REPRESENTATIVE IN THE GENERAL ASSEMBLY  
SIXTY-FOURTH REPRESENTATIVE DISTRICT**

(Won) TOM WEBER REP 7,752 100.00%

COUNTY	REP WEBER
LAKE	3,484
McHENRY	4,268

**REPRESENTATIVE IN THE GENERAL ASSEMBLY  
SIXTY-FIFTH REPRESENTATIVE DISTRICT**

(Won) DAN UGASTE REP 8,563 100.00%

(Won) RICHARD JOHNSON DEM 8,420 100.00%

COUNTY	REP UGASTE	DEM JOHNSON
KANE	7,841	7,729
McHENRY	722	691

**REPRESENTATIVE IN THE GENERAL ASSEMBLY  
SIXTY-SIXTH REPRESENTATIVE DISTRICT**

(Won) ALLEN SKILLICORN REP 5,810 100.00%

COUNTY	REP SKILLICORN
KANE	1,819
McHENRY	3,991



**REPRESENTATIVE IN THE GENERAL ASSEMBLY  
SIXTY-SEVENTH REPRESENTATIVE DISTRICT**

(Won)	MAURICE A. WEST II	DEM	2,786	39.81%
	ANGELA FELLARS	DEM	1,913	27.33%
	VALERI DeCASTRIS	DEM	1,532	21.89%
	GERALD O. ALBERT	DEM	768	10.97%

COUNTY	DEM WEST II	DEM FELLARS	DEM DeCASTRIS	DEM ALBERT
WINNEBAGO	2,786	1,913	1,532	768

**REPRESENTATIVE IN THE GENERAL ASSEMBLY  
SIXTY-EIGHTH REPRESENTATIVE DISTRICT**

(Won)	JOHN M. CABELLO	REP	10,119	100.00%
(Won)	JAKE CASTANZA	DEM	7,855	100.00%

COUNTY	REP CABELLO	DEM CASTANZA
WINNEBAGO	10,119	7,855

**REPRESENTATIVE IN THE GENERAL ASSEMBLY  
SIXTY-NINTH REPRESENTATIVE DISTRICT**

(Won)	JOE SOSNOWSKI	REP	10,232	100.00%
(Won)	ANGELIQUE "ANGIE" BODINE	DEM	5,843	100.00%

COUNTY	REP SOSNOWSKI	DEM BODINE
BOONE	3,548	2,067
WINNEBAGO	6,684	3,776

**REPRESENTATIVE IN THE GENERAL ASSEMBLY  
SEVENTIETH REPRESENTATIVE DISTRICT**

(Won)	JEFF KEICHER	REP	6,546	100.00%
(Won)	PAUL STODDARD	DEM	5,225	76.30%
	HOWARD SOLOMON	DEM	1,623	23.70%

COUNTY	REP KEICHER	DEM STODDARD	DEM SOLOMON
BOONE	555	245	106
DeKALB	3,948	4,089	1,236
KANE	2,043	891	281

**REPRESENTATIVE IN THE GENERAL ASSEMBLY  
SEVENTY-FIRST REPRESENTATIVE DISTRICT**

(Won)	TONY M. McCOMBIE	REP	7,599	100.00%
(Won)	JOAN PADILLA	DEM	6,067	100.00%

COUNTY	REP McCOMBIE	DEM PADILLA
CARROLL	553	358
HENRY	418	423
ROCK ISLAND	1,905	2,341
WHITESIDE	4,723	2,945

**REPRESENTATIVE IN THE GENERAL ASSEMBLY  
SEVENTY-SECOND REPRESENTATIVE DISTRICT**

(Won)	GLEN EVANS SR.	REP	3,380	100.00%
(Won)	MICHAEL W. HALPIN	DEM	7,457	100.00%

COUNTY	REP EVANS SR.	DEM HALPIN
ROCK ISLAND	3,380	7,457

**REPRESENTATIVE IN THE GENERAL ASSEMBLY  
SEVENTY-THIRD REPRESENTATIVE DISTRICT**

(Won) RYAN SPAIN REP 10,986 100.00%

COUNTY	REP SPAIN
BUREAU	587
LaSALLE	114
MARSHALL	1,862
PEORIA	5,077
STARK	1,047
WOODFORD	2,299

**REPRESENTATIVE IN THE GENERAL ASSEMBLY  
SEVENTY-FOURTH REPRESENTATIVE DISTRICT**

(Won) DAN SWANSON REP 9,848 100.00%

COUNTY	REP SWANSON
BUREAU	2,318
HENRY	3,625
KNOX	2,385
LEE	345
MERCER	1,175

**REPRESENTATIVE IN THE GENERAL ASSEMBLY  
SEVENTY-FIFTH REPRESENTATIVE DISTRICT**

(Won) DAVID ALLEN WELTER REP 8,156 100.00%

COUNTY	REP WELTER
GRUNDY	3,522
KENDALL	2,238
LaSALLE	965
WILL	1,431

**REPRESENTATIVE IN THE GENERAL ASSEMBLY  
SEVENTY-SIXTH REPRESENTATIVE DISTRICT**

(Won)	JERRY LEE LONG	REP	5,342	100.00%
(Won)	LANCE YEDNOCK	DEM	5,407	58.45%
	JILL M. BERNAL	DEM	3,844	41.55%

COUNTY	REP LONG	DEM YEDNOCK	DEM BERNAL
BUREAU	521	525	780
LaSALLE	4,320	4,481	2,659
LIVINGSTON	129	60	33
PUTNAM	372	341	372

**REPRESENTATIVE IN THE GENERAL ASSEMBLY  
SEVENTY-SEVENTH REPRESENTATIVE DISTRICT**

(Won)	ANTHONY AIRDO	REP	2,440	100.00%
(Won)	KATHLEEN WILLIS	DEM	5,440	100.00%

COUNTY	REP AIRDO	DEM WILLIS
COOK	965	3,661
DuPAGE	1,475	1,779

**REPRESENTATIVE IN THE GENERAL ASSEMBLY  
SEVENTY-EIGHTH REPRESENTATIVE DISTRICT**

(Won)	CAMILLE LILLY	DEM	18,051	100.00%
-------	---------------	-----	--------	---------

COUNTY	DEM LILLY
COOK	18,051

**REPRESENTATIVE IN THE GENERAL ASSEMBLY  
SEVENTY-NINTH REPRESENTATIVE DISTRICT**

(Won)	LINDSAY PARKHURST	REP	5,263	100.00%
(Won)	LISA M. DUGAN	DEM	4,919	100.00%

COUNTY	REP PARKHURST	DEM DUGAN
GRUNDY	430	472
KANKAKEE	4,386	4,239
WILL	447	208

**REPRESENTATIVE IN THE GENERAL ASSEMBLY  
EIGHTIETH REPRESENTATIVE DISTRICT**

(Won)	ANTHONY DeLUCA	DEM	12,640	100.00%
-------	----------------	-----	--------	---------

COUNTY	DEM DeLUCA
COOK	9,169
WILL	3,471

**REPRESENTATIVE IN THE GENERAL ASSEMBLY  
EIGHTY-FIRST REPRESENTATIVE DISTRICT**

(Won)	DAVID S. OLSEN	REP	8,924	100.00%
(Won)	ANNE M. STAVA-MURRAY	DEM	10,935	100.00%

COUNTY	REP OLSEN	DEM STAVA-MURRAY
DuPAGE	8,660	10,646
WILL	264	289

**REPRESENTATIVE IN THE GENERAL ASSEMBLY  
EIGHTY-SECOND REPRESENTATIVE DISTRICT**

(Won)	JIM DURKIN	REP	6,798	67.58%
	MICHAEL "MICKEY" STRAUB	REP	3,261	32.42%
(Won)	TOM CHLYSTEK	DEM	8,239	100.00%

COUNTY	REP DURKIN	REP STRAUB	DEM CHLYSTEK
COOK	2,653	1,199	4,677
DuPAGE	2,520	1,349	2,834
WILL	1,625	713	728

**REPRESENTATIVE IN THE GENERAL ASSEMBLY  
EIGHTY-THIRD REPRESENTATIVE DISTRICT**

(Won)	LINDA CHAPA LaVIA	DEM	4,944	100.00%
-------	-------------------	-----	-------	---------

COUNTY	DEM CHAPA LaVIA
KANE	4,944

**REPRESENTATIVE IN THE GENERAL ASSEMBLY  
EIGHTY-FOURTH REPRESENTATIVE DISTRICT**

(Won)	PATTY SMITH	REP	2,985	100.00%
(Won)	STEPHANIE A. KIFOWIT	DEM	6,382	100.00%

COUNTY	REP SMITH	DEM KIFOWIT
DuPAGE	1,273	2,814
KANE	288	917
KENDALL	555	1,133
WILL	869	1,518

**REPRESENTATIVE IN THE GENERAL ASSEMBLY  
EIGHTY-FIFTH REPRESENTATIVE DISTRICT**

(Won)	LISA BICKUS	REP	3,618	100.00%
(Won)	JOHN CONNOR	DEM	7,667	100.00%

COUNTY	REP BICKUS	DEM CONNOR
DuPAGE	725	1,343
WILL	2,893	6,324

**REPRESENTATIVE IN THE GENERAL ASSEMBLY  
EIGHTY-SIXTH REPRESENTATIVE DISTRICT**

(Won)	RICK LAIB	REP	3,161	100.00%
(Won)	LAWRENCE "LARRY" WALSH, JR.	DEM	7,579	100.00%

COUNTY	REP LAIB	DEM WALSH, JR.
WILL	3,161	7,579

**REPRESENTATIVE IN THE GENERAL ASSEMBLY  
EIGHTY-SEVENTH REPRESENTATIVE DISTRICT**

(Won)	TIM BUTLER	REP	11,379	100.00%
-------	------------	-----	--------	---------

COUNTY	REP BUTLER
LOGAN	3,766
MENARD	1,961
SANGAMON	3,444
TAZEWELL	2,208

**REPRESENTATIVE IN THE GENERAL ASSEMBLY  
EIGHTY-EIGHTH REPRESENTATIVE DISTRICT**

(Won)	KEITH P. SOMMER	REP	10,331	100.00%
(Won)	JILL BLAIR	DEM	6,735	100.00%

COUNTY	REP SOMMER	DEM BLAIR
McLEAN	3,628	3,884
TAZEWELL	6,703	2,851

**REPRESENTATIVE IN THE GENERAL ASSEMBLY  
EIGHTY-NINTH REPRESENTATIVE DISTRICT**

(Won)	ANDREW S. CHESNEY	REP	7,327	53.54%
	STEVEN R. FRICKE	REP	6,357	46.46%
(Won)	NICHOLAS P. HYDE	DEM	4,875	100.00%

COUNTY	REP CHESNEY	REP FRICKE	DEM HYDE
CARROLL	930	587	447
JoDAVIESS	1,362	835	1,212
OGLE	750	645	404
STEPHENSON	2,817	3,241	1,929
WHITESIDE	184	103	84
WINNEBAGO	1,284	946	799



**REPRESENTATIVE IN THE GENERAL ASSEMBLY  
NINETIETH REPRESENTATIVE DISTRICT**

(Won)	TOM DEMMER	REP	9,284	100.00%
(Won)	AMY DAVIS	DEM	5,190	100.00%

COUNTY	REP DEMMER	DEM DAVIS
DeKALB	1,782	1,507
LaSALLE	708	467
LEE	3,036	1,457
OGLE	3,758	1,759
WINNEBAGO	0	0

**REPRESENTATIVE IN THE GENERAL ASSEMBLY  
NINETY-FIRST REPRESENTATIVE DISTRICT**

(Won)	MICHAEL D. UNES	REP	7,022	100.00%
(Won)	CAROLYN BLODGETT	DEM	6,319	100.00%

COUNTY	REP UNES	DEM BLODGETT
FULTON	1,249	2,249
PEORIA	989	784
TAZEWELL	4,784	3,286

**REPRESENTATIVE IN THE GENERAL ASSEMBLY  
NINETY-SECOND REPRESENTATIVE DISTRICT**

(Won)	JEHAN GORDON-BOOTH	DEM	7,375	100.00%
-------	--------------------	-----	-------	---------

COUNTY	DEM GORDON-BOOTH
PEORIA	7,375

**REPRESENTATIVE IN THE GENERAL ASSEMBLY  
NINETY-THIRD REPRESENTATIVE DISTRICT**

(Won)	NORINE K. HAMMOND	REP	5,227	53.83%
	JOSHUA L. GRIFFITH	REP	4,483	46.17%
(Won)	JOHN CURTIS	DEM	4,710	100.00%

COUNTY	REP HAMMOND	REP GRIFFITH	DEM CURTIS
BROWN	245	233	149
CASS	507	406	677
FULTON	353	331	511
KNOX	296	519	849
MASON	494	493	818
McDONOUGH	2,772	1,788	1,249
SCHUYLER	408	529	337
WARREN	152	184	120

**REPRESENTATIVE IN THE GENERAL ASSEMBLY  
NINETY-FOURTH REPRESENTATIVE DISTRICT**

(Won)	RANDY E. FRESE	REP	7,476	100.00%
-------	----------------	-----	-------	---------

COUNTY	REP FRESE
ADAMS	4,338
HANCOCK	1,607
HENDERSON	501
WARREN	1,030

**REPRESENTATIVE IN THE GENERAL ASSEMBLY  
NINETY-FIFTH REPRESENTATIVE DISTRICT**

(Won)	AVERY BOURNE	REP	7,457	100.00%
(Won)	DILLON CLARK	DEM	6,288	100.00%

COUNTY	REP BOURNE	DEM CLARK
CHRISTIAN	1,630	1,371
MACOUPIN	1,960	2,859
MADISON	840	581
MONTGOMERY	3,027	1,477

**REPRESENTATIVE IN THE GENERAL ASSEMBLY  
NINETY-SIXTH REPRESENTATIVE DISTRICT**

(Won)	HERMAN SENOR	REP	3,930	100.00%
(Won)	SUE SCHERER	DEM	6,876	100.00%

COUNTY	REP SENROR	DEM SCHERER
CHRISTIAN	386	363
MACON	2,103	4,200
SANGAMON	1,441	2,313

**REPRESENTATIVE IN THE GENERAL ASSEMBLY  
NINETY-SEVENTH REPRESENTATIVE DISTRICT**

(Won)	MARK BATINICK	REP	6,584	100.00%
(Won)	MICA FREEMAN	DEM	7,270	100.00%

COUNTY	REP BATINICK	DEM FREEMAN
KENDALL	1,479	1,453
WILL	5,105	5,817

**REPRESENTATIVE IN THE GENERAL ASSEMBLY  
NINETY-EIGHTH REPRESENTATIVE DISTRICT**

(Won)	ALYSSIA BENFORD	REP	4,238	100.00%
(Won)	NATALIE A. MANLEY	DEM	8,241	100.00%

COUNTY	REP BENFORD	DEM MANLEY
WILL	4,238	8,241

**REPRESENTATIVE IN THE GENERAL ASSEMBLY  
NINETY-NINTH REPRESENTATIVE DISTRICT**

(Won)	MIKE MURPHY	REP	9,317	99.38%
	STEVEN WESTERFIELD	REP	58	0.62% W-I
(Won)	MARC BELL	DEM	6,939	100.00%

COUNTY	REP MURPHY	REP WESTERFIELD	DEM BELL
SANGAMON	9,317	58	6,939

**REPRESENTATIVE IN THE GENERAL ASSEMBLY  
ONE HUNDREDTH REPRESENTATIVE DISTRICT**

(Won)	CHRISTOPHER "C.D." DAVIDSMEYER	REP	9,036	75.06%
	JONAS HICKS PETTY	REP	3,002	24.94%

COUNTY	REP DAVIDSMEYER	REP PETTY
CALHOUN	241	63
GREENE	869	209
JERSEY	1,405	306
MACOUPIN	446	114
MADISON	396	105
MORGAN	3,894	959
PIKE	890	941
SANGAMON	50	9
SCOTT	845	296

**REPRESENTATIVE IN THE GENERAL ASSEMBLY  
ONE HUNDRED AND FIRST REPRESENTATIVE DISTRICT**

(Won)	DAN CAULKINS	REP	6,112	43.94%
	RANDY J. KEITH	REP	5,282	37.98%
	TODD C. HENRICKS	REP	2,515	18.08%
(Won)	JENNIFER McMILLIN	DEM	6,176	100.00%

COUNTY	REP CAULKINS	REP KEITH	REP HENRICKS	DEM McMILLIN
CHAMPAIGN	902	846	346	852
DeWITT	906	709	229	744
MACON	3,281	998	748	2,902
McLEAN	422	563	277	552
PIATT	601	2,166	915	1,126

**REPRESENTATIVE IN THE GENERAL ASSEMBLY  
ONE HUNDRED AND SECOND REPRESENTATIVE DISTRICT**

(Won)	BRAD HALBROOK	REP	11,184	100.00%
-------	---------------	-----	--------	---------

COUNTY	REP HALBROOK
CHAMPAIGN	2,945
DOUGLAS	2,620
EDGAR	1,085
MACON	249
MOULTRIE	1,774
SHELBY	2,265
VERMILION	246

**REPRESENTATIVE IN THE GENERAL ASSEMBLY  
ONE HUNDRED AND THIRD REPRESENTATIVE DISTRICT**

(Won) CAROL AMMONS DEM 9,017 100.00%

COUNTY	DEM AMMONS
CHAMPAIGN	9,017

**REPRESENTATIVE IN THE GENERAL ASSEMBLY  
ONE HUNDRED AND FOURTH REPRESENTATIVE DISTRICT**

(Won) MIKE MARRON REP 7,097 100.00%

(Won) CYNTHIA E. CUNNINGHAM DEM 4,153 64.59%

FRANK McCULLOUGH JR. DEM 2,277 35.41%

COUNTY	REP MARRON	DEM CUNNINGHAM	DEM McCULLOUGH JR.
CHAMPAIGN	3,570	2,687	783
VERMILION	3,527	1,466	1,494

**REPRESENTATIVE IN THE GENERAL ASSEMBLY  
ONE HUNDRED AND FIFTH REPRESENTATIVE DISTRICT**

(Won) DAN BRADY REP 7,699 74.07%

DAVID PAUL REP 2,695 25.93%

BLUMENSHINE

(Won) BENJAMIN WEBB DEM 6,998 100.00%

COUNTY	REP BRADY	REP BLUMENSHINE	DEM WEBB
LIVINGSTON	814	129	171
McLEAN	6,885	2,566	6,827

**REPRESENTATIVE IN THE GENERAL ASSEMBLY  
ONE HUNDRED AND SIXTH REPRESENTATIVE DISTRICT**

(Won) THOMAS M. BENNETT REP 13,374 100.00%

COUNTY	REP BENNETT
FORD	1,704
IROQUOIS	3,496
LIVINGSTON	3,817
VERMILION	1,452
WOODFORD	2,905

**REPRESENTATIVE IN THE GENERAL ASSEMBLY  
ONE HUNDRED AND SEVENTH REPRESENTATIVE DISTRICT**

(Won) BLAINE WILHOUR REP 6,313 60.37%  
 LAURA A. MYERS REP 4,145 39.63%  
 (Won) DAVID J. SEILER DEM 3,872 100.00%

COUNTY	REP WILHOUR	REP MYERS	DEM SEILER
BOND	544	1,124	836
CLINTON	136	202	120
EFFINGHAM	2,384	855	888
FAYETTE	1,607	727	671
MARION	1,642	1,237	1,357

**REPRESENTATIVE IN THE GENERAL ASSEMBLY  
ONE HUNDRED AND EIGHTH REPRESENTATIVE DISTRICT**

(Won)	CHARLES MEIER	REP	9,096	71.57%
	DON MOORE	REP	3,614	28.43%
	JASON PARKER	DEM	34	100.00% W-I

COUNTY	REP MEIER	REP MOORE	DEM PARKER
CLINTON	3,129	729	3
MADISON	3,168	2,018	20
ST. CLAIR	1,136	661	9
WASHINGTON	1,663	206	2

**REPRESENTATIVE IN THE GENERAL ASSEMBLY  
ONE HUNDRED AND NINTH REPRESENTATIVE DISTRICT**

(Won)	DARREN BAILEY	REP	9,729	56.76%
	DAVID B. REIS	REP	7,411	43.24%
(Won)	CYNTHIA GIVEN	DEM	3,572	100.00%

COUNTY	REP BAILEY	REP REIS	DEM GIVEN
CLAY	1,730	647	421
EDWARDS	887	693	115
EFFINGHAM	740	580	229
JASPER	756	864	506
LAWRENCE	320	364	214
RICHLAND	1,324	1,624	745
WABASH	785	839	347
WAYNE	2,451	982	277
WHITE	736	818	718



**REPRESENTATIVE IN THE GENERAL ASSEMBLY  
ONE HUNDRED AND TENTH REPRESENTATIVE DISTRICT**

(Won)	CHRIS MILLER	REP	10,302	65.34%
	TERRY A. DAVIS	REP	5,465	34.66%
(Won)	SHIRLEY A. BELL	DEM	3,998	100.00%

COUNTY	REP MILLER	REP DAVIS	DEM BELL
CLARK	2,633	944	480
COLES	3,641	2,961	2,043
CRAWFORD	2,149	718	763
CUMBERLAND	1,548	716	435
EDGAR	135	42	52
LAWRENCE	196	84	225

**REPRESENTATIVE IN THE GENERAL ASSEMBLY  
ONE HUNDRED AND ELEVENTH REPRESENTATIVE DISTRICT**

(Won)	MIKE BABCOCK	REP	5,641	100.00%
(Won)	MONICA BRISTOW	DEM	7,012	100.00%

COUNTY	REP BABCOCK	DEM BRISTOW
JERSEY	134	127
MADISON	5,507	6,885

**REPRESENTATIVE IN THE GENERAL ASSEMBLY  
ONE HUNDRED AND TWELFTH REPRESENTATIVE DISTRICT**

(Won)	DWIGHT D. KAY	REP	4,356	58.10%
	WENDY ERHART	REP	3,141	41.90%
(Won)	KATIE STUART	DEM	8,601	100.00%

COUNTY	REP KAY	REP ERHART	DEM STUART
MADISON	3,882	2,718	7,320
ST. CLAIR	474	423	1,281

**REPRESENTATIVE IN THE GENERAL ASSEMBLY  
ONE HUNDRED AND THIRTEENTH REPRESENTATIVE DISTRICT**

(Won)	DOUG JAMESON	REP	3,331	100.00%
<hr style="border-top: 1px dotted black;"/>				
(Won)	JAY HOFFMAN	DEM	8,258	100.00%
<hr style="border-top: 1px dotted black;"/>				

COUNTY	REP JAMESON	DEM HOFFMAN
MADISON	210	1,058
ST. CLAIR	3,121	7,200

**REPRESENTATIVE IN THE GENERAL ASSEMBLY  
ONE HUNDRED AND FOURTEENTH REPRESENTATIVE DISTRICT**

(Won)	JASON MADLOCK	REP	3,159	100.00%
<hr style="border-top: 1px dotted black;"/>				
(Won)	LaTOYA N. GREENWOOD	DEM	8,819	100.00%
<hr style="border-top: 1px dotted black;"/>				

COUNTY	REP MADLOCK	DEM GREENWOOD
ST. CLAIR	3,159	8,819

**REPRESENTATIVE IN THE GENERAL ASSEMBLY  
ONE HUNDRED AND FIFTEENTH REPRESENTATIVE DISTRICT**

(Won)	TERRI BRYANT	REP	4,615	55.38%
	PAUL JACOBS	REP	3,718	44.62%
<hr style="border-top: 1px dotted black;"/>				
(Won)	MARSHA GRIFFIN	DEM	5,183	63.19%
	TAMIKO "T.C." MUELLER	DEM	3,019	36.81%
<hr style="border-top: 1px dotted black;"/>				

COUNTY	REP BRYANT	REP JACOBS	DEM GRIFFIN	DEM MUELLER
JACKSON	1,629	1,238	2,266	1,905
JEFFERSON	1,816	1,385	1,577	608
PERRY	450	317	516	195
UNION	460	580	703	249
WASHINGTON	260	198	121	62

**REPRESENTATIVE IN THE GENERAL ASSEMBLY  
ONE HUNDRED AND SIXTEENTH REPRESENTATIVE DISTRICT**

(Won)	DAVID FRIESS	REP	5,362	100.00%
<hr style="border-top: 1px dotted black;"/>				
(Won)	JERRY COSTELLO II	DEM	5,091	100.00%
<hr style="border-top: 1px dotted black;"/>				

COUNTY	REP FRIESS	DEM COSTELLO II
MONROE	2,273	1,234
PERRY	466	642
RANDOLPH	1,421	1,762
ST. CLAIR	1,202	1,453

**REPRESENTATIVE IN THE GENERAL ASSEMBLY  
ONE HUNDRED AND SEVENTEENTH REPRESENTATIVE DISTRICT**

(Won)	DAVE SEVERIN	REP	6,066	100.00%
<hr style="border-top: 1px dotted black;"/>				
(Won)	JASON WOOLARD	DEM	6,956	100.00%
<hr style="border-top: 1px dotted black;"/>				

COUNTY	REP SEVERIN	DEM WOOLARD
FRANKLIN	2,026	2,643
HAMILTON	233	144
WILLIAMSON	3,807	4,169

**REPRESENTATIVE IN THE GENERAL ASSEMBLY  
ONE HUNDRED AND EIGHTEENTH REPRESENTATIVE DISTRICT**

(Won)	PATRICK WINDHORST	REP	5,872	53.79%
	WES SHERROD	REP	2,882	26.40%
	SAMUEL K. STRATEMEYER	REP	2,163	19.81%
(Won)	NATALIE PHELPS FINNIE	DEM	6,005	100.00%

COUNTY	REP WINDHORST	REP SHERROD	REP STRATEMEYER	DEM FINNIE
ALEXANDER	75	23	69	885
GALLATIN	99	115	43	749
HAMILTON	382	57	131	356
HARDIN	155	321	89	252
JACKSON	123	31	110	701
JOHNSON	1,142	201	401	500
MASSAC	2,130	122	336	445
POPE	369	89	115	198
PULASKI	464	105	185	352
SALINE	658	1,722	470	1,218
UNION	275	96	214	349

**REGIONAL SUPERINTENDENT OF SCHOOLS  
(ADAMS, BROWN, CASS, MORGAN, PIKE AND SCOTT COUNTIES)**

(Won) JILL REIS REP 11,672 100.00%

COUNTY	REP REIS
ADAMS	4,071
BROWN	413
CALHOUN	20
CASS	719
GREENE	2
HANCOCK	2
MACOUPIN	0
MENARD	0
MORGAN	4,112
PIKE	1,432
SANGAMON	48
SCOTT	853

**REGIONAL SUPERINTENDENT OF SCHOOLS  
(ALEXANDER, JACKSON, PERRY, PULASKI AND UNION COUNTIES)**

(Won) CHERYL R. GRAFF DEM 7,730 100.00%

COUNTY	DEM GRAFF
ALEXANDER	808
JACKSON	4,144
JOHNSON	0
MASSAC	0
PERRY	1,241
PULASKI	335
RANDOLPH	63
UNION	1,139

**REGIONAL SUPERINTENDENT OF SCHOOLS  
(BOND, CHRISTIAN, EFFINGHAM, FAYETTE AND MONTGOMERY COUNTIES)**

(Won) JULIE WOLLERMAN DEM 5,670 100.00%

COUNTY	DEM WOLLERMAN
BOND	810
CHRISTIAN	1,630
CLAY	0
CUMBERLAND	11
EFFINGHAM	1,026
FAYETTE	620
JASPER	5
MACOUPIN	7
MONTGOMERY	1,436
SHELBY	125

**REGIONAL SUPERINTENDENT OF SCHOOLS  
(BOONE AND WINNEBAGO COUNTIES)**

(Won) SCOTT BLOOMQUIST REP 24,419 100.00%

COUNTY	REP BLOOMQUIST
BOONE	3,825
DeKALB	0
McHENRY	3
STEPHENSON	59
WINNEBAGO	20,532

**REGIONAL SUPERINTENDENT OF SCHOOLS  
(BUREAU, HENRY AND STARK COUNTIES)**

(Won) ANGELA ZARVELL REP 7,926 100.00%

COUNTY	REP ZARVELL
BUREAU	3,190
HENRY	3,610
KNOX	41
LEE	33
MARSHALL	22
MERCER	2
PEORIA	0
ROCK ISLAND	26
STARK	995
WHITESIDE	7

**REGIONAL SUPERINTENDENT OF SCHOOLS  
(CALHOUN, GREENE, JERSEY AND MACOUPIN COUNTIES)**

(Won) MICHELLE MUELLER DEM 5,296 100.00%

COUNTY	DEM MUELLER
CALHOUN	428
GREENE	525
JERSEY	903
MACOUPIN	3,226
MADISON	168
MONTGOMERY	6
MORGAN	0
SANGAMON	36
SCOTT	4

**REGIONAL SUPERINTENDENT OF SCHOOLS  
(CARROLL, JoDAVIESS AND STEPHENSON COUNTIES)**

(Won) AARON MERCIER REP 8,711 100.00%

COUNTY	REP MERCIER
CARROLL	1,815
JoDAVIESS	1,908
OGLE	7
STEPHENSON	4,938
WHITESIDE	43

**REGIONAL SUPERINTENDENT OF SCHOOLS  
(CHAMPAIGN AND FORD COUNTIES)**

(Won) GARY LEWIS REP 12,142 100.00%

COUNTY	REP LEWIS
CHAMPAIGN	10,490
DOUGLAS	6
EDGAR	0
FORD	1,323
IROQUOIS	293
LIVINGSTON	2
McLEAN	4
PIATT	0
VERMILION	24



**REGIONAL SUPERINTENDENT OF SCHOOLS  
(CLARK, COLES, CUMBERLAND, DOUGLAS, EDGAR, MOULTRIE AND SHELBY COUNTIES)**

(Won)	KYLE THOMPSON	REP	12,809	63.70%
	MICHAEL N. SMITH	REP	7,299	36.30%

COUNTY	REP THOMPSON	REP SMITH
CHAMPAIGN	31	28
CHRISTIAN	56	56
CLARK	2,138	1,146
COLES	3,929	2,263
CRAWFORD	0	0
CUMBERLAND	1,252	829
DOUGLAS	1,997	953
EDGAR	835	494
EFFINGHAM	0	1
FAYETTE	38	23
JASPER	0	0
MACON	5	4
MOULTRIE	1,136	658
PIATT	109	61
SHELBY	1,283	783

**REGIONAL SUPERINTENDENT OF SCHOOLS  
(CLAY, CRAWFORD, JASPER, LAWRENCE AND RICHLAND COUNTIES)**

(Won) MONTE A. NEWLIN DEM 3,006 100.00%

COUNTY	DEM NEWLIN
CLARK	20
CLAY	444
CRAWFORD	787
CUMBERLAND	0
EFFINGHAM	0
JASPER	527
LAWRENCE	455
MARION	0
RICHLAND	758
WAYNE	15

**REGIONAL SUPERINTENDENT OF SCHOOLS  
(CLINTON, JEFFERSON, MARION AND WASHINGTON COUNTIES)**

(Won) RON DANIELS REP 10,683 100.00%

(Won) BRIAN P. GUTHRIE DEM 4,639 100.00%

COUNTY	REP DANIELS	DEM GUTHRIE
BOND	11	27
CLAY	0	0
CLINTON	3,427	963
FAYETTE	194	58
JEFFERSON	2,747	1,841
MARION	2,582	1,336
ST. CLAIR	0	0
WASHINGTON	1,722	414

**REGIONAL SUPERINTENDENT OF SCHOOLS  
(DeWITT, LIVINGSTON, LOGAN AND McLEAN COUNTIES)**

(Won)    MARK EUGENE JONTRY    REP    23,011    100.00%

COUNTY	REP JONTRY
DeWITT	1,530
FORD	183
IROQUOIS	1
KANKAKEE	9
LaSALLE	0
LIVINGSTON	4,619
LOGAN	3,367
MACON	4
McLEAN	12,601
MENARD	7
PIATT	195
SANGAMON	2
TAZEWELL	490
WOODFORD	3

**REGIONAL SUPERINTENDENT OF SCHOOLS**  
**(EDWARDS, GALLATIN, HAMILTON, HARDIN, POPE, SALINE, WABASH, WAYNE AND WHITE**  
**COUNTIES)**

(Won) ELIZABETH ("BETH") ..... DEM 4,242 100.00%  
RISTER

COUNTY	DEM RISTER
EDWARDS	118
FRANKLIN	3
GALLATIN	693
HAMILTON	493
HARDIN	224
JEFFERSON	4
LAWRENCE	0
POPE	181
RICHLAND	0
SALINE	1,154
WABASH	345
WAYNE	264
WHITE	746
WILLIAMSON	17

**REGIONAL SUPERINTENDENT OF SCHOOLS  
(FRANKLIN, JOHNSON, MASSAC AND WILLIAMSON COUNTIES)**

(Won) LORIE LAKSO LeQUATTE DEM 7,281 100.00%

COUNTY	DEM LeQUATTE
FRANKLIN	2,373
HAMILTON	1
JACKSON	0
JEFFERSON	1
JOHNSON	457
MASSAC	427
UNION	0
WILLIAMSON	4,022

**REGIONAL SUPERINTENDENT OF SCHOOLS  
(FULTON, HANCOCK, McDONOUGH AND SCHUYLER COUNTIES)**

(Won) JOHN MEIXNER REP 7,766 100.00%

COUNTY	REP MEIXNER
ADAMS	6
FULTON	1,491
HANCOCK	1,460
HENDERSON	52
KNOX	40
McDONOUGH	3,974
SCHUYLER	738
WARREN	5

**REGIONAL SUPERINTENDENT OF SCHOOLS  
(GRUNDY AND KENDALL COUNTIES)**

(Won) CHRISTOPHER D ..... REP 10,233 100.00%  
MEHOCHKO

COUNTY	REP MEHOCHKO
GRUNDY	3,815
KANE	51
KENDALL	5,983
WILL	384

**REGIONAL SUPERINTENDENT OF SCHOOLS  
(HENDERSON, KNOX, MERCER AND WARREN COUNTIES)**

(Won) JODI L. SCOTT ..... REP 5,393 100.00%

COUNTY	REP SCOTT
FULTON	73
HENDERSON	434
HENRY	11
KNOX	2,836
McDONOUGH	0
MERCER	699
PEORIA	3
ROCK ISLAND	10
STARK	0
WARREN	1,327

**REGIONAL SUPERINTENDENT OF SCHOOLS  
(IROQUOIS AND KANKAKEE COUNTIES)**

(Won) GREGG MURPHY REP 8,373 100.00%

COUNTY	REP MURPHY
FORD	7
GRUNDY	0
IROQUOIS	2,964
KANKAKEE	5,366
LIVINGSTON	35
WILL	1

**REGIONAL SUPERINTENDENT OF SCHOOLS  
(LaSALLE, MARSHALL AND PUTNAM COUNTIES)**

(Won) CHRISTOPHER B. DVORAK DEM 7,656 100.00%

COUNTY	DEM DVORAK
BUREAU	3
DeKALB	13
LaSALLE	6,773
LEE	1
MARSHALL	331
PUTNAM	535

**REGIONAL SUPERINTENDENT OF SCHOOLS  
(LEE, OGLE AND WHITESIDE COUNTIES)**

(Won)	ROBERT SONDGEROTH	REP	8,868	65.45%
	PAUL McMAHON	REP	4,681	34.55%

COUNTY	REP SONDGEROTH	REP McMAHON
BUREAU	5	4
DeKALB	3	1
HENRY	2	7
LEE	2,406	947
OGLE	2,864	2,064
ROCK ISLAND	16	10
STEPHENSON	90	103
WHITESIDE	3,453	1,518
WINNEBAGO	29	27

**REGIONAL SUPERINTENDENT OF SCHOOLS  
(MACON AND PIATT COUNTIES)**

(Won)	MATTHEW T. SNYDER	REP	9,947	100.00%
-------	-------------------	-----	-------	---------

COUNTY	REP SNYDER
CHAMPAIGN	52
CHRISTIAN	17
DeWITT	93
LOGAN	48
MACON	6,759
MOULTRIE	44
PIATT	2,822
SANGAMON	112



**REGIONAL SUPERINTENDENT OF SCHOOLS  
(MASON, TAZEWELL AND WOODFORD COUNTIES)**

(Won) PATRICK DURLEY REP 18,787 100.00%

COUNTY	REP DURLEY
LaSALLE	60
LIVINGSTON	4
LOGAN	21
MARSHALL	487
MASON	765
McLEAN	240
TAZEWELL	12,179
WOODFORD	5,031

**REGIONAL SUPERINTENDENT OF SCHOOLS  
(MENARD AND SANGAMON COUNTIES)**

(Won) JEFF VOSE REP 16,262 100.00%

COUNTY	REP VOSE
CASS	10
CHRISTIAN	28
LOGAN	4
MENARD	1,931
MONTGOMERY	8
MORGAN	8
SANGAMON	14,273

**REGIONAL SUPERINTENDENT OF SCHOOLS  
(MONROE AND RANDOLPH COUNTIES)**

(Won) KELTON DAVIS REP 3,693 100.00%

COUNTY	REP DAVIS
MONROE	2,275
PERRY	6
RANDOLPH	1,353
ST. CLAIR	59

**JUDGE OF THE APPELLATE COURT  
FOURTH JUDICIAL DISTRICT  
(To fill the vacancy of the Hon. M. Carol Pope)**

(Won) THOMAS M. HARRIS, JR. REP 101,530 100.00%

COUNTY	REP HARRIS, JR.
ADAMS	3,903
BROWN	397
CALHOUN	194
CASS	697
CHAMPAIGN	10,503
CLARK	2,899
COLES	5,105
CUMBERLAND	1,991
DeWITT	1,590
DOUGLAS	2,547
EDGAR	1,155
FORD	1,493
GREENE	787
JERSEY	1,401
LIVINGSTON	4,495
LOGAN	3,827
MACON	6,215
MACOUPIN	2,227
MASON	773
McLEAN	12,572
MENARD	1,820
MORGAN	3,935
MOULTRIE	1,557
PIATT	3,079
PIKE	1,371
SANGAMON	13,688
SCHUYLER	726
SCOTT	821
VERMILION	4,996
WOODFORD	4,766

**JUDGE OF THE APPELLATE COURT  
FOURTH JUDICIAL DISTRICT  
(To fill the vacancy of the Hon. Thomas R. Appleton)**

(Won)	PETE CAVANAGH	REP	9,910	99.78% W-I
	TIMOTHY FORMAN	REP	22	0.22% W-I

COUNTY	REP CAVANAGH	REP FORMAN
ADAMS	290	0
BROWN	3	0
CALHOUN	16	0
CASS	20	0
CHAMPAIGN	569	0
CLARK	22	0
COLES	100	0
CUMBERLAND	11	0
DeWITT	68	0
DOUGLAS	50	0
EDGAR	55	0
FORD	28	0
GREENE	76	0
JERSEY	86	0
LIVINGSTON	218	0
LOGAN	229	3
MACON	178	1
MACOUPIN	202	0
MASON	35	0
McLEAN	692	0
MENARD	181	0
MORGAN	789	0
MOULTRIE	53	0
PIATT	101	0
PIKE	109	0
SANGAMON	5,428	0
SCHUYLER	40	0
SCOTT	30	0
VERMILION	85	18
WOODFORD	146	0

**JUDGE OF THE APPELLATE COURT  
FIFTH JUDICIAL DISTRICT  
(To fill the vacancy of the Hon. Richard P. Goldenhersh)**

(Won)	DAVID K. OVERSTREET	REP	84,744	100.00%
<hr style="border-top: 1px dotted black;"/>				
(Won)	KEVIN T. HOERNER	DEM	69,967	100.00%
<hr style="border-top: 1px dotted black;"/>				

COUNTY	REP OVERSTREET	DEM HOERNER
ALEXANDER	144	794
BOND	1,352	828
CHRISTIAN	1,849	1,698
CLAY	1,712	415
CLINTON	3,315	925
CRAWFORD	2,513	730
EDWARDS	1,135	110
EFFINGHAM	3,596	995
FAYETTE	1,801	634
FRANKLIN	1,813	2,331
GALLATIN	190	584
HAMILTON	629	443
HARDIN	425	204
JACKSON	2,431	3,876
JASPER	1,155	479
JEFFERSON	2,802	1,823
JOHNSON	1,382	451
LAWRENCE	817	410
MADISON	15,705	17,396
MARION	2,562	1,311
MASSAC	1,815	416
MONROE	2,183	1,110
MONTGOMERY	2,696	1,379
PERRY	1,080	1,181
POPE	425	171
PULASKI	569	319
RANDOLPH	1,309	1,528
RICHLAND	2,196	709
SALINE	2,118	1,023
SHELBY	2,019	1,084

**JUDGE OF THE APPELLATE COURT  
FIFTH JUDICIAL DISTRICT  
(To fill the vacancy of the Hon. Richard P. Goldenhersh)**

COUNTY	REP OVERSTREET	DEM HOERNER
ST. CLAIR	9,652	18,186
UNION	1,253	1,018
WABASH	1,308	316
WASHINGTON	1,682	418
WAYNE	2,531	264
WHITE	1,221	697
WILLIAMSON	3,359	3,711

**JUDGE OF THE CIRCUIT COURT  
COOK COUNTY JUDICIAL CIRCUIT  
(To fill the vacancy of the Hon. Eileen Mary Brewer)**

(Won)	KATHRYN MALONEY VAHEY	DEM	277,361	43.67%
	ORAN F. WHITING	DEM	224,272	35.31%
	JOHN MAHER	DEM	133,546	21.02%

COUNTY	DEM VAHEY	DEM WHITING	DEM MAHER
COOK	277,361	224,272	133,546

**JUDGE OF THE CIRCUIT COURT  
COOK COUNTY JUDICIAL CIRCUIT  
(To fill the vacancy of the Hon. Evelyn B. Clay)**

(Won)	KATHALEEN THERESA LANAHAN	DEM	236,834	37.36%
	JONATHAN CLARK GREEN	DEM	160,774	25.36%
	MICHAEL I. O'MALLEY	DEM	128,384	20.25%
	LORI ANN ROPER	DEM	107,915	17.02%

COUNTY	DEM LANAHAN	DEM GREEN	DEM O'MALLEY	DEM ROPER
COOK	236,834	160,774	128,384	107,915

**JUDGE OF THE CIRCUIT COURT  
COOK COUNTY JUDICIAL CIRCUIT  
(To fill the vacancy of the Hon. Deborah M. Dooling)**

(Won)	TOM SAM SIANIS	DEM	221,123	35.88%
	CORRI DIANE FETMAN	DEM	200,187	32.48%
	TIMOTHY JOHN LEEMING	DEM	194,949	31.63%

COUNTY	DEM SIANIS	DEM FETMAN	DEM LEEMING
COOK	221,123	200,187	194,949

**JUDGE OF THE CIRCUIT COURT  
COOK COUNTY JUDICIAL CIRCUIT  
(To fill the vacancy of the Hon. Lynn M. Egan)**

(Won) ROSA MARIA SILVA DEM 580,452 100.00%

COUNTY	DEM SILVA
COOK	580,452

**JUDGE OF THE CIRCUIT COURT  
COOK COUNTY JUDICIAL CIRCUIT  
(To fill the vacancy of the Hon. Laurence J. Dunford)**

(Won) THOMAS F. McGUIRE DEM 549,208 100.00%

COUNTY	DEM McGUIRE
COOK	549,208

**JUDGE OF THE CIRCUIT COURT  
COOK COUNTY JUDICIAL CIRCUIT  
(To fill the vacancy of the Hon. Thomas E. Flanagan)**

(Won) PRESTON JONES JR. DEM 293,194 47.28%  
 AMANDA MOIRA DEM 160,770 25.93%  
 PILLSBURY  
 KEELY PATRICIA HILLISON DEM 98,116 15.82%  
 IOANA SALAJANU DEM 67,982 10.96%

COUNTY	DEM JONES JR.	DEM PILLSBURY	DEM HILLISON	DEM SALAJANU
COOK	293,194	160,770	98,116	67,982



**JUDGE OF THE CIRCUIT COURT  
COOK COUNTY JUDICIAL CIRCUIT  
(To fill the vacancy of the Hon. Russell W. Hartigan)**

(Won)	CECILIA ANNE HORAN	DEM	479,188	78.30%
	KEITH L. SPENCE	DEM	132,775	21.70%

COUNTY	DEM HORAN	DEM SPENCE
COOK	479,188	132,775

**JUDGE OF THE CIRCUIT COURT  
COOK COUNTY JUDICIAL CIRCUIT  
(To fill the vacancy of the Hon. Michelle D. Jordan)**

(Won)	CLARE JOYCE QUISH	DEM	395,475	64.81%
	JERRY BARRIDO	DEM	134,083	21.97%
	PATRICK DANKWA JOHN	DEM	80,670	13.22%

COUNTY	DEM QUISH	DEM BARRIDO	DEM JOHN
COOK	395,475	134,083	80,670

**JUDGE OF THE CIRCUIT COURT  
COOK COUNTY JUDICIAL CIRCUIT  
(To fill the vacancy of the Hon. Sheila McGinnis)**

(Won)	PETER MICHAEL GONZALEZ	DEM	307,769	50.79%
	BRIAN TERRENCE SEXTON	DEM	183,569	30.30%
	BRADLEY R. TROWBRIDGE	DEM	114,585	18.91%

COUNTY	DEM GONZALEZ	DEM SEXTON	DEM TROWBRIDGE
COOK	307,769	183,569	114,585

**JUDGE OF THE CIRCUIT COURT  
COOK COUNTY JUDICIAL CIRCUIT  
(To fill the vacancy of the Hon. J. Prendergast Rooney)**

(Won)	JACK HAGERTY	DEM	355,710	58.02%
	MABLE TAYLOR	DEM	257,345	41.98%

COUNTY	DEM HAGERTY	DEM TAYLOR
COOK	355,710	257,345

**JUDGE OF THE CIRCUIT COURT  
COOK COUNTY JUDICIAL CIRCUIT  
FIRST SUBCIRCUIT  
(To fill the vacancy of the Hon. Orville E. Hambright, Jr.)**

(Won)	ERIKA ORR	DEM	24,175	52.83%
	LITRICIA PAYNE	DEM	21,589	47.17%

COUNTY	DEM ORR	DEM PAYNE
COOK	24,175	21,589

**JUDGE OF THE CIRCUIT COURT  
COOK COUNTY JUDICIAL CIRCUIT  
SECOND SUBCIRCUIT  
(To fill the vacancy of the Hon. Bertina E. Lampkin)**

(Won)	TIANA ELLIS BLAKELY	DEM	28,705	63.21%
	FREDRICK H. BATES	DEM	16,704	36.79%

COUNTY	DEM BLAKELY	DEM BATES
COOK	28,705	16,704

**JUDGE OF THE CIRCUIT COURT  
COOK COUNTY JUDICIAL CIRCUIT  
SECOND SUBCIRCUIT  
(To fill the vacancy of the Hon. Marjorie C. Laws)**

(Won)	ADRIENNE ELAINE DAVIS	DEM	28,004	61.51%
	WILLIAM H. LAWS	DEM	17,524	38.49%

COUNTY	DEM DAVIS	DEM LAWS
COOK	28,004	17,524

**JUDGE OF THE CIRCUIT COURT  
COOK COUNTY JUDICIAL CIRCUIT  
SECOND SUBCIRCUIT  
(To fill the vacancy of the Hon. James L. Rhodes)**

(Won)	TOYA T. HARVEY	DEM	26,395	57.80%
	TIESHA L SMITH	DEM	19,271	42.20%

COUNTY	DEM HARVEY	DEM SMITH
COOK	26,395	19,271

**JUDGE OF THE CIRCUIT COURT  
COOK COUNTY JUDICIAL CIRCUIT  
SECOND SUBCIRCUIT  
(To fill the vacancy of the Hon. John D. Turner, Jr.)**

(Won)	IESHIA GRAY	DEM	24,584	54.63%
	TRAVIS RICHARDSON	DEM	20,415	45.37%

COUNTY	DEM GRAY	DEM RICHARDSON
COOK	24,584	20,415

**JUDGE OF THE CIRCUIT COURT  
COOK COUNTY JUDICIAL CIRCUIT  
SECOND SUBCIRCUIT  
(To fill the vacancy of the Hon. Camille E. Willis)**

(Won)	DEBRA A. SEATON	DEM	27,133	59.30%
	SHEREE D. HENRY	DEM	14,404	31.48%
	UBI O'NEAL	DEM	4,222	9.23%

COUNTY	DEM SEATON	DEM HENRY	DEM O'NEAL
COOK	27,133	14,404	4,222

**JUDGE OF THE CIRCUIT COURT  
COOK COUNTY JUDICIAL CIRCUIT  
SECOND SUBCIRCUIT  
(To fill the vacancy of the Hon. Valarie Turner)**

(Won)	ARTHUR WESLEY WILLIS	DEM	24,516	55.93%
	DEVLIN SCHOOP	DEM	19,315	44.07%

COUNTY	DEM WILLIS	DEM SCHOOP
COOK	24,516	19,315

**JUDGE OF THE CIRCUIT COURT  
COOK COUNTY JUDICIAL CIRCUIT  
THIRD SUBCIRCUIT  
(To fill the vacancy of the Hon. Maureen F. Delehanty)**

(Won)	KEVIN PATRICK	DEM	20,267	37.19%
	CUNNINGHAM			
	PATRICK THOMAS	DEM	18,152	33.31%
	STANTON			
	MICHAEL HAYES	DEM	16,070	29.49%

COUNTY	DEM CUNNINGHAM	DEM STANTON	DEM HAYES
COOK	20,267	18,152	16,070

**JUDGE OF THE CIRCUIT COURT  
COOK COUNTY JUDICIAL CIRCUIT  
FOURTH SUBCIRCUIT  
(To fill the vacancy of the Hon. Thomas M. Davy)**

(Won)	DAVID R. NAVARRO	DEM	22,485	55.93%
	CAROLINE JAMIESON	DEM	17,718	44.07%
	GOLDEN			

COUNTY	DEM NAVARRO	DEM GOLDEN
COOK	22,485	17,718

**JUDGE OF THE CIRCUIT COURT  
COOK COUNTY JUDICIAL CIRCUIT  
FOURTH SUBCIRCUIT  
(To fill the vacancy of the Hon. James G. Riley)**

(Won)	ELIZABETH CIACCIA-LEZZA	DEM	13,787	34.89%
	JOHN ANDREW O'MEARA	DEM	13,024	32.96%
	MARTIN D. REGGI	DEM	7,000	17.71%
	DANNY COLLINS	DEM	5,709	14.45%

COUNTY	DEM CIACCIA-LEZZA	DEM O'MEARA	DEM REGGI	DEM COLLINS
COOK	13,787	13,024	7,000	5,709

**JUDGE OF THE CIRCUIT COURT  
COOK COUNTY JUDICIAL CIRCUIT  
FIFTH SUBCIRCUIT  
(To fill the vacancy of the Hon. Patricia Banks)**

(Won)	H YVONNE COLEMAN	DEM	12,388	33.04%
	GWENDOLYN D. ANDERSON	DEM	8,657	23.09%
	RHONDA SALLEE	DEM	8,527	22.74%
	GINO BETTS	DEM	7,921	21.13%

COUNTY	DEM COLEMAN	DEM ANDERSON	DEM SALLEE	DEM BETTS
COOK	12,388	8,657	8,527	7,921

**JUDGE OF THE CIRCUIT COURT  
COOK COUNTY JUDICIAL CIRCUIT  
FIFTH SUBCIRCUIT  
(To fill the vacancy of the Hon. Rickey Jones)**

(Won)	MARIAN EMILY PERKINS	DEM	13,562	36.64%
	JENETIA MARSHALL	DEM	11,742	31.73%
	DAVID L. KELLY	DEM	11,706	31.63%

COUNTY	DEM PERKINS	DEM MARSHALL	DEM KELLY
COOK	13,562	11,742	11,706

**JUDGE OF THE CIRCUIT COURT  
COOK COUNTY JUDICIAL CIRCUIT  
FIFTH SUBCIRCUIT  
(To fill the vacancy of the Hon. Edward Washington, II)**

(Won)	ROBERT HARRIS	DEM	20,951	56.56%
	SHAY TYRONE ALLEN	DEM	9,715	26.23%
	MARY ALICE MELCHOR	DEM	6,377	17.22%

COUNTY	DEM HARRIS	DEM ALLEN	DEM MELCHOR
COOK	20,951	9,715	6,377

**JUDGE OF THE CIRCUIT COURT  
COOK COUNTY JUDICIAL CIRCUIT  
SIXTH SUBCIRCUIT  
(To fill the vacancy of the Hon. Gloria Chevere)**

(Won)	KENT DELGADO	DEM	21,025	54.70%
	DAVID C. HERRERA	DEM	11,474	29.85%
	SEAN PATRICK KELLY	DEM	5,937	15.45%

COUNTY	DEM DELGADO	DEM HERRERA	DEM KELLY
COOK	21,025	11,474	5,937

**JUDGE OF THE CIRCUIT COURT  
COOK COUNTY JUDICIAL CIRCUIT  
SIXTH SUBCIRCUIT  
(To fill the vacancy of the Hon. Richard C. Cooke)**

(Won)	ANDREA MICHELLE WEBBER	DEM	18,667	48.49%
	CHARLES "CHARLIE" BEACH	DEM	12,025	31.24%
	EDWARD J. UNDERHILL	DEM	7,802	20.27%

COUNTY	DEM WEBBER	DEM BEACH	DEM UNDERHILL
COOK	18,667	12,025	7,802

**JUDGE OF THE CIRCUIT COURT  
COOK COUNTY JUDICIAL CIRCUIT  
SIXTH SUBCIRCUIT  
(To fill the vacancy of the Hon. Robert Lopez Cepero)**

(Won)	LINDA PEREZ	DEM	20,560	52.92%
	STEPHANIE K. MILLER	DEM	18,292	47.08%

COUNTY	DEM PEREZ	DEM MILLER
COOK	20,560	18,292

**JUDGE OF THE CIRCUIT COURT  
COOK COUNTY JUDICIAL CIRCUIT  
EIGHTH SUBCIRCUIT  
(To fill the vacancy of the Hon. Candace J. Fabri)**

(Won)	JAMES "JAMIE" SHAPIRO	DEM	26,423	45.65%
	ROBIN DENISE SHOFFNER	DEM	15,381	26.57%
	BONNIE C. McGRATH	DEM	9,325	16.11%
	JOHN CHRISTOPHER BENSON	DEM	4,057	7.01%
	STEPHEN J. FELDMAN	DEM	2,693	4.65%

COUNTY	DEM SHAPIRO	DEM SHOFFNER	DEM McGRATH	DEM BENSON	DEM FELDMAN
COOK	26,423	15,381	9,325	4,057	2,693

**JUDGE OF THE CIRCUIT COURT  
COOK COUNTY JUDICIAL CIRCUIT  
EIGHTH SUBCIRCUIT  
(To fill the vacancy of the Hon. Laura C. Liu)**

(Won)	LINDSAY HUGE	DEM	21,907	38.16%
	MICHAEL A. FORTI	DEM	18,676	32.53%
	ATHENA A. FARMAKIS	DEM	14,831	25.84%
	CYRUS HOSSEINI	DEM	1,992	3.47%

COUNTY	DEM HUGE	DEM FORTI	DEM FARMAKIS	DEM HOSSEINI
COOK	21,907	18,676	14,831	1,992

**JUDGE OF THE CIRCUIT COURT  
COOK COUNTY JUDICIAL CIRCUIT  
EIGHTH SUBCIRCUIT  
(To fill the vacancy of the Hon. Sheryl A. Pethers)**

(Won)	JEANNE MARIE WRENN	DEM	25,046	43.84%
	MYRON "MIKE" MACKOFF	DEM	19,848	34.75%
	RISHI AGRAWAL	DEM	12,230	21.41%

COUNTY	DEM WRENN	DEM MACKOFF	DEM AGRAWAL
COOK	25,046	19,848	12,230

**JUDGE OF THE CIRCUIT COURT  
COOK COUNTY JUDICIAL CIRCUIT  
TENTH SUBCIRCUIT  
(To fill the vacancy of the Hon. Eileen O'Neill Burke)**

(Won)	STEPHANIE SALTOUROS	DEM	25,415	57.12%
	LORRAINE MURPHY	DEM	12,877	28.94%
	GWYN E. WARD BROWN	DEM	6,203	13.94%

COUNTY	DEM SALTOUROS	DEM MURPHY	DEM BROWN
COOK	25,415	12,877	6,203



**JUDGE OF THE CIRCUIT COURT  
COOK COUNTY JUDICIAL CIRCUIT  
TENTH SUBCIRCUIT  
(To fill the vacancy of the Hon. Donald J. Suriano)**

(Won)	COLLEEN REARDON DALY	DEM	23,557	51.10%
	GERALD CLEARY	DEM	7,709	16.72%
	NOREEN PATRICIA CONNOLLY	DEM	6,091	13.21%
	JILL ROSE QUINN	DEM	5,335	11.57%
	THOMAS J. GABRYSZEWSKI	DEM	3,408	7.39%

COUNTY	DEM DALY	DEM CLEARY	DEM CONNOLLY	DEM QUINN	DEM GABRYSZEWSKI
COOK	23,557	7,709	6,091	5,335	3,408

**JUDGE OF THE CIRCUIT COURT  
COOK COUNTY JUDICIAL CIRCUIT  
ELEVENTH SUBCIRCUIT  
(To fill the vacancy of the Hon. Kathleen G. Kennedy)**

(Won)	JOANNE F. ROSADO	DEM	28,507	69.15%
	SCOTT J. FRANKEL	DEM	12,719	30.85%

COUNTY	DEM ROSADO	DEM FRANKEL
COOK	28,507	12,719

**JUDGE OF THE CIRCUIT COURT  
COOK COUNTY JUDICIAL CIRCUIT  
TWELFTH SUBCIRCUIT  
(To fill the vacancy of the Hon. William O. Maki)**

(Won)	DAVID STUDENROTH	REP	12,562	67.33%
	ALAN M JACOB	REP	6,095	32.67%
(Won)	JOEL CHUPACK	DEM	16,735	49.45%
	CARMINE TROMBETTA	DEM	10,815	31.96%
	THOMAS RAYMOND	DEM	6,291	18.59%
	MOLITOR			

COUNTY	REP STUDENROTH	REP JACOB	DEM CHUPACK	DEM TROMBETTA	DEM MOLITOR
COOK	12,562	6,095	16,735	10,815	6,291

**JUDGE OF THE CIRCUIT COURT  
COOK COUNTY JUDICIAL CIRCUIT  
THIRTEENTH SUBCIRCUIT  
(To fill the vacancy of the Hon. Clayton J. Crane)**

(Won)	GARY WILLIAM SEYRING	REP	10,987	58.31%
	SUSANNE GROEBNER	REP	7,856	41.69%
(Won)	KETKI "KAY" STEFFEN	DEM	25,762	100.00%

COUNTY	REP SEYRING	REP GROEBNER	DEM STEFFEN
COOK	10,987	7,856	25,762

**JUDGE OF THE CIRCUIT COURT  
COOK COUNTY JUDICIAL CIRCUIT  
THIRTEENTH SUBCIRCUIT  
(To fill the vacancy of the Hon. Jeffrey Lawrence)**

(Won)	DANIEL PATRICK	REP	13,780	72.55%
	FITZGERALD			
	MICHAEL PERRY GERBER	REP	5,213	27.45%
(Won)	SHANNON P. O'MALLEY	DEM	25,189	100.00%

COUNTY	REP FITZGERALD	REP GERBER	DEM O'MALLEY
COOK	13,780	5,213	25,189

**JUDGE OF THE CIRCUIT COURT  
COOK COUNTY JUDICIAL CIRCUIT  
THIRTEENTH SUBCIRCUIT  
(To fill the vacancy of the Hon. Ann O'Donnell)**

(Won)	CHRISTINE SVENSON	REP	17,196	100.00%
<hr style="border-top: 1px dotted black;"/>				
(Won)	SAMUEL J. BETAR III	DEM	25,513	100.00%
<hr style="border-top: 1px dotted black;"/>				

COUNTY	REP SVENSON	DEM BETAR III
COOK	17,196	25,513

**JUDGE OF THE CIRCUIT COURT  
COOK COUNTY JUDICIAL CIRCUIT  
FOURTEENTH SUBCIRCUIT  
(To fill the vacancy of the Hon. Rodolfo Garcia)**

(Won)	BEATRIZ A. FRAUSTO-SANDOVAL	DEM	15,523	57.87%
	MARINA E. AMMENDOLA	DEM	11,303	42.13%
<hr style="border-top: 1px dotted black;"/>				

COUNTY	DEM FRAUSTO-SANDOVA	DEM AMMENDOLA
COOK	15,523	11,303

**JUDGE OF THE CIRCUIT COURT  
COOK COUNTY JUDICIAL CIRCUIT  
FIFTEENTH SUBCIRCUIT  
(To fill the vacancy of the Hon. George Scully, Jr.)**

(Won)	MICHAEL B. BARRETT	DEM	28,836	58.75%
	ASHONTA RICE-AKIWOWO	DEM	20,247	41.25%
<hr style="border-top: 1px dotted black;"/>				

COUNTY	DEM BARRETT	DEM RICE-AKIWOWO
COOK	28,836	20,247

**JUDGE OF THE CIRCUIT COURT  
COOK COUNTY JUDICIAL CIRCUIT  
FIFTEENTH SUBCIRCUIT  
(To fill the vacancy of the Hon. Frank G. Zelezinski)**

(Won)	KARLA MARIE FIAONI	REP	13,514	100.00%
(Won)	SCOTT McKENNA	DEM	24,590	52.58%
	ANTHONY C. SWANAGAN	DEM	22,177	47.42%

COUNTY	REP FIAONI	DEM McKENNA	DEM SWANAGAN
COOK	13,514	24,590	22,177

**JUDGE OF THE CIRCUIT COURT  
FIRST JUDICIAL CIRCUIT  
(To fill the vacancy of the Hon. James R. Moore)**

(Won)	CAREY C. GILL	REP	13,247	100.00%
<hr style="border-top: 1px dotted black;"/>				
(Won)	JASON A. OLSON	DEM	11,908	100.00%
<hr style="border-top: 1px dotted black;"/>				

COUNTY	REP GILL	DEM OLSON
ALEXANDER	143	790
JACKSON	2,455	3,881
JOHNSON	1,396	453
MASSAC	1,768	406
POPE	415	178
PULASKI	594	315
SALINE	1,994	1,144
UNION	1,202	1,014
WILLIAMSON	3,280	3,727

**JUDGE OF THE CIRCUIT COURT  
FIRST JUDICIAL CIRCUIT  
(To fill the vacancy of the Hon. Mark H. Clarke)**

(Won)	AMANDA BYASSEE GOTT	REP	13,601	100.00%
<hr style="border-top: 1px dotted black;"/>				
(Won)	TYLER R. EDMONDS	DEM	12,086	100.00%
<hr style="border-top: 1px dotted black;"/>				

COUNTY	REP GOTT	DEM EDMONDS
ALEXANDER	138	847
JACKSON	2,427	3,959
JOHNSON	1,362	461
MASSAC	1,821	405
POPE	426	170
PULASKI	617	318
SALINE	2,144	1,044
UNION	1,248	1,209
WILLIAMSON	3,418	3,673

**JUDGE OF THE CIRCUIT COURT  
FIRST JUDICIAL CIRCUIT  
WILLIAMSON COUNTY  
(To fill the vacancy of the Hon. Carolyn B. Smoot)**

(Won)	JOHN W. SANDERS	REP	3,470	100.00%
<hr style="border-top: 1px dotted black;"/>				
(Won)	E. RYAN HALL	DEM	3,713	100.00%
<hr style="border-top: 1px dotted black;"/>				

COUNTY	REP SANDERS	DEM HALL
WILLIAMSON	3,470	3,713

**JUDGE OF THE CIRCUIT COURT  
FIRST JUDICIAL CIRCUIT  
WILLIAMSON COUNTY  
(To fill the vacancy of the Hon. Phillip G. Palmer, Sr.)**

(Won)	STEPHEN R GREEN	REP	3,370	100.00%
<hr style="border-top: 1px dotted black;"/>				
(Won)	DAVID W. LAWLER	DEM	3,061	61.98%
<hr style="border-top: 1px dotted black;"/>				
	PHILLIP G. PALMER, JR.	DEM	1,878	38.02%
<hr style="border-top: 1px dotted black;"/>				

COUNTY	REP GREEN	DEM LAWLER	DEM PALMER, JR.
WILLIAMSON	3,370	3,061	1,878

**JUDGE OF THE CIRCUIT COURT  
FIRST JUDICIAL CIRCUIT  
MASSAC COUNTY  
(To fill the vacancy of the Hon. Joseph Jay Jackson)**

(Won)	CORD ZACHARY WITTIG	REP	1,559	61.11%
<hr style="border-top: 1px dotted black;"/>				
	JOSEPH J. NEELY	REP	500	19.60%
<hr style="border-top: 1px dotted black;"/>				
	RICK W. ABELL	REP	492	19.29%
<hr style="border-top: 1px dotted black;"/>				
(Won)	PAUL F. HENRY	DEM	425	100.00%
<hr style="border-top: 1px dotted black;"/>				

COUNTY	REP WITTIG	REP NEELY	REP ABELL	DEM HENRY
MASSAC	1,559	500	492	425

**JUDGE OF THE CIRCUIT COURT  
FIRST JUDICIAL CIRCUIT  
JACKSON COUNTY  
(To fill the vacancy of the Hon. William G. Schwartz)**

(Won)	STEVEN M.J. BOST	REP	2,644	100.00%
<hr/>				
(Won)	CHRISTY W. SOLVERSON	DEM	3,680	72.87%
	BRIAN L. ROBERTS	DEM	1,370	27.13%
<hr/>				

COUNTY	REP BOST	DEM SOLVERSON	DEM ROBERTS
JACKSON	2,644	3,680	1,370

**JUDGE OF THE CIRCUIT COURT  
THIRD JUDICIAL CIRCUIT  
(To fill the vacancy of the Hon. Barbara Crowder)**

(Won)	MARK D. RABE	REP	16,989	100.00%
<hr/>				
(Won)	SARAH SMITH	DEM	19,058	100.00%
<hr/>				

COUNTY	REP RABE	DEM SMITH
BOND	1,345	849
MADISON	15,644	18,209

**JUDGE OF THE CIRCUIT COURT  
THIRD JUDICIAL CIRCUIT  
MADISON COUNTY  
(To fill the vacancy of the Hon. John B. Barberis, Jr.)**

(Won)	DAVID W. DUGAN	REP	15,828	100.00%
<hr/>				
(Won)	MARC PARKER	DEM	17,534	100.00%
<hr/>				

COUNTY	REP DUGAN	DEM PARKER
MADISON	15,828	17,534

**JUDGE OF THE CIRCUIT COURT  
THIRD JUDICIAL CIRCUIT  
BOND COUNTY  
(To fill the vacancy of the Hon. John Knight)**

(Won) CHRIS BAUER ..... DEM 934 100.00%

COUNTY	DEM BAUER
BOND	934

**JUDGE OF THE CIRCUIT COURT  
FOURTH JUDICIAL CIRCUIT  
SHELBY COUNTY  
(To fill the vacancy of the Hon. Allen F. Bennett)**

(Won) AMANDA S. ADE-HARLOW ..... REP 2,097 100.00%

(Won) GINA VONDERHEIDE ..... DEM 1,154 100.00%

COUNTY	REP ADE-HARLOW	DEM VONDERHEIDE
SHELBY	2,097	1,154

**JUDGE OF THE CIRCUIT COURT  
FIFTH JUDICIAL CIRCUIT  
(To fill the vacancy of the Hon. Claudia J. Anderson)**

(Won) CHARLES "CHARLIE" HALL ..... REP 15,898 100.00%

COUNTY	REP HALL
CLARK	2,809
COLES	4,981
CUMBERLAND	1,923
EDGAR	1,124
VERMILION	5,061



**JUDGE OF THE CIRCUIT COURT  
FIFTH JUDICIAL CIRCUIT  
COLES COUNTY  
(To fill the vacancy of the Hon. Teresa K. Righter)**

(Won) MARK E. BOVARD REP 5,144 100.00%

COUNTY	REP BOVARD
COLES	5,144

**JUDGE OF THE CIRCUIT COURT  
SIXTH JUDICIAL CIRCUIT  
(To fill the vacancy of the Hon. Arnold F. Blockman)**

(Won) ROGER B. WEBBER REP 25,782 100.00%

(Won) RAMONA SULLIVAN DEM 22,799 100.00%

COUNTY	REP WEBBER	DEM SULLIVAN
CHAMPAIGN	10,734	13,471
DeWITT	1,590	714
DOUGLAS	2,489	516
MACON	6,233	6,436
MOULTRIE	1,556	569
PIATT	3,180	1,093

**JUDGE OF THE CIRCUIT COURT  
SIXTH JUDICIAL CIRCUIT  
(To fill the vacancy of the Hon. Harry E. Clem)**

(Won)	RANDY ROSENBAUM	REP	16,356	59.81%
	SAMI ANDERSON	REP	10,989	40.19%
(Won)	CHAD BECKETT	DEM	22,658	100.00%

COUNTY	REP ROSENBAUM	REP ANDERSON	DEM BECKETT
CHAMPAIGN	7,500	4,324	13,434
DeWITT	979	681	721
DOUGLAS	1,251	1,364	519
MACON	3,949	2,560	6,332
MOULTRIE	855	756	557
PIATT	1,822	1,304	1,095

**JUDGE OF THE CIRCUIT COURT  
SIXTH JUDICIAL CIRCUIT  
MOULTRIE COUNTY  
(To fill the vacancy of the Hon. Dan L. Flannell)**

(Won)	JEREMY RICHEY	REP	1,308	63.37%
	BRADFORD A. RAU	REP	756	36.63%

COUNTY	REP RICHEY	REP RAU
MOULTRIE	1,308	756

**JUDGE OF THE CIRCUIT COURT  
EIGHTH JUDICIAL CIRCUIT  
(To fill the vacancy of the Hon. William O. Mays, Jr.)**

(Won) AMY LANNERD REP 9,799 100.00%

COUNTY	REP LANNERD
ADAMS	3,986
BROWN	376
CALHOUN	196
CASS	688
MASON	756
MENARD	1,790
PIKE	1,310
SCHUYLER	697

**JUDGE OF THE CIRCUIT COURT  
EIGHTH JUDICIAL CIRCUIT  
BROWN COUNTY  
(To fill the vacancy of the Hon. Diane M. Lagoski)**

(Won) JERRY J. HOOKER REP 450 100.00%

COUNTY	REP HOOKER
BROWN	450

**JUDGE OF THE CIRCUIT COURT  
EIGHTH JUDICIAL CIRCUIT  
CASS COUNTY  
(To fill the vacancy of the Hon. Bobby G. Hardwick)**

(Won) LUKE ALLEN THOMAS REP 675 100.00%

(Won) TIMOTHY J. "T.J." WESSEL DEM 752 100.00%

COUNTY	REP THOMAS	DEM WESSEL
CASS	675	752

**JUDGE OF THE CIRCUIT COURT  
NINTH JUDICIAL CIRCUIT  
FULTON COUNTY  
(To fill the vacancy of the Hon. William C. Davis)**

(Won) BRUCE C BEAL DEM 2,682 100.00%

COUNTY	DEM BEAL
FULTON	2,682

**JUDGE OF THE CIRCUIT COURT  
TENTH JUDICIAL CIRCUIT  
STARK COUNTY  
(To fill the vacancy of the Hon. Thomas A. Keith)**

(Won) BRUCE FEHRENBACHER REP 856 65.85%  
ROBERT H. RENNICK, JR. REP 444 34.15%

COUNTY	REP FEHRENBACHER	REP RENNICK, JR.
STARK	856	444

**JUDGE OF THE CIRCUIT COURT  
ELEVENTH JUDICIAL CIRCUIT  
McLEAN COUNTY  
(To fill the vacancy of the Hon. Kevin P. Fitzgerald)**

(Won) WILLIAM A. YODER REP 12,907 100.00%

COUNTY	REP YODER
McLEAN	12,907

**JUDGE OF THE CIRCUIT COURT  
TWELFTH JUDICIAL CIRCUIT  
(To fill the vacancy of the Hon. Daniel J. Rozak)**

(Won)	BEN BRAUN	REP	33,354	100.00%
(Won)	DAVID GARCIA	DEM	20,068	40.46%
	MOIRA K. DUNN	DEM	18,463	37.22%
	DANIEL O'CONNELL	DEM	11,068	22.31%

COUNTY	REP BRAUN	DEM GARCIA	DEM DUNN	DEM O'CONNELL
WILL	33,354	20,068	18,463	11,068

**JUDGE OF THE CIRCUIT COURT  
TWELFTH JUDICIAL CIRCUIT  
(To fill the vacancy of the Hon. Carla Alessio Policandriotes)**

(Won)	VICTORIA McKAY KENNISON	REP	33,119	100.00%
(Won)	VINCENT F. CORNELIUS	DEM	46,088	100.00%

COUNTY	REP KENNISON	DEM CORNELIUS
WILL	33,119	46,088

**JUDGE OF THE CIRCUIT COURT  
FOURTEENTH JUDICIAL CIRCUIT  
WHITESIDE COUNTY  
(To fill the vacancy of the Hon. John L. Hauptman)**

(Won)	TRISH JOYCE	DEM	3,002	100.00%
-------	-------------	-----	-------	---------

COUNTY	DEM JOYCE
WHITESIDE	3,002

**JUDGE OF THE CIRCUIT COURT  
FIFTEENTH JUDICIAL CIRCUIT  
LEE COUNTY  
(To fill the vacancy of the Hon. Ronald M. Jacobson)**

(Won) JACQUELYN D. ACKERT REP 3,376 100.00%

COUNTY	REP ACKERT
LEE	3,376

**JUDGE OF THE CIRCUIT COURT  
SIXTEENTH JUDICIAL CIRCUIT  
FIRST SUBCIRCUIT  
(To fill additional judgeship A)**

(Won) RENE CRUZ DEM 5,926 100.00%

COUNTY	DEM CRUZ
KANE	5,926

**JUDGE OF THE CIRCUIT COURT  
SIXTEENTH JUDICIAL CIRCUIT  
FOURTH SUBCIRCUIT  
(To fill additional judgeship A)**

(Won) CLINT HULL REP 10,023 100.00%

COUNTY	REP HULL
KANE	10,023

**JUDGE OF THE CIRCUIT COURT  
SIXTEENTH JUDICIAL CIRCUIT  
(To fill the vacancy of the Hon. David R. Akemann)**

(Won)	THOMAS M. ("TOM") HARTWELL	REP	11,980	42.99%
	ELIZABETH FLOOD	REP	11,936	42.83%
	DAVID P. KLIMENT	REP	3,950	14.17%
(Won)	MICHAEL J NOLAND	DEM	19,692	64.43%
	LARK COWART	DEM	10,871	35.57%

COUNTY	REP HARTWELL	REP FLOOD	REP KLIMENT	DEM NOLAND	DEM COWART
KANE	11,980	11,936	3,950	19,692	10,871

**JUDGE OF THE CIRCUIT COURT  
SEVENTEENTH JUDICIAL CIRCUIT  
(To fill the vacancy of the Hon. J. Edward Prochaska)**

(Won)	JOHN LOWRY	REP	25,318	100.00%
(Won)	ANN DEMPSEY	DEM	21,174	100.00%

COUNTY	REP LOWRY	DEM DEMPSEY
BOONE	3,975	2,357
WINNEBAGO	21,343	18,817

**JUDGE OF THE CIRCUIT COURT  
SEVENTEENTH JUDICIAL CIRCUIT  
(To fill the vacancy of the Hon. Rosemary Collins)**

(Won)	DONNA HONZEL	REP	24,948	100.00%
(Won)	JOSEPH P. "JOE" BRUSCATO	DEM	21,663	100.00%

COUNTY	REP HONZEL	DEM BRUSCATO
BOONE	3,961	2,400
WINNEBAGO	20,987	19,263

**JUDGE OF THE CIRCUIT COURT  
EIGHTEENTH JUDICIAL CIRCUIT  
(To fill the vacancy of the Hon. Blanche Hill Fawell)**

(Won)	KAREN M. WILSON	REP	59,377	100.00%
<hr/>				
(Won)	JEFFREY M. JACOBSON	DEM	26,594	41.38%
	DAVID STEVENS	DEM	26,362	41.02%
	RALEIGH D. KALBFLEISCH	DEM	11,306	17.59%

COUNTY	REP WILSON	DEM JACOBSON	DEM STEVENS	DEM KALBFLEISCH
DuPAGE	59,377	26,594	26,362	11,306

**JUDGE OF THE CIRCUIT COURT  
EIGHTEENTH JUDICIAL CIRCUIT  
(To fill the vacancy of the Hon. Kathryn E. Creswell)**

(Won)	JEFF MACKAY	REP	58,946	100.00%
<hr/>				
(Won)	LINDA E. DAVENPORT	DEM	67,238	100.00%

COUNTY	REP MACKAY	DEM DAVENPORT
DuPAGE	58,946	67,238

**JUDGE OF THE CIRCUIT COURT  
NINETEENTH JUDICIAL CIRCUIT  
(To fill the vacancy of the Hon. John T. Phillips)**

(Won)	CHRISTOPHER R. STRIDE	REP	32,365	100.00%
-------	-----------------------	-----	--------	---------

COUNTY	REP STRIDE
LAKE	32,365



**JUDGE OF THE CIRCUIT COURT  
NINETEENTH JUDICIAL CIRCUIT  
(To fill the vacancy of the Hon. Christopher C. Starck)**

(Won) CHRISTEN L. BISHOP REP 32,153 100.00%

COUNTY	REP BISHOP
LAKE	32,153

**JUDGE OF THE CIRCUIT COURT  
NINETEENTH JUDICIAL CIRCUIT  
FIRST SUBCIRCUIT  
(To fill the vacancy of the Hon. George Bridges)**

(Won) CHARLES "CHUCK" SMITH DEM 4,616 100.00%

COUNTY	DEM SMITH
LAKE	4,616

**JUDGE OF THE CIRCUIT COURT  
NINETEENTH JUDICIAL CIRCUIT  
FIFTH SUBCIRCUIT  
(To fill additional judgeship A)**

(Won) JOSEPH V. SALVI REP 8,121 100.00%

COUNTY	REP SALVI
LAKE	8,121

**JUDGE OF THE CIRCUIT COURT  
TWENTIETH JUDICIAL CIRCUIT  
ST. CLAIR. COUNTY  
(To fill the vacancy of the Hon. Robert P. LeChien)**

(Won)	LANINYA A. CASON	REP	9,208	100.00%
<hr style="border-top: 1px dotted black;"/>				
(Won)	CHRIS KOLKER	DEM	18,161	100.00%
<hr style="border-top: 1px dotted black;"/>				

COUNTY	REP CASON	DEM KOLKER
ST. CLAIR	9,208	18,161

**JUDGE OF THE CIRCUIT COURT  
TWENTIETH JUDICIAL CIRCUIT  
(To fill the vacancy of the Hon. Jan V. Fiss)**

(Won)	KATHERINE RUOCCO	REP	10,732	60.53%
	B. MARSHALL HILMES	REP	6,998	39.47%
<hr style="border-top: 1px dotted black;"/>				
(Won)	HEINZ RUDOLF	DEM	22,156	100.00%
<hr style="border-top: 1px dotted black;"/>				

COUNTY	REP RUOCCO	REP HILMES	DEM RUDOLF
MONROE	1,369	962	1,102
PERRY	617	496	1,167
RANDOLPH	727	715	1,518
ST. CLAIR	7,189	3,900	17,959
WASHINGTON	830	925	410

**JUDGE OF THE CIRCUIT COURT  
TWENTIETH JUDICIAL CIRCUIT  
(To fill the vacancy of the Hon. Vincent J. Lopinot)**

(Won)	PAUL J. EVANS	REP	15,730	100.00%
<hr/>				
(Won)	JOHN J. O'GARA	DEM	22,343	100.00%
<hr/>				

COUNTY	REP EVANS	DEM O'GARA
MONROE	2,184	1,120
PERRY	1,056	1,155
RANDOLPH	1,317	1,522
ST. CLAIR	9,512	18,135
WASHINGTON	1,661	411

**JUDGE OF THE CIRCUIT COURT  
TWENTY FIRST JUDICIAL CIRCUIT  
(To fill the vacancy of the Hon. Susan Sumner Tungate)**

(Won)	THOMAS W. CUNNINGTON	REP	8,845	100.00%
<hr/>				

COUNTY	REP CUNNINGTON
IROQUOIS	3,320
KANKAKEE	5,525

**JUDGE OF THE CIRCUIT COURT  
TWENTY SECOND JUDICIAL CIRCUIT  
(To fill the vacancy of the Hon. Maureen McIntyre)**

(Won)	ROBERT WILBRANDT	REP	8,928	36.94%
	DEMETRI PETE	REP	7,335	30.35%
	TSILIMIGRAS			
	MARY ELIZABETH	REP	6,091	25.20%
	McCLELLAN			
	RAY FLAVIN	REP	1,817	7.52%
<hr/>				

COUNTY	REP WILBRANDT	REP TSILIMIGRAS	REP McCLELLAN	REP FLAVIN
McHENRY	8,928	7,335	6,091	1,817

**JUDGE OF THE CIRCUIT COURT  
 TWENTY-SECOND JUDICIAL CIRCUIT  
 FIRST SUBCIRCUIT  
 (To fill the vacancy of the Hon. Charles P. Weech)**


(Won)	TIFFANY DAVIS	REP	4,249	56.43%
	JOEL BERG	REP	3,281	43.57%

COUNTY	REP DAVIS	REP BERG
McHENRY	4,249	3,281

IN WITNESS WHEREOF, We hereto set our hands and cause to be affixed the Seal of the State Board of Elections. Done at the City of Springfield, this 20<sup>th</sup> day of April, 2018.



WILLIAM J. CADIGAN, CHAIRMAN




JOHN R. KEITH, VICE CHAIRMAN



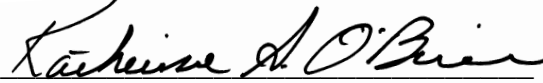
ANDREW K. CARRUTHERS, MEMBER



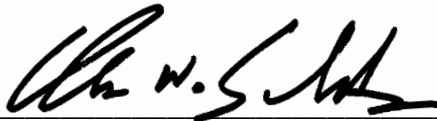
IAN K. LINNABARY, MEMBER



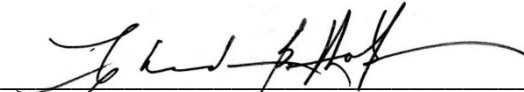
WILLIAM M. MCGUFFAGE, MEMBER



KATHERINE S. O'BRIEN, MEMBER



CHARLES W. SCHOLZ, MEMBER



CASANDRA B. WATSON, MEMBER



ATTEST:



STEVEN S. SANDVOSS, EXECUTIVE DIRECTOR