



# BANK LOAN REPORT | SUMMARY

Total Loan Applications

38.6K

MTD 4.3K MoM 6.9%

Total Funded Amount

\$435.8M

MTD \$54.0M MoM 13.0%

Total Amount Received

\$473.1M

MTD \$58.1M MoM 15.8%

Average Interest Rate

12.0%

MTD 12.4% MoM 3.5%

Average DTI

13.3%

MTD 13.7% MoM 2.7%

Summary

Overview

Details

State

All

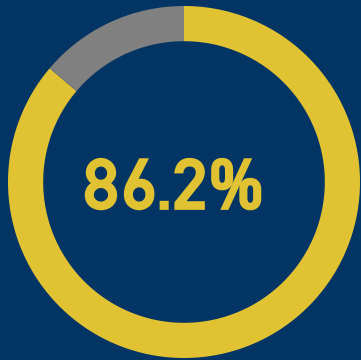
Grade

All

Purpose

All

## GOOD LOAN ISSUED



Good Loan Applications

33K

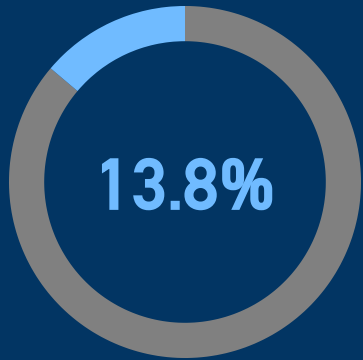
Good Loan Funded Amount

\$370.2M

Good Loan Amount Received

\$435.8M

## BAD LOAN ISSUED



Bad Loan Applications

5K

Bad Loan Funded Amount

\$65.5M

Bad Loan Amount Received

\$37.3M

## LOAN STATUS

loan_status	Total Loan Application	Total Funded Amount	Total Amount Received	MTD Funded Applications	MTD Total Amount Received	Avg Interest Rate	Avg DTI
Fully Paid	32145	\$351,358,350	\$411,586,256	\$41,302,025	\$47,815,851	11.64%	13.17
Current	1098	\$18,866,500	\$24,199,914	\$3,946,625	\$4,934,318	15.10%	14.72
Charged	5333	\$65,532,225	\$37,284,763	\$8,732,775	\$5,324,211	13.88%	14.00
Grand	38576	\$435,757,075	\$473,070,933	\$53,981,425	\$58,074,380	12.05%	13.33



# BANK LOAN REPORT | OVERVIEW

Summary

Overview

Details

Select Measure

Total Amount R... ▾

State

WI ▾

Grade

A ▾

Good Vs Bad

Bad Loan ▾

Total Loan Applications

2

MTD (Blank) MoM (Blank)

Total Funded Amount

\$12.3K

MTD (Blank) MoM (Blank)

Total Amount Received

\$4.1K

MTD (Blank) MoM (Blank)

Average Interest Rate

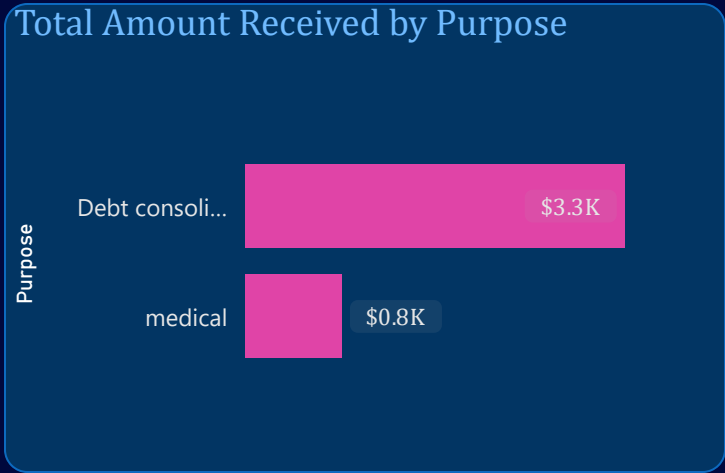
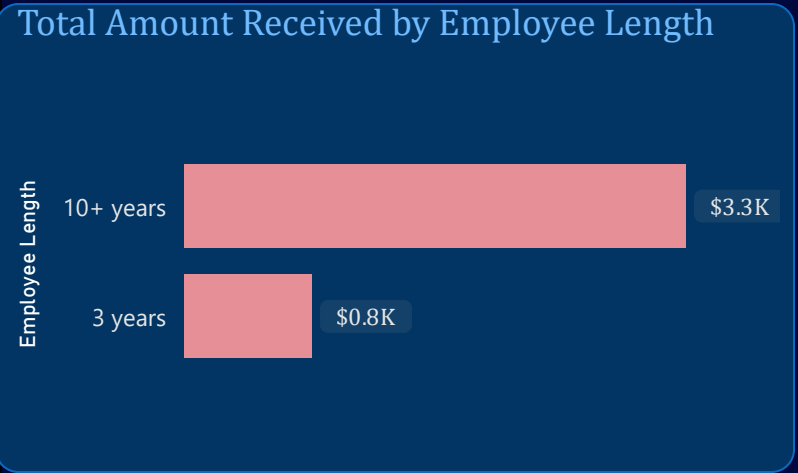
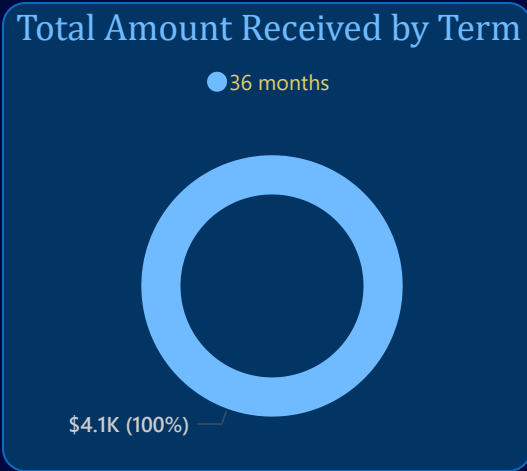
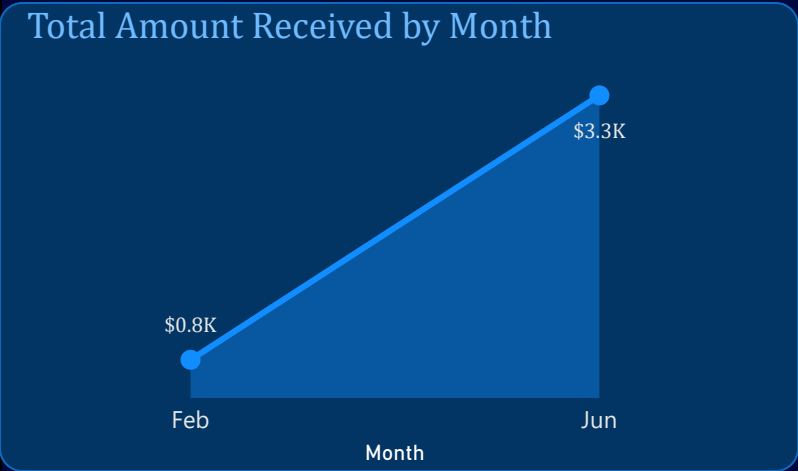
7.6%

MTD (Blank) MoM (Blank)

Average DTI

17.3%

MTD (Blank) MoM (Blank)





# BANK LOAN REPORT | DETAILS

Total Loan Applications

38.6K

MTD

4.3K

MoM

6.9%

Total Funded Amount

\$435.8M

MTD

\$54.0M

MoM

13.0%

Total Amount Received

\$473.1M

MTD

\$58.1M

MoM

15.8%

Average Interest Rate

12.0%

MTD

12.4%

MoM

3.5%

Average DTI

13.3%

MTD

13.7%

MoM

2.7%

Summary

Overview

Details

State

All

Grade

All

Good Vs Bad Loan

All

Id	Purpose	Home Ownership	Grage	Sub Grade	Issue Date	Funded Amount	Int Rate	Installments	Amount
65426	car	MORTGAGE	B	B1	Monday, August 09, 2021	\$4,000	0.11	131.22	
112245	car	RENT	A	A2	Wednesday, July 07, 2021	\$5,000	0.07	155.38	
120525	car	RENT	C	C3	Saturday, August 07, 2021	\$4,000	0.11	130.79	
126392	car	MORTGAGE	A	A4	Tuesday, September 07, 2021	\$10,000	0.08	313.67	
196380	car	RENT	A	A4	Friday, January 08, 2021	\$11,000	0.08	345.06	
206181	car	RENT	A	A1	Friday, January 08, 2021	\$3,500	0.07	108.27	
207910	car	MORTGAGE	A	A2	Friday, January 08, 2021	\$2,225	0.07	69.14	
211723	car	OWN	C	C2	Friday, January 08, 2021	\$8,000	0.11	262.26	
219000	car	RENT	B	B1	Friday, January 08, 2021	\$5,500	0.09	175.42	
219070	car	RENT	B	B5	Monday, February 08, 2021	\$6,000	0.10	194.91	
226154	car	MORTGAGE	E	E1	Friday, January 08, 2021	\$5,000	0.14	170.72	
243406	car	MORTGAGE	B	B2	Monday, February 08, 2021	\$6,000	0.10	192.93	
253727	car	OWN	A	A5	Monday, February 08, 2021	\$4,500	0.09	142.33	
253987	car	RENT	C	C1	Monday, February 08, 2021	\$3,000	0.11	98.26	
266282	car	MORTGAGE	B	B2	Monday, February 08, 2021	\$8,000	0.10	257.24	
269289	car	MORTGAGE	A	A5	Monday, March 08, 2021	\$10,000	0.09	316.28	
281384	car	RENT	C	C3	Monday, March 08, 2021	\$3,500	0.12	115.69	
290803	car	RENT	C	C2	Monday, March 08, 2021	\$3,000	0.11	98.70	
296489	car	MORTGAGE	B	B2	Monday, March 08, 2021	\$18,000	0.10	578.79	