

Patient Demographics

Total No. Patients

9216

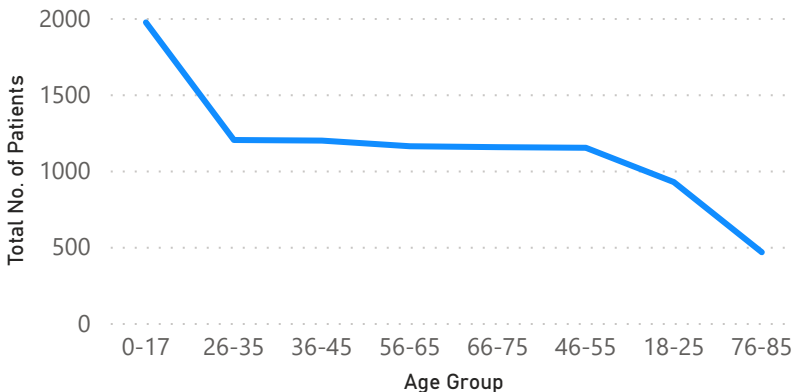
Avg. Wait Time in Minutes

35

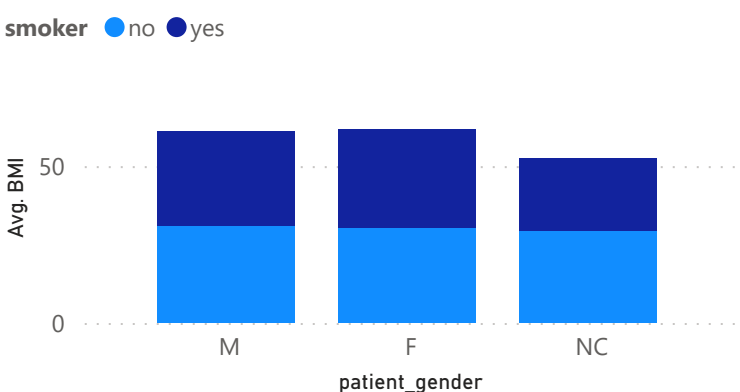
Patient ID

All

No. of Patients by Age Group



Avg. BMI by Gender and Smoker



(Blank)

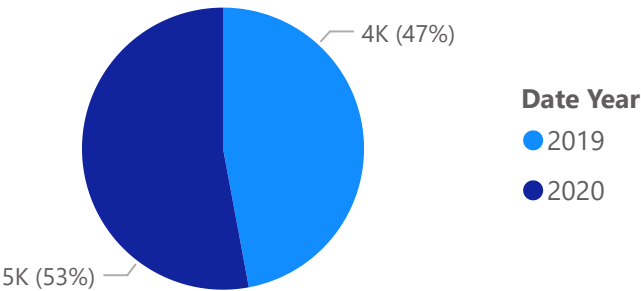
northwest

southwest

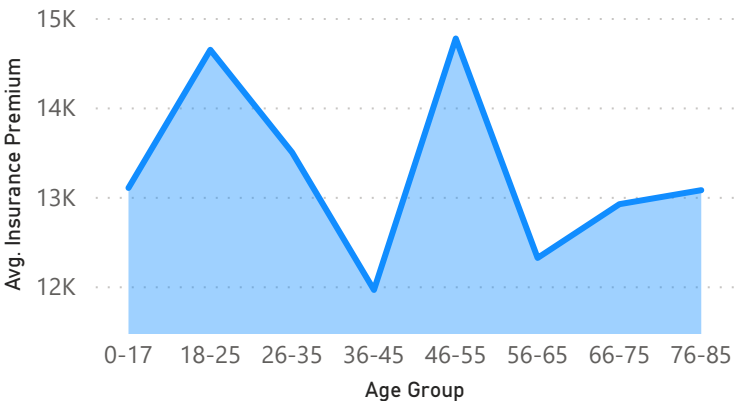
northeast

southeast

No. of Patient - YoY Trend



Yearly Avg. Insurance Premium by Age Group



Department_referral	F	M	NC	Total
Cardiology	5.56	4.76		5.14
Gastroenterology	5.90	5.67		5.80
General Practice	5.15	4.99	1.00	5.06
Neurology	5.79	4.86		5.28
None	4.85	5.06	3.67	4.95
Orthopedics	4.76	4.93	4.00	4.86
Total	4.96	5.03	3.20	4.99

Build visuals with your data

Select or drag fields from the **Data** pane onto the report canvas.

