

# WORKFORCE ANALYTICS DASHBOARD

Employee ID

All

Department

All

Total Employees

1470

Attrition Count

237

Active Employees

1233

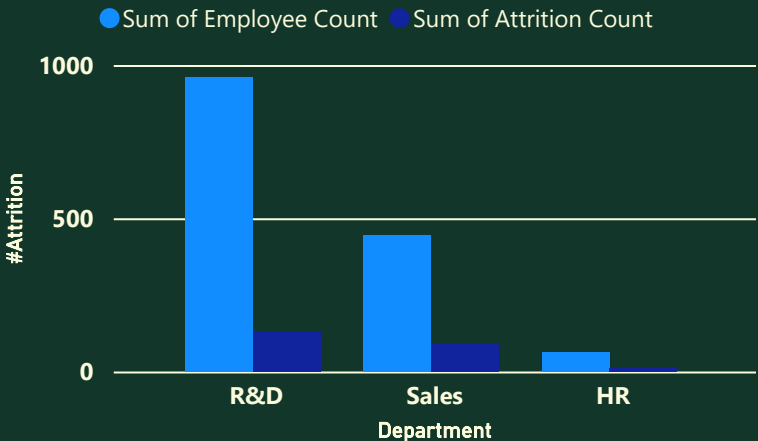
Attrition Rate

16%

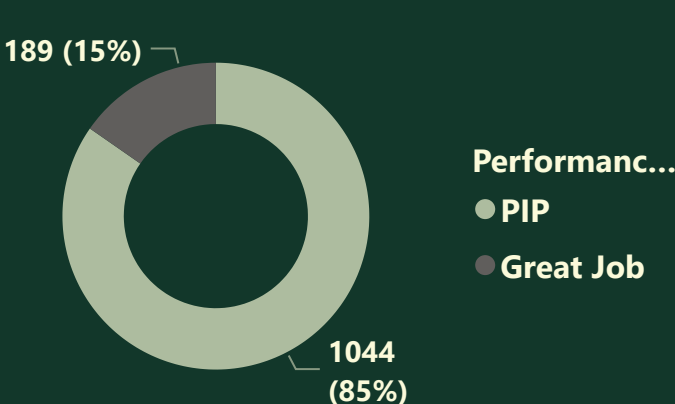
Average Age

37

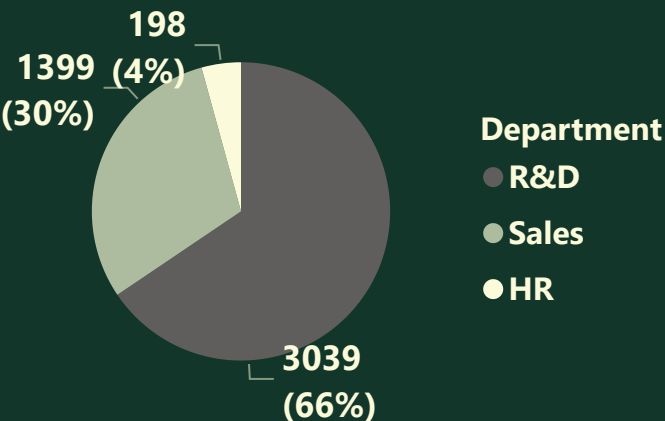
Attrition by Department



Performance Review - Active Employees



Performance by Department



Employees Tenure

200

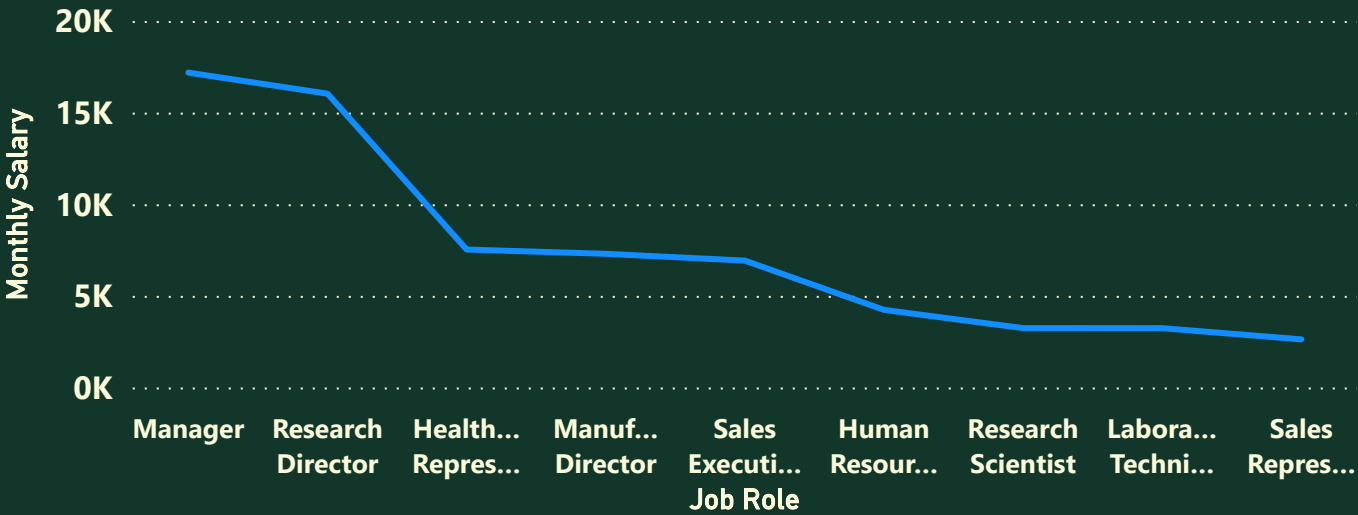
Employees Distribution by Generation

Gender ● Female ● Male

Gender & Marital Status

Gender ● Female ● Male

Average Monthly Income by Job Role



Training Hours



Job Satisfaction Rating

Job Role	1	2	3	4	Total
Sales Executive	53	45	73	98	269
Research Scientist	41	43	75	86	245
Laboratory Technician	36	40	54	67	197
Manufacturing Director	24	30	45	36	135
Healthcare Representative	24	17	42	39	122
Manager	20	19	26	32	97
Research Director	15	15	26	22	78
Sales Representative	5	11	18	16	50
Total	223	234	369	407	1233

Active Employees by Level of Education

