

CREDIT CARD CUSTOMER REPORT

Total Interest

7.98M

Revenue

56.52M

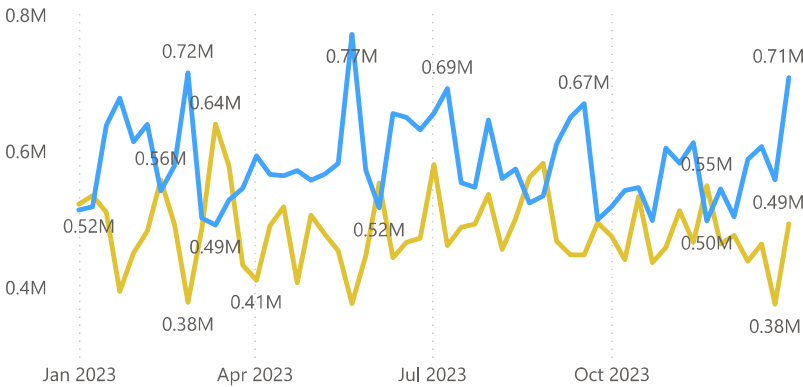
CSS

3.19

Total Income

1bn

Revenue vs Gender



Q4

Q3

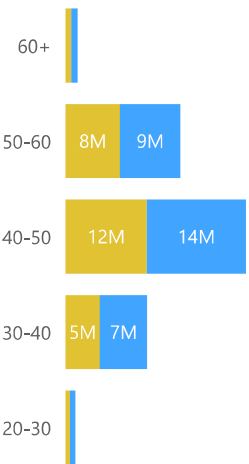
Q2

Q1

Week Start Date

All

Revenue by Age Group



M

30.93M

F

25.59M

Silver

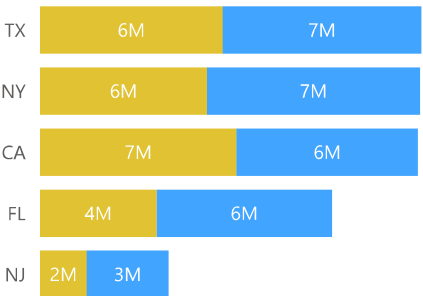
Gold

Blue


Platinum

customer_job	Sum of Revenue	Sum of total_trans_amt	Sum of income
White-collar	1,02,83,123.92	8359688	209548530
Selfemployed	85,42,826.40	6640301	152973219
Retirees	46,17,448.22	3689646	98294338
Govt	83,35,533.84	6701573	179608716
Businessman	1,76,97,472.01	14538883	377310350
Blue-collar	70,40,606.42	5602930	145779069
Total	5,65,17,010.81	45533021	1163514222

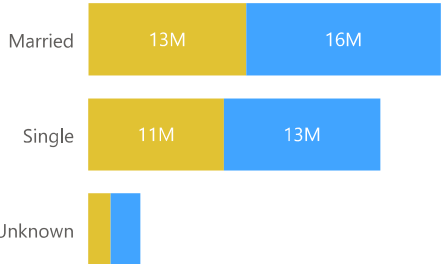
Top 5 States



Revenue by Marital Status



Revenue by Marital Status



Revenue by Education

