

# CREDIT CARD TRANSACTION REPORT

55M

Sum of Revenue

7.84M

Sum of interest\_earned

45M

Sum of total\_t...

656K

Sum of total\_tra...

card\_category Sum of Revenue Sum of total\_trans\_amt Sum of interest\_earned

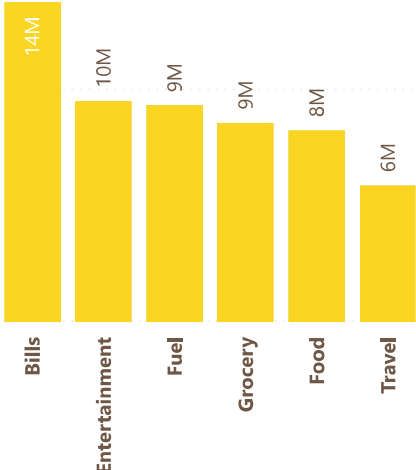
Blue 46139398 36957875 64,95,887.74

Gold 2454072 2024078 3,73,784.16

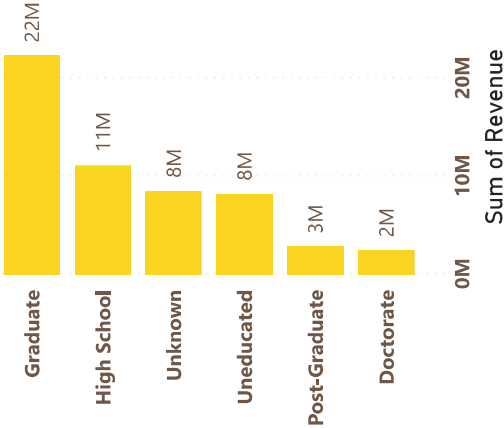
Platinum 1135608 953314 1,61,629.05

Total 55315410 44522013 78,43,382.23

Sum of Revenue by exp\_type



Sum of Revenue by education\_level



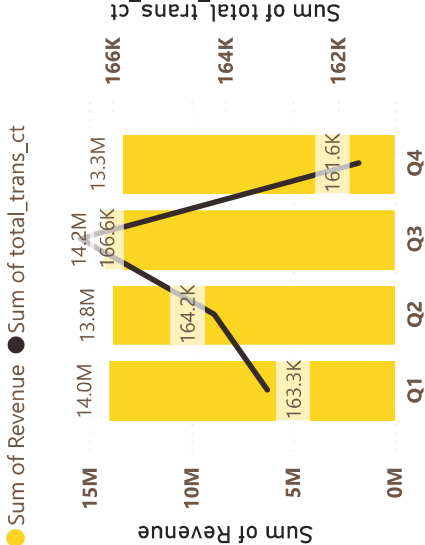
Q4

Q3

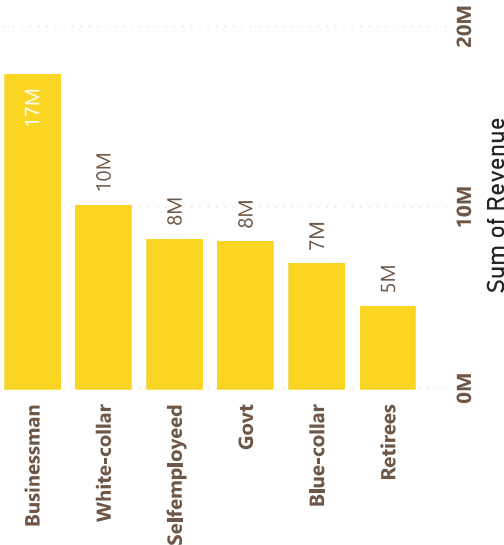
Q2

Q1

Qtr Revenue and Total Transaction Count



Sum of Revenue by customer\_job



week\_start\_date

All

Silver

Blue

Gold

Platinum

medium

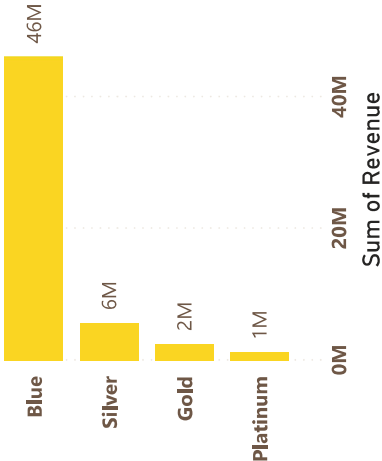
low

high

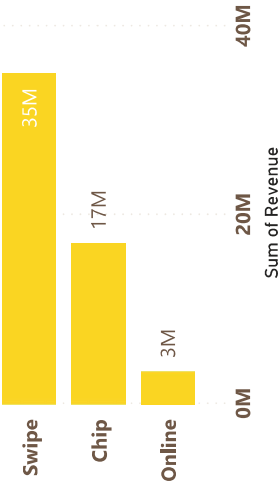
F

M

Sum of Revenue by card category



Sum of Revenue by usechip



# CREDIT CARD CUSTOMER REPORT

55M

Sum of Revenue

7.84M

Sum of interest\_ear...

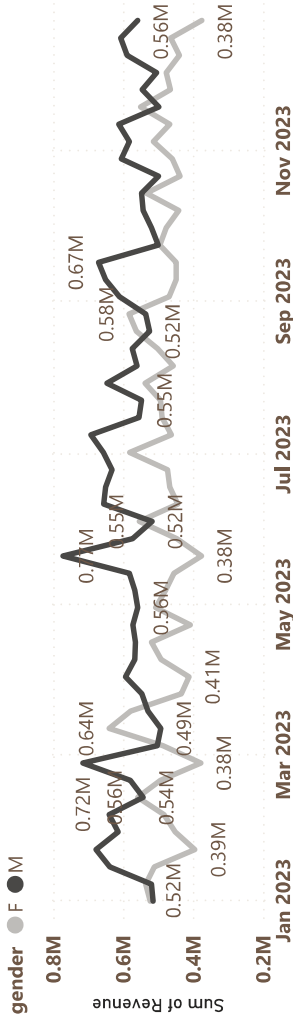
576M

Sum of income

3.19

Average of cust\_s...

Sum of Revenue by Year, Month, Day and gender



week\_start\_date

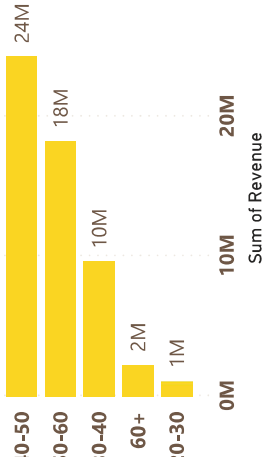
All

Silver Blue Gold Platinum

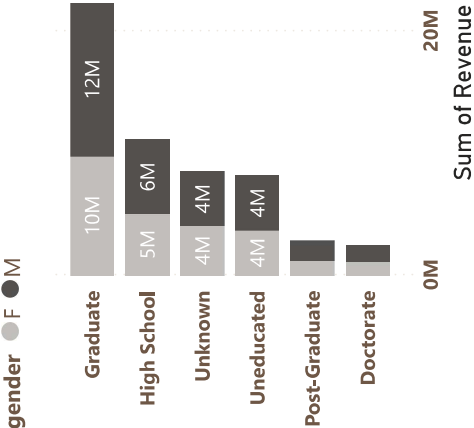
medium low high

F M

Sum of Revenue by Agegroup

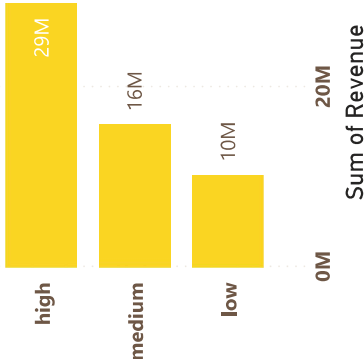


Sum of Revenue by education\_level and gender

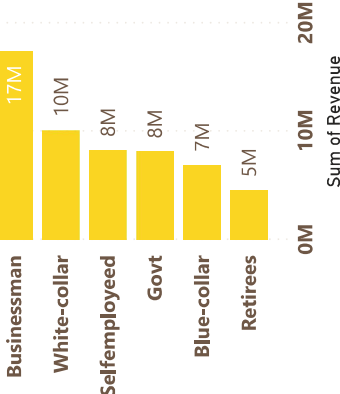


customer_job	Sum of Revenue	Sum of income
Blue-collar	6904279	72262158
Businessman	17387832	186959919
Govt	8111701	88773989
Retirees	4535184	48675030
Selfemployed	8261758	75313288
White-collar	10114656	103930055
Total	55315410	575914439

Sum of Revenue by IncomeGroup



Sum of Revenue by customer\_job



Sum of Revenue by state\_cd

