

ALTIQO Telecom Dashboard

CITY

All

MONTH

All

CLEAR

TOTAL REVENUE

3.19K

CHANGE AFTER 5G -0.50%

ARPU

\$1.8

CHANGE AFTER 5G 6.17%

MONTHLY ACTIVE USERS

843.53

CHANGE AFTER 5G -8.28%

UNSUBSCRIBED USERS

125.90

CHANGE AFTER 5G 23.50%



5G



REVENUE

city_name	Before 5G	After 5G	% REVENUE
Mumbai	244.40	245.15	0.31%
Kolkata	192.55	191.84	-0.37%
Delhi	196.38	190.82	-2.83%
Bangalore	168.67	169.94	0.75%
Chennai	150.13	146.24	-2.59%
Pune	129.64	130.12	0.37%
Hyderabad	118.63	117.10	-1.29%
Ahmedabad	94.49	92.58	-2.02%
Jaipur	70.09	70.78	0.98%

AVG REVENUE PERSON

city_name	ARPU Before 5G	ARPU After 5G	%ARPU
Pune	1.88	1.57	-16.64%
Kolkata	1.73	1.77	2.41%
Lucknow	1.94	1.85	-4.41%
Jaipur	1.83	1.89	3.22%
Hyderabad	1.84	1.91	3.63%
Delhi	1.69	1.95	14.79%
Gurgaon	1.73	1.99	14.87%
Raipur	1.71	2.04	18.96%
Mumbai	1.81	2.12	16.95%
Patna	1.79	2.13	18.59%

MONTHLY ACTIVE USERS

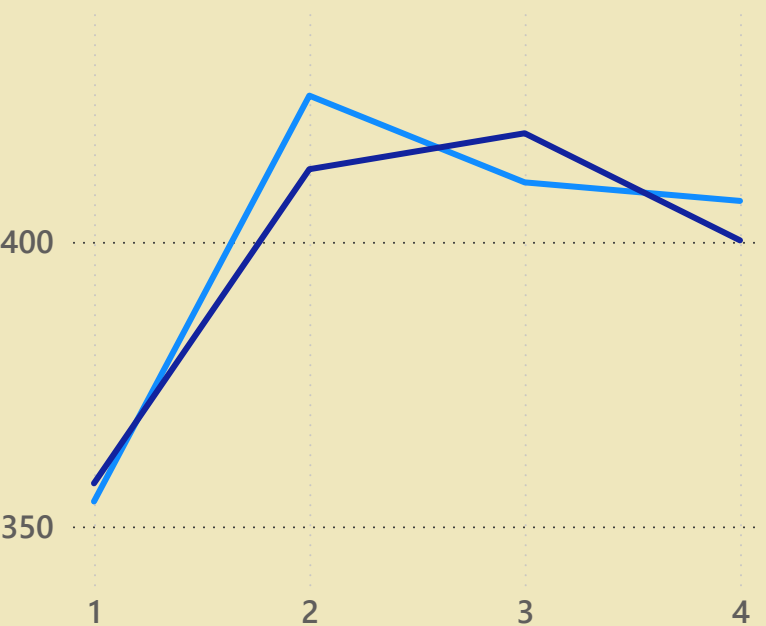
city_name	Before 5g	After 5g	%MONTH
Mumbai	125.34	107.35	-14.35%
Kolkata	104.31	99.36	-4.75%
Delhi	108.17	89.10	-17.63%
Pune	64.51	76.16	18.06%
Hyderabad	60.60	56.07	-7.48%
Jaipur	36.14	34.14	-5.53%
Lucknow	31.71	32.55	2.65%
Patna	25.45	21.35	-16.11%
Gurgaon	14.74	12.81	-13.09%
Raipur	8.58	7.15	-16.67%

UNSUBSCRIBED USERS

city_name	After 5G	Before 5G	%USERS
Lucknow	3.06	1.72	77.91%
Pune	6.74	4.34	55.30%
Jaipur	3.40	2.23	52.47%
Hyderabad	5.33	3.86	38.08%
Kolkata	8.86	6.93	27.85%
Delhi	8.98	7.70	16.62%
Gurgaon	1.02	0.91	12.09%
Raipur	0.63	0.57	10.53%
Patna	1.89	1.71	10.53%
Mumbai	8.37	9.58	12.63%

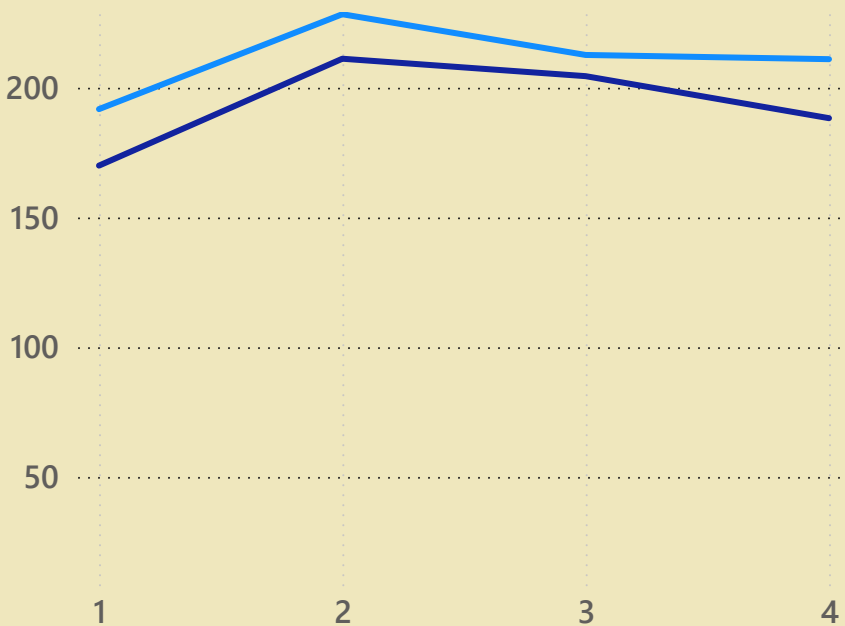
TOTAL REVENUE

TotalRevenueBefore5G TotalRevenueAfter5G



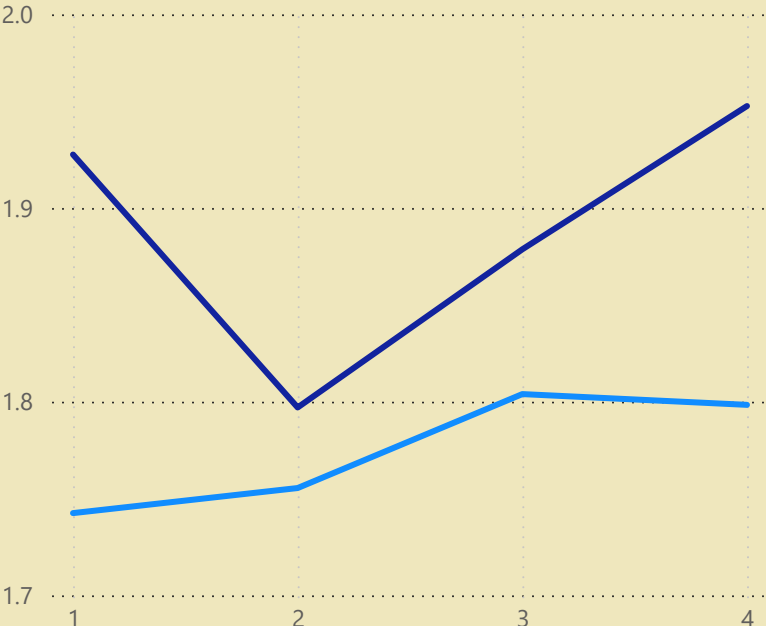
MONTHLY ACTIVE USERS

monthly active_users_before 5g monthly active_users_After 5g



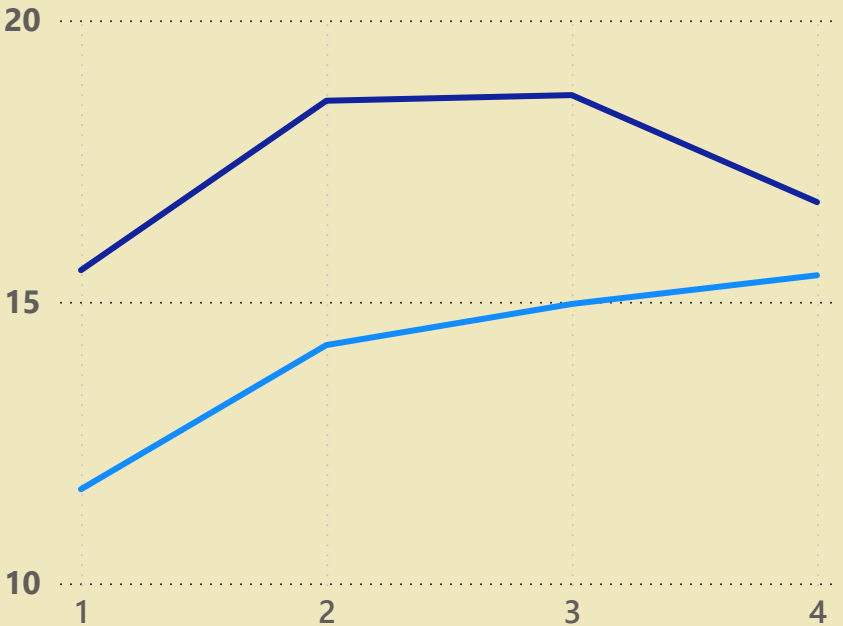
AVERAGE REVENUE PER PERSON

ARPU Before 5G ARPU After 5G



UNSUBSCRIBED USERS

Unsubscribed users Before 5G Unsubscribed users After 5G



ALTIQO Telecom Dashboard

CITY

All

MONTH

All

CLEAR

PLAN REVENUE

1.95K

ARPU

\$1.8

CHANGE AFTER 5G 6.17%

MONTHLY ACTIVE USERS

843.53

CHANGE AFTER 5G -8.28%

UNSUBSCRIBED USERS

125.90

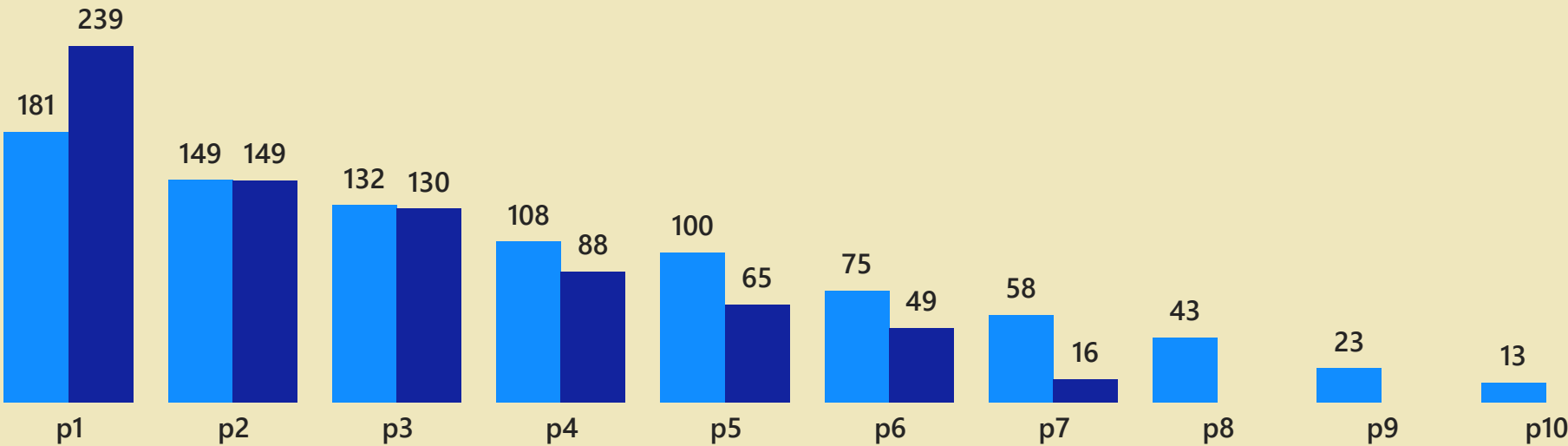
CHANGE AFTER 5G 23.50%

PLAN

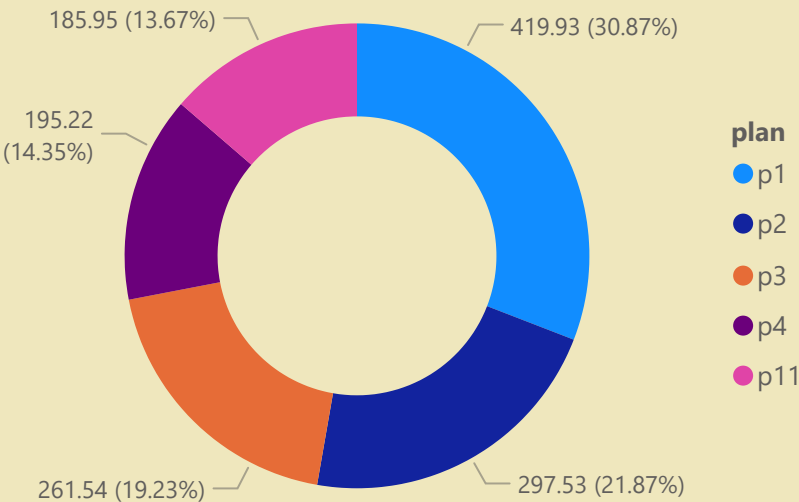
plan	description	revenue
p6	Xstream Mobile Data Pack: 15GB Data 28 days	124.37
p11	Ultra Fast Mega Pack (3GB / Day Combo For 80 days)	185.95
p12	Ultra Duo Data Pack (1.8GB / Day Combo For 55 days)	116.13
p2	Super Saviour Pack (1.5 GB / Day Combo For 56 days)	297.53
p1	Smart Recharge Pack (2 GB / Day Combo For 3 months)	419.93
p5	Rs. 99 Full Talktime Combo Pack	165.61
p13	Mini Ultra Saver Pack (750 MB/Day for 28 Days)	31.45
p4	Mini Data Saver Pack (500 MB/ Day) Valid: 20 Days	195.22
p3	Elite saver Pack (1 GB/ Day) Valid: 28 Days	261.54
p8	Daily Saviour (1 GB / Day) validity: 1 Day	43.43
p9	Combo TopUp: 14.95 Talktime and 300 MB data	22.68
p10	Big Combo Pack (6 GB / Day) validity: 3 Days	13.11

TOTAL REVENUE

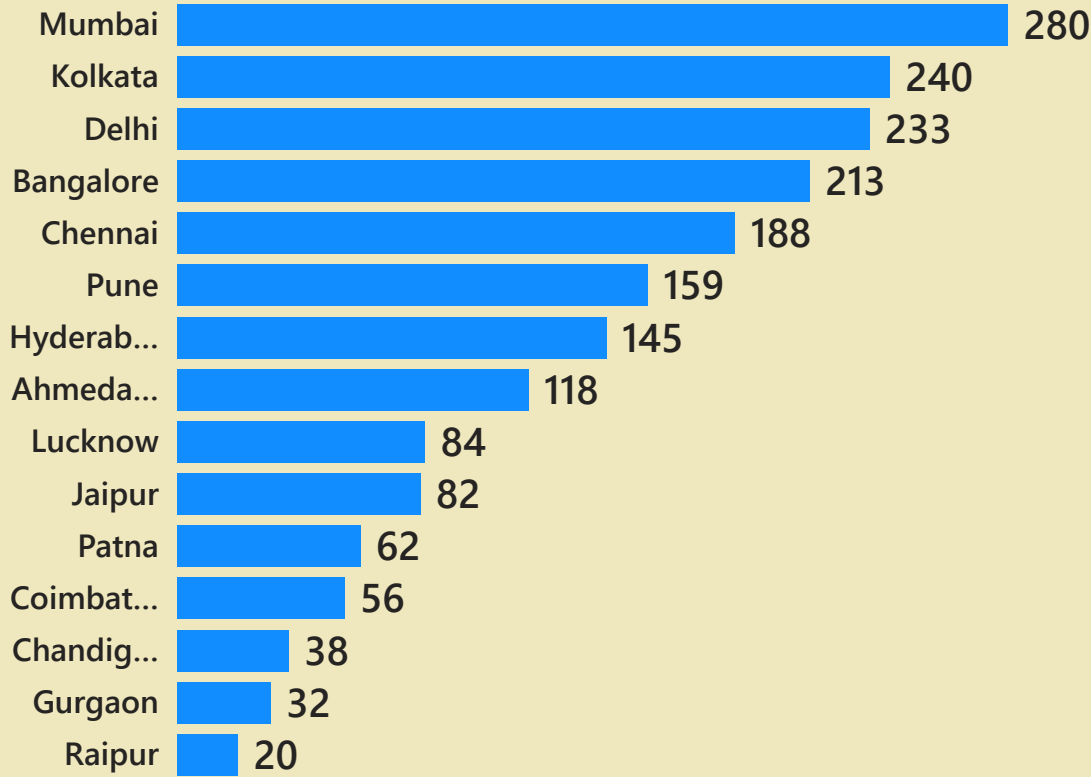
sum_before_5G sum_after5G



TOP 5 PLAN



PLAN REVENUE BY CITY



ALTIQO Telecom Dashboard

CITY

All

MONTH

All

CLEAR

TOTAL REVENUE

3.19K

CHANGE AFTER 5G -0.50%

ARPU

\$1.8

CHANGE AFTER 5G 6.17%

MONTHLY ACTIVE USERS

843.53

CHANGE AFTER 5G -8.28%

UNSUBSCRIBED USERS

125.90

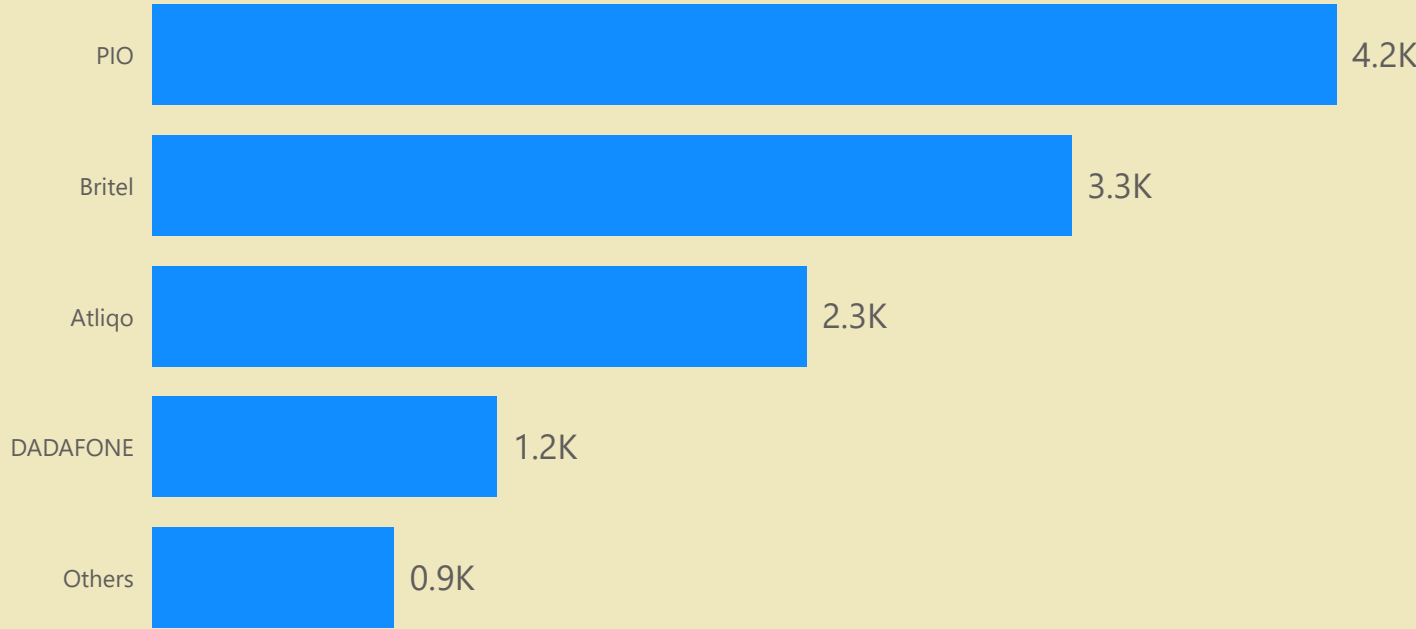
CHANGE AFTER 5G 23.50%



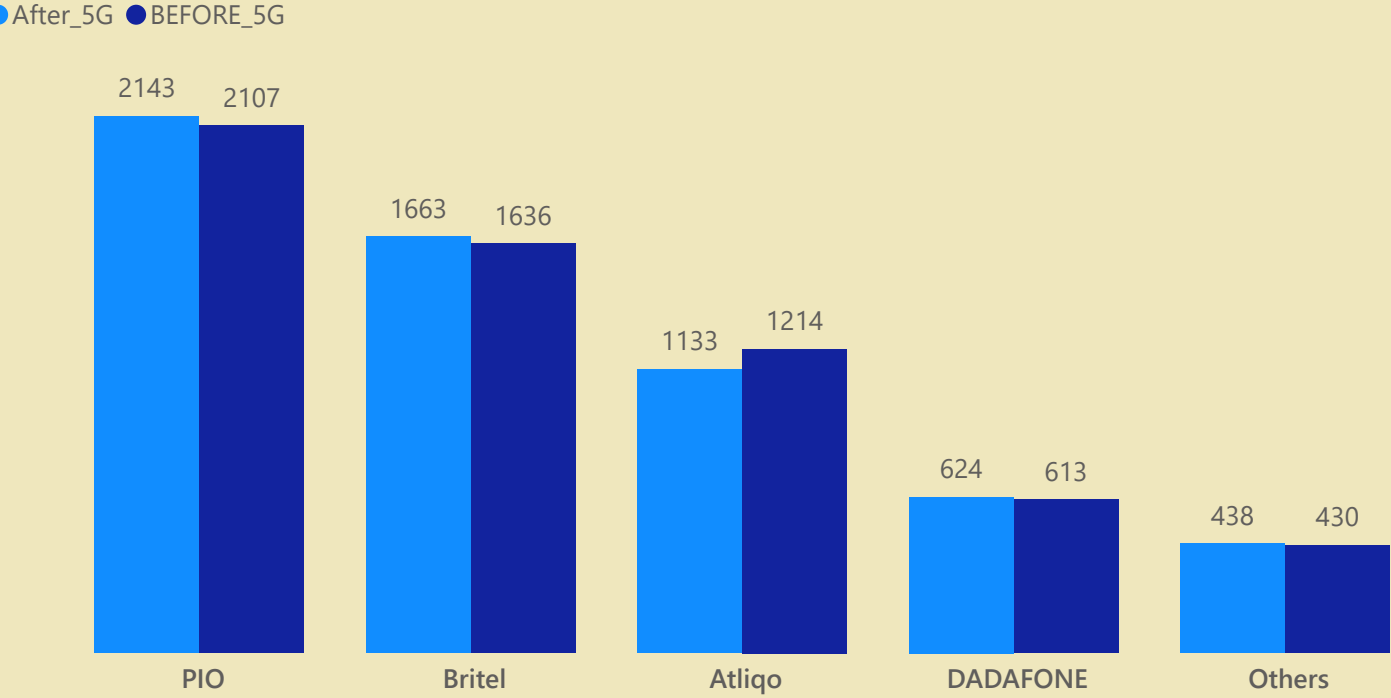
5G



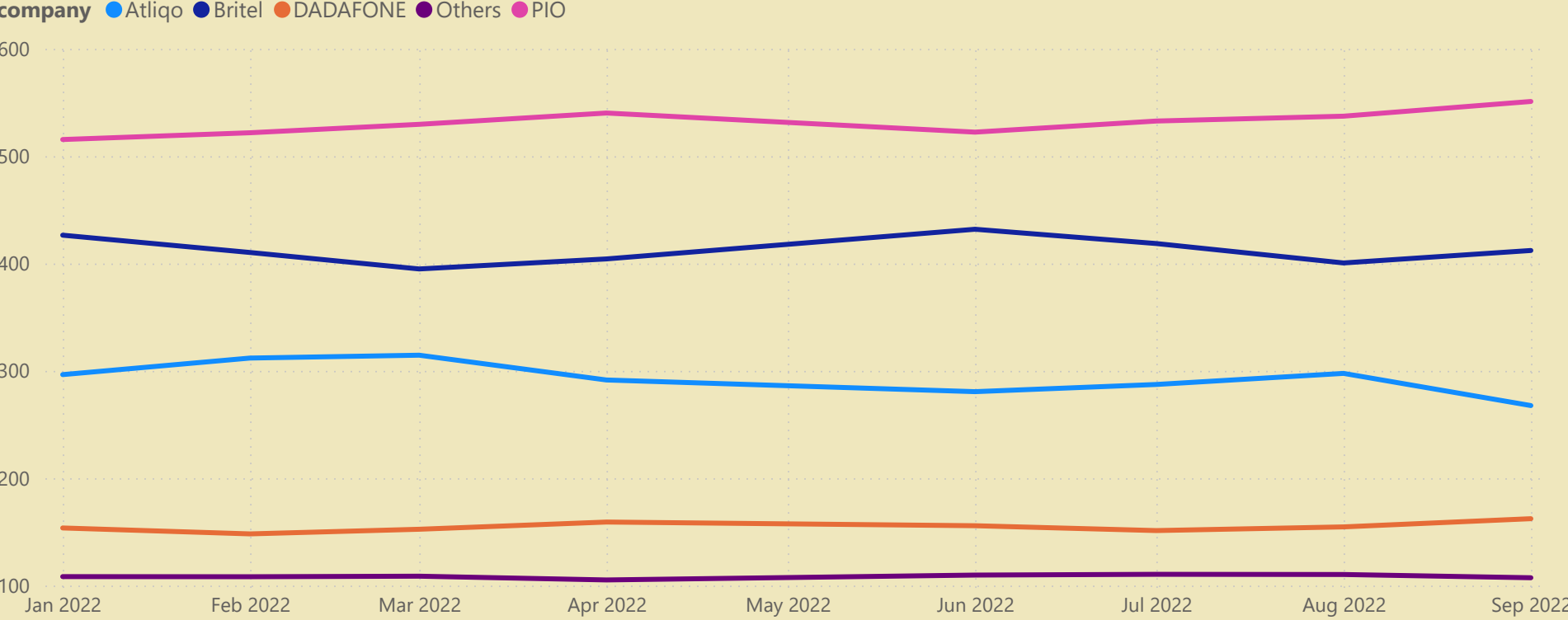
TOTAL MARKET SHARE



MARKET SHARE BY PLAN



MARKET SHARE BY DATE



MARKET SHARE BY CITY

