

# blinkit

India 's Last Miinute

## FILTER PANNEL

Outlet Location Ty...

All

Outlet Size

All

Item Identifier

All

CLEAR

\$1.20M

TOTAL SALES



\$141

AVG SALES



8523

NO OF ITEM



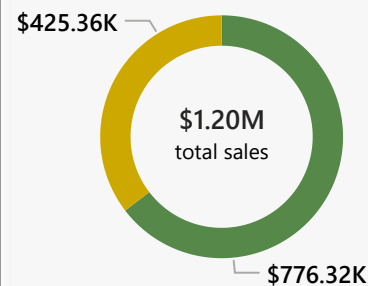
3.9

average rating



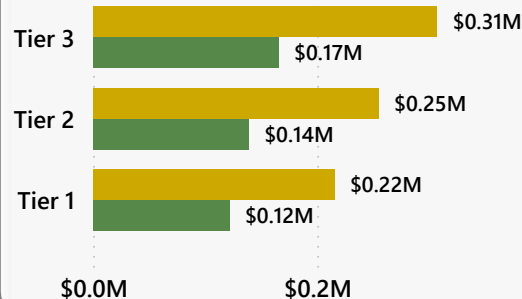
## FAT CONTENT

Item ... ● Low Fat ● Regular

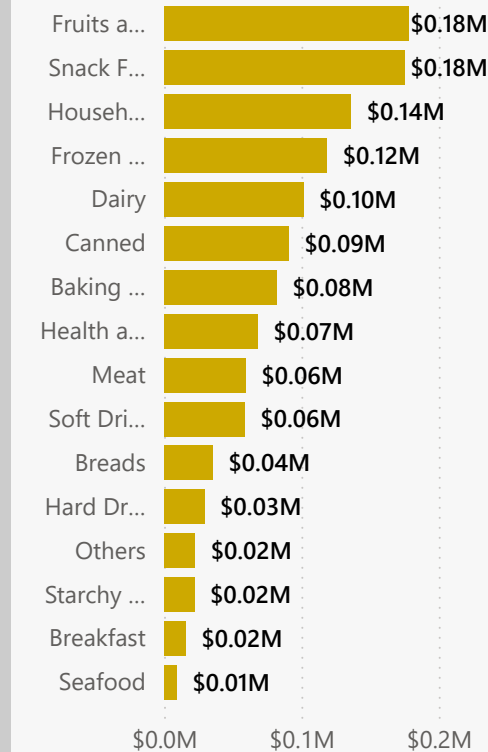


## FAT BY OUTLET

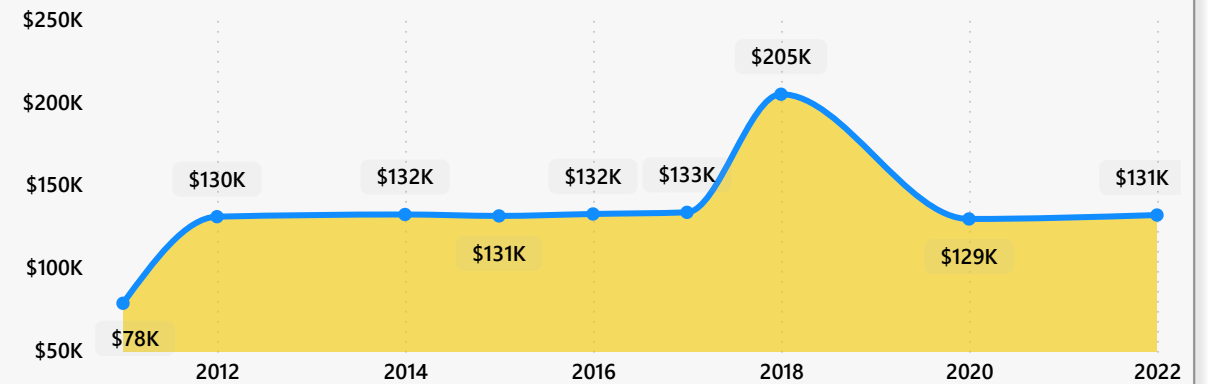
● Low Fat ● Regular



## ITEM TYPE

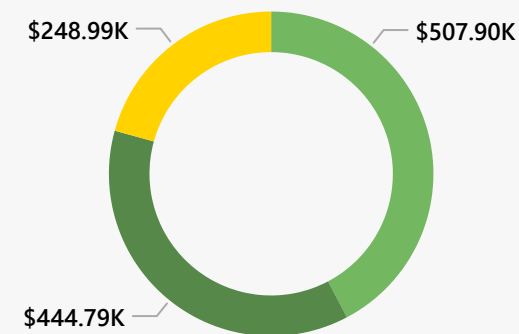


## OUTLET ESTABLISHMENT

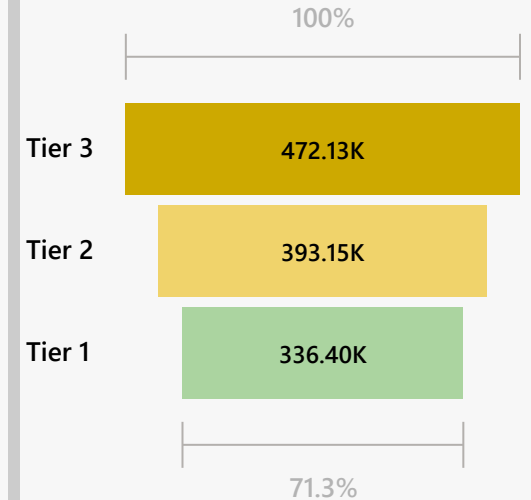


## OUTLET SIZE

Outlet Size ● Medium ● Small ● High



## OUTLET LOCATION



## OUTLET TYPE

Outlet Type	total sales	no of item	average sales	average rating	Sum of Item Visibility
Grocery Store	\$151.94K	1083	\$140.29	3.9	113.57
Supermarket Type1	\$787.55K	5577	\$141.21	3.9	338.65
Supermarket Type2	\$131.48K	928	\$141.68	3.9	56.62
Supermarket Type3	\$130.71K	935	\$139.80	3.9	54.80