



## Tech Dashboard Overview

Total Employees

35

Male

27  
77.14%



Female

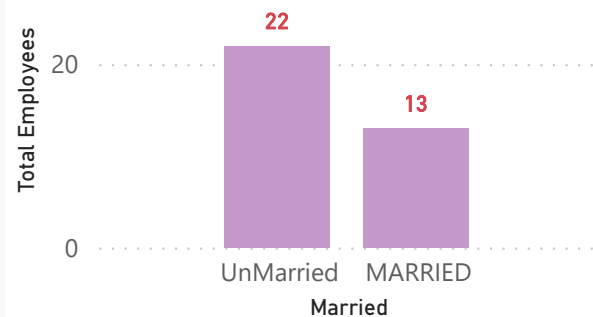
8  
22.86%



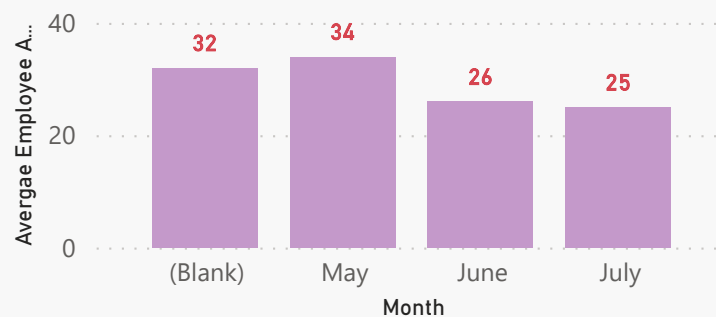
Average  
Employees Age

32

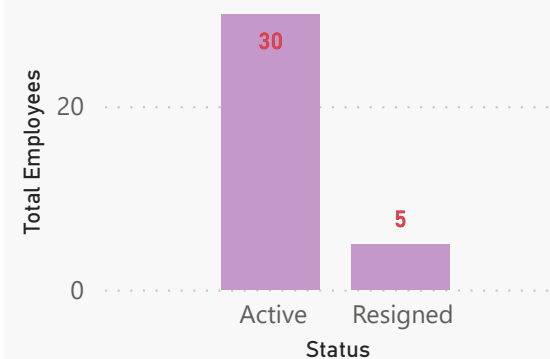
### Total Employees by Married



### Total Present Days by Total Employess in month



### Total Employees by Status

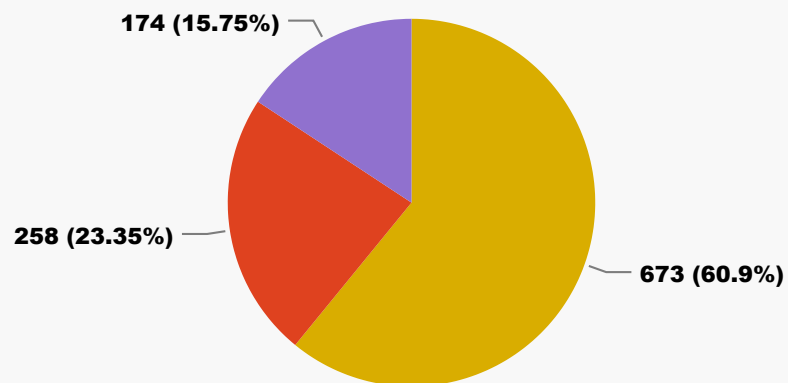


Emp Name

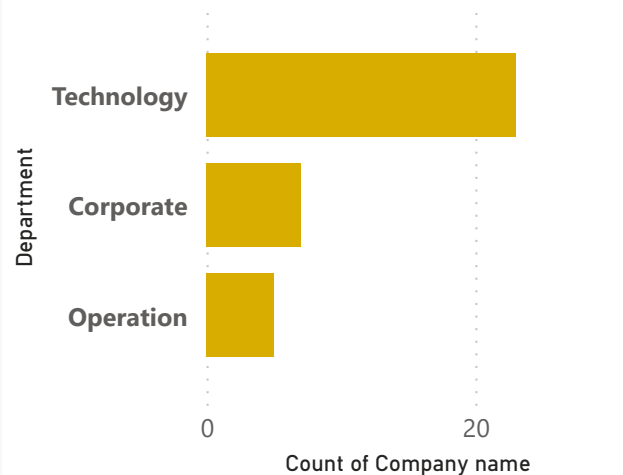
- ☐ (Blank)
- ☐ Akash Mittal
- ☐ Arpit Kumar
- ☐ Rakita Sharma Sharma

### Age by Department

Department ● Technology ● Corporate ● Operation

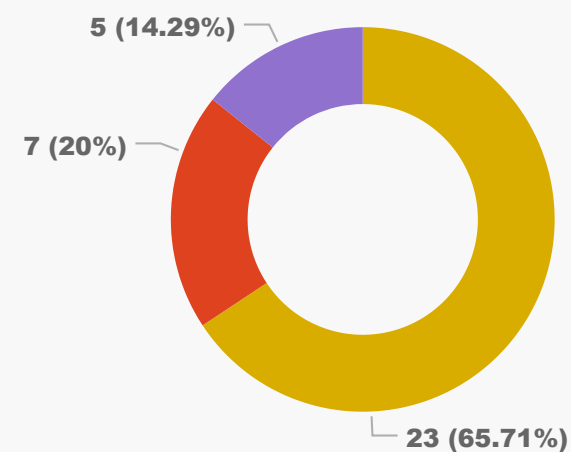


### Count of Company name by Department



### Total Departments

Department ● Technology ● Corporate ● Operation





Total Employees by Designation and Department





## Tech Dashboard Overview

Total Employees

35

Male



27  
77.14%

Female



8  
22.86%

Average  
Employees Age

32

### Total Employees by Designation and Department



Emp Name	Emp Gross Salary PM
Vishwas Mishra	54870
Tarun Shrama	46464
Sushil Gurjar	64066
Surya Srivastava	58080
Sunny Arvan Rio	50496
Sunil Kumar Chandra	40308
Sunil Kumar	159142
Suneel Dutt Pandey	134688
Shiv Bhola	117996
Shankar Rao	326466
Sandeep Gulati	271495
Sagarika Singh Chahar	30812
Rishabh Joshi	33478
Ravinder Kumar	55812
Ramanuj Singh	169443
Payal Tanwar	87320
Nisha Arora	32578
Naveen Sonkar	115166
Naveen Kumar Pandey	42751
N Kiran Kumar Kowlgi	537500
Mitali Sen Gupta	47478
Manojoy Ganguly	113400
Latika Garkhel	32578
Kirti Garg	61638
Total	3151282