

Credit Card Transaction Report

Revenue

55.3M

Amount

44.5M

Total Intrest

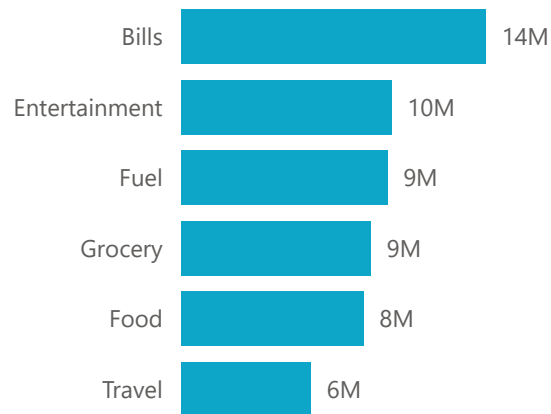
7.8M

Count

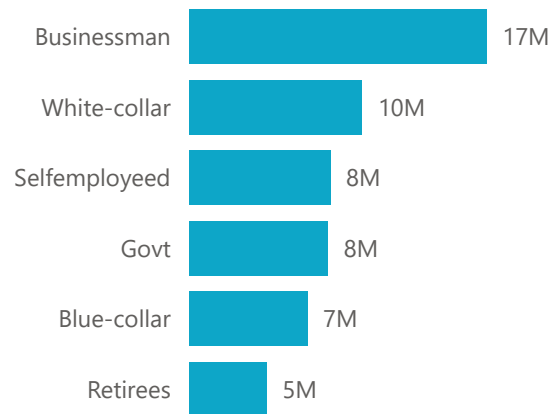
655.7K

Card_Category	Sum of Revenue	Sum of Total_Trans_Amt	Sum of Interest_Earn
Blue	46,139,397.74	36957875	6,495,887.74
Silver	5,586,332.28	4586746	812,081.28
Gold	2,454,072.16	2024078	373,784.16
Platinum	1,135,608.05	953314	161,629.05
Total	55,315,410.23	44522013	7,843,382.23

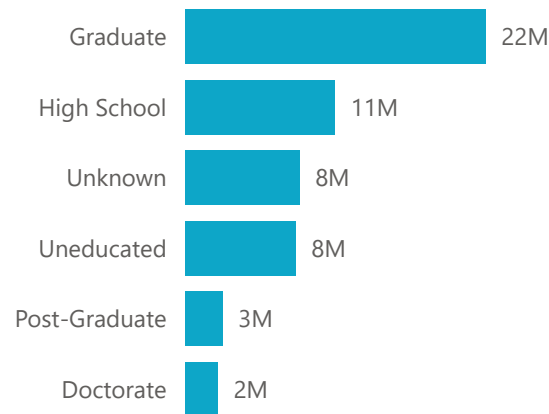
Revenue by Expenditure Type



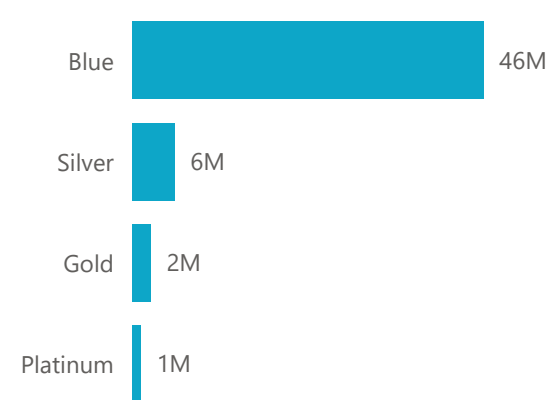
Revenue by Customer Job



Revenue by Education Level



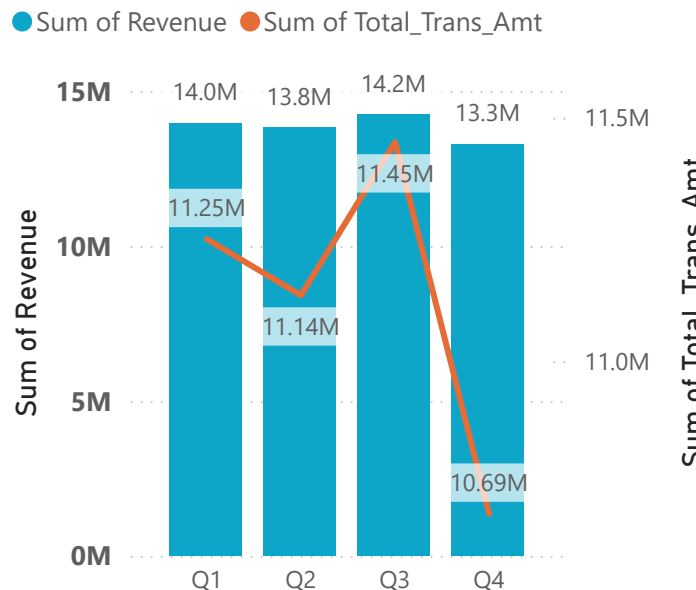
Revenue by Education Level



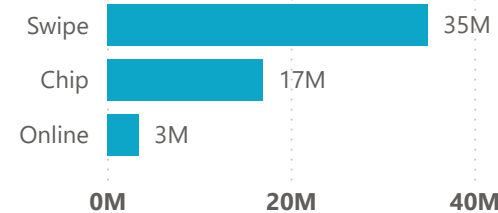
Week_Start_Date

All

QTR Revenue and Sum of Total_Trans_Amt



Revenue by Education Level



Credit Card Customer Report

Q4

Q3

Q2

Q1

Week_Start_Date

All

Revenue

55M

Income

576M

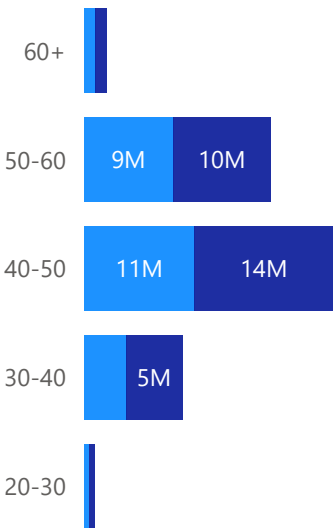
Total Intrest

8M

CSS

3.19

Revenue by Age Group



M

30.22M

F

25.09M

Silver

Blue

Gold

Platinum

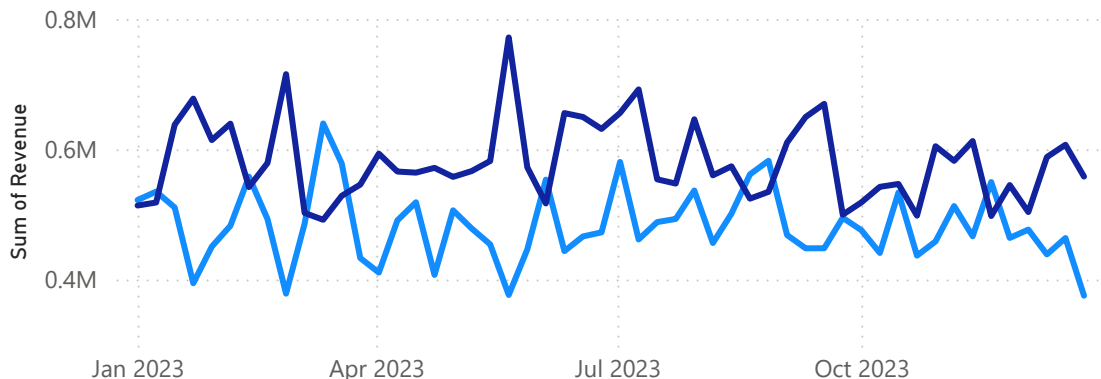
Swipe

Online

Chip

Revenue by Week

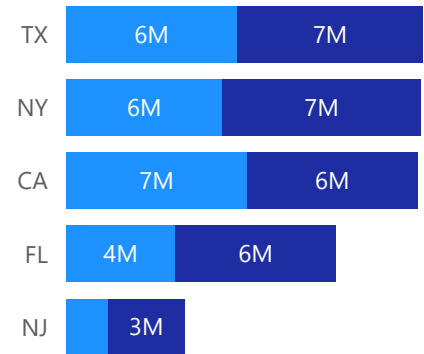
Gender F M



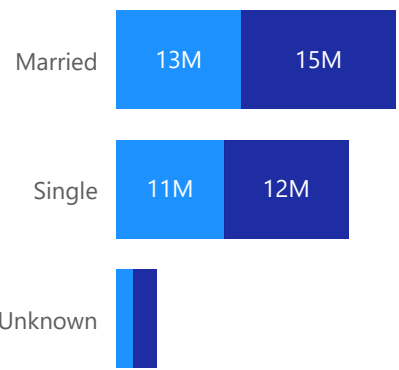
Customer_Job	Sum of Revenue	Sum of Interest_Earned	Sum of Income
Blue-collar	6,904,278.57	952,800.57	72262158
Businessman	17,387,832.31	2,539,390.31	186959919
Govt	8,111,701.37	1,160,016.37	88773989
Retirees	4,535,184.24	630,359.24	48675030
Selfemployeed	8,261,757.81	1,119,741.81	75313288
White-collar	10,114,655.93	1,441,073.93	103930055
Total	55,315,410.23	7,843,382.23	575914439

Top 5 States

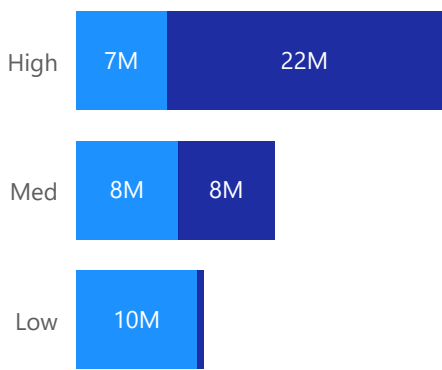
Gender F M



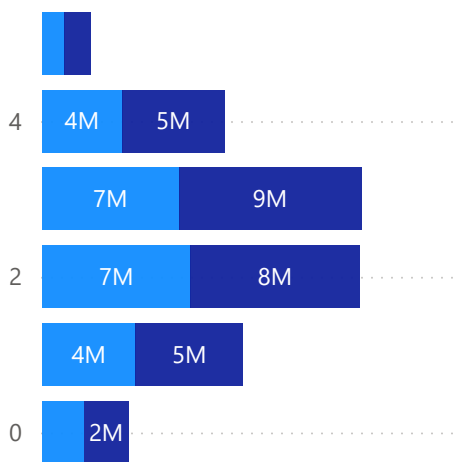
Revenue by Marital Status



Revenue by Income Group



Revenue by Dependent count



Revenue by Education

