

Credit Card Customer Report

Revenue
55M

Total Interest
7.8M

Total Income
576M

CSS
3.19

Q4

Q3

Q2

Q1

Silver

Blue

Gold

Platinum

M

30M

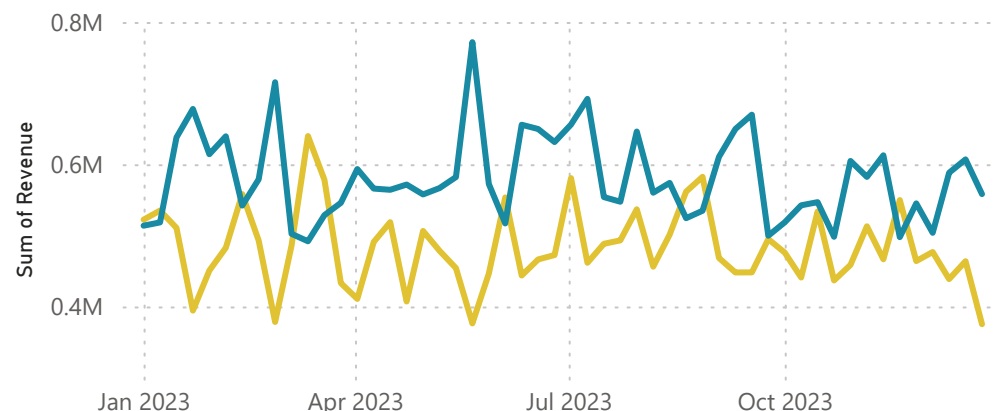
F

25M

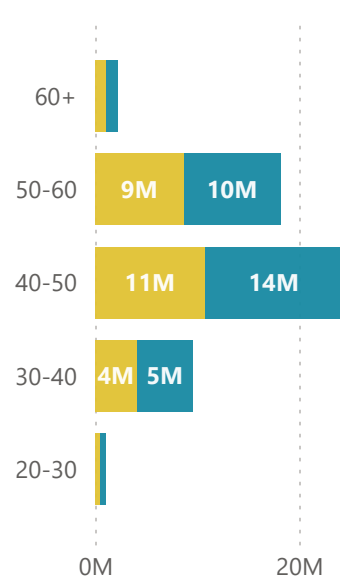
Week_Start_Date

All

Sum of Revenue by Year, Quarter, Month, Day and Gender



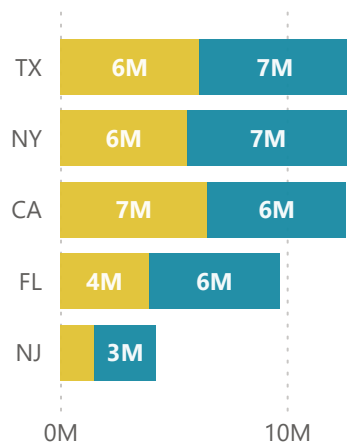
Age Group



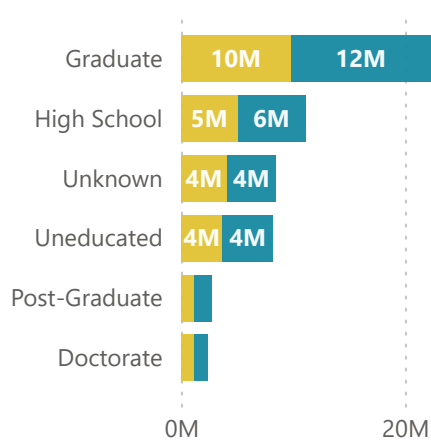
Revenue by Exp Type

Customer_Job	Sum of Revenue	Sum of Total_Trans_Amt	Sum of Income
Businessman	17387832	14285412	186959919
White-collar	10114656	8221742	103930055
Selfemployeed	8261758	6395026	75313288
Govt	8111701	6507875	88773989
Blue-collar	6904279	5488838	72262158
Retirees	4535184	3623120	48675030
Total	55315410	44522013	575914439

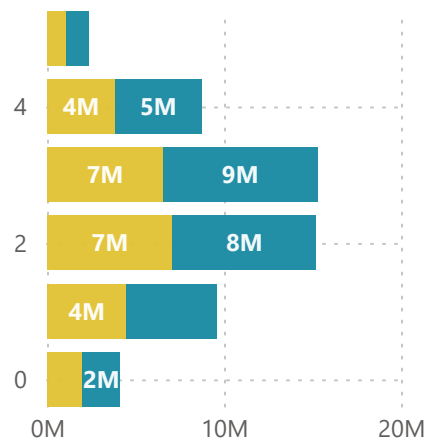
Top 5 States



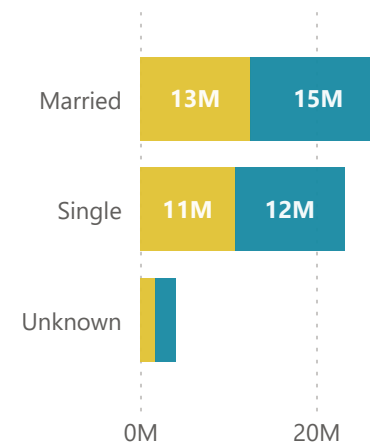
Education Level



Dependent Count



Marital Status



Salary Group

