

# Super Store Sales Dashboard

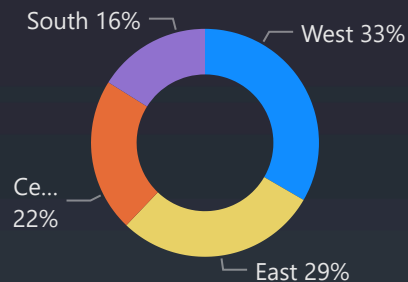
Central

East

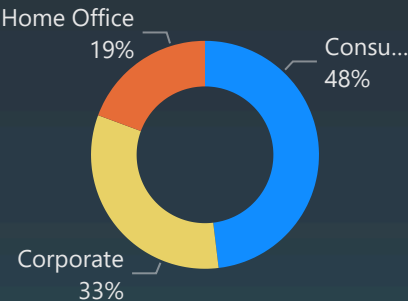
South

West

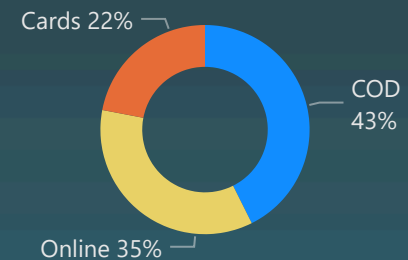
## Sum of Sales by Region



## Sum of Sales by Segment



## Sum of Sales by Payment Mode



Sales

1.6M

Quantity

22K

Profit

175K

Delivery

4

## Sum of Sales by Month and Year

Year ● 2019 ● 2020

0.2M

0.0M

January February March April May June July August September October November December

## Sum of Profit by Month and Year

Year ● 2019 ● 2020

20K

0K

January February March April May June July August September October November December

## Top 4 Sales by Sub-Category

Phones

0.20M

Chairs

0.18M

Binders

0.17M

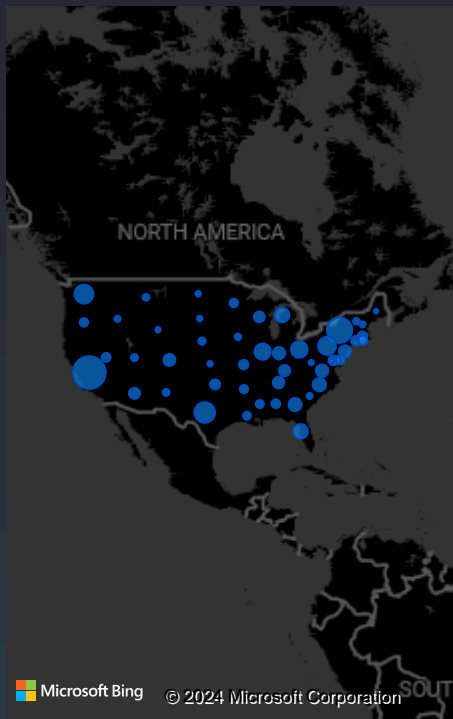
Storage

0.15M

Accessories

0.12M

## Sum of Sales and Sum of Profit by State



## Sales by Ship Mode

Standard C...

0.91M

Second Cla...

0.31M

First Class

0.24M

Same Day

0.10M

## Sum of Sales by Category

Office Supp...

0.64M

Technology

0.47M

Furniture

0.45M