

Sales Report

Grocery items
Sales Report

FILTER PANEL

Outlet Location Type

All

Outlet Size

All

Item Type

All

\$1.20M

TOTAL SALES

8523

NUMBERS OF ITEMS

\$141

AVG SALES

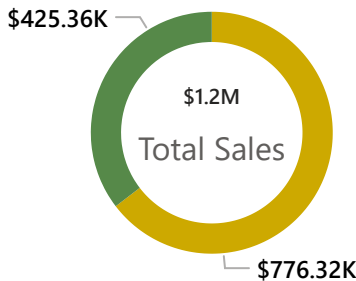
4

AVG RATING

Total Sales Avg Sales Number of ... Avg Rating

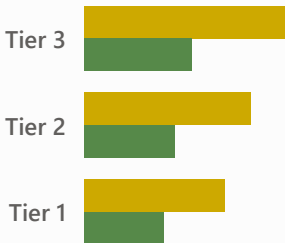
Fat Content

Low Fat Regular



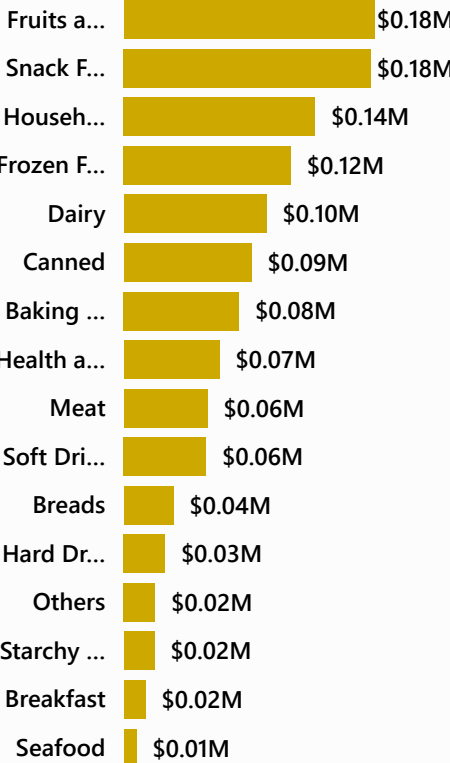
Fat by Outlet

Low Fat Regular

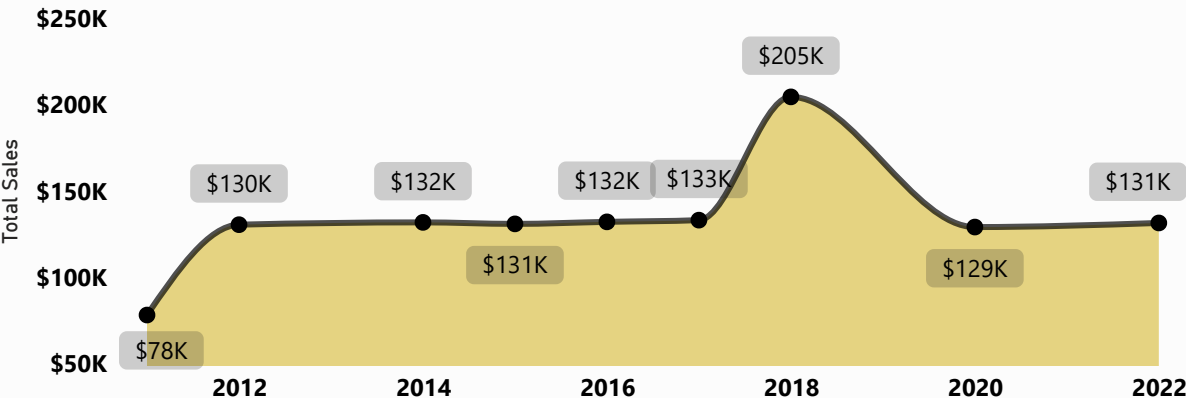


Item Type

Item Type

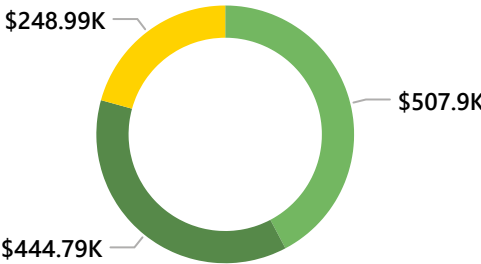


Outlet Establishment

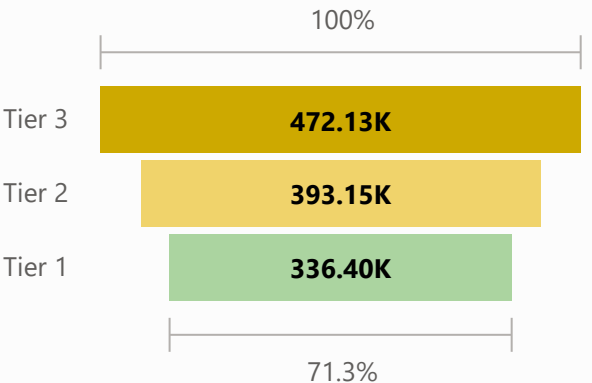


Outlet Size

Medium Small High



Outlet Location



Outlet Type	Total Sales	Avg Rating	Avg Sales	Number of items	Item Visibility
Supermarket Type1	\$787.55K	4	\$141	5577	5577
Grocery Store	\$151.94K	4	\$140	1083	1083
Supermarket Type2	\$131.48K	4	\$142	928	928
Supermarket Type3	\$130.71K	4	\$140	935	935