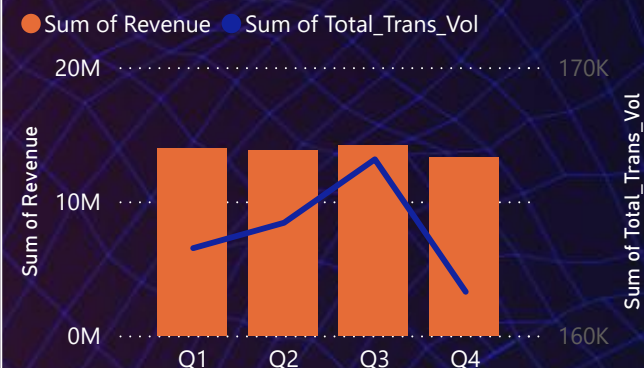


# Credit Card Transaction Report

Sum of Revenue and Sum of Total\_Trans\_Vol

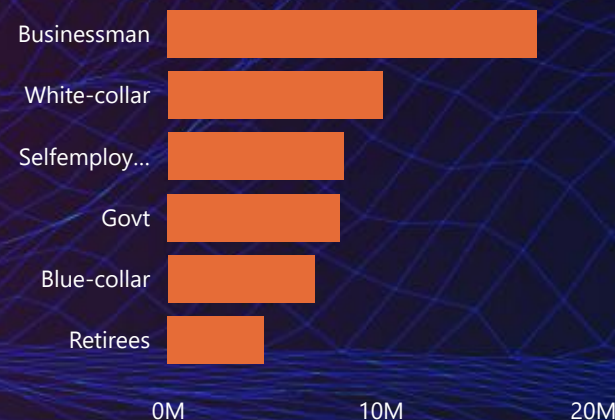
by Qtr



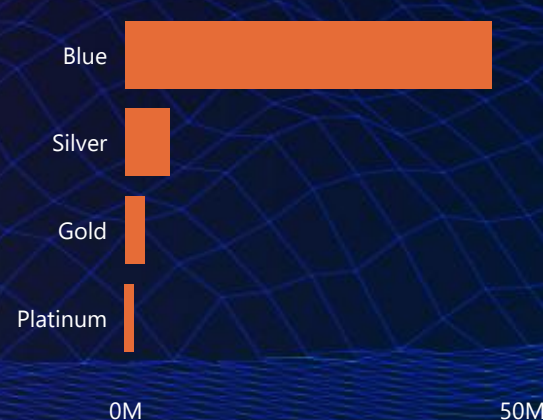
Revenue By Expenditure Type



Revenue By Customer Job



Revenue By Card Category

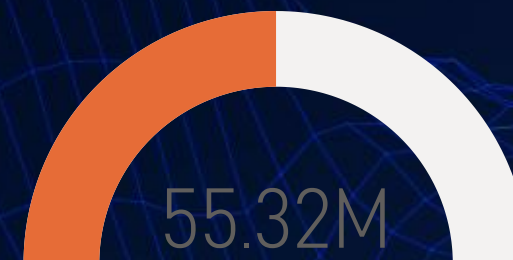


Card_Category	Sum of Revenue	Sum of Total_Trans_Amt	Sum of Interest_Earned
Platinum	11,35,608.05	953314	1,61,629.05
Gold	24,54,072.16	2024078	3,73,784.16
Silver	55,86,332.28	4586746	8,12,081.28
Blue	4,61,39,397.74	36957875	64,95,887.74
Total	5,53,15,410.23	44522013	78,43,382.23

Week\_Start\_Date

All

Sum of Revenue



Total Transaction Amt

45M

Interest Earned

7.84M

Total Transaction

656K

Revenue

55.32M