

Electric Vehicles Analysis

Total Vehicles

150.48K

Avg. Electric Range

67.88

BEV Vehicles

116.80K

77.62%

HEV Vehicles

34K

22.38%

DB1

DB2

Filters

State

All

Model

All

Make

All

Electric Vehicle T...

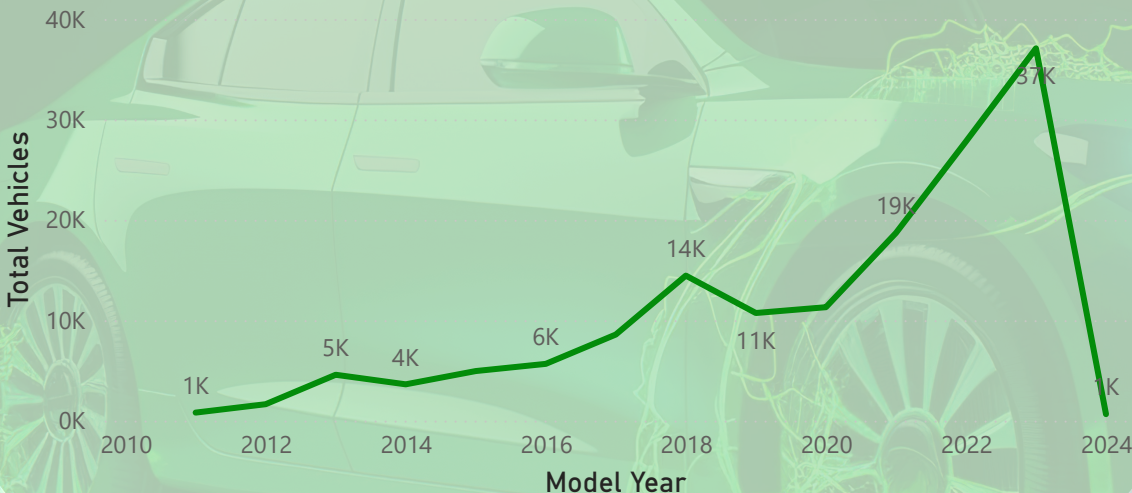
All

Model Year

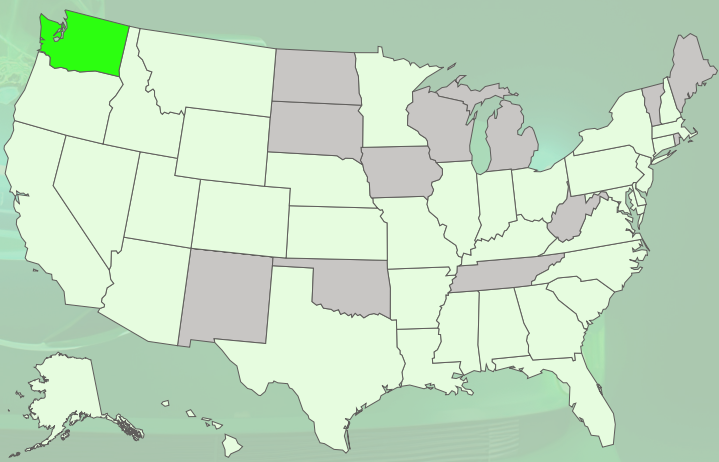
1997

2024

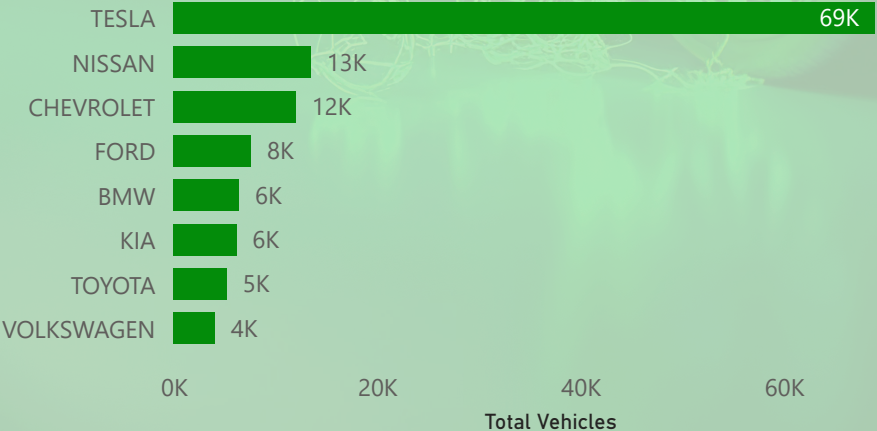
Total Vehicles by Model Year



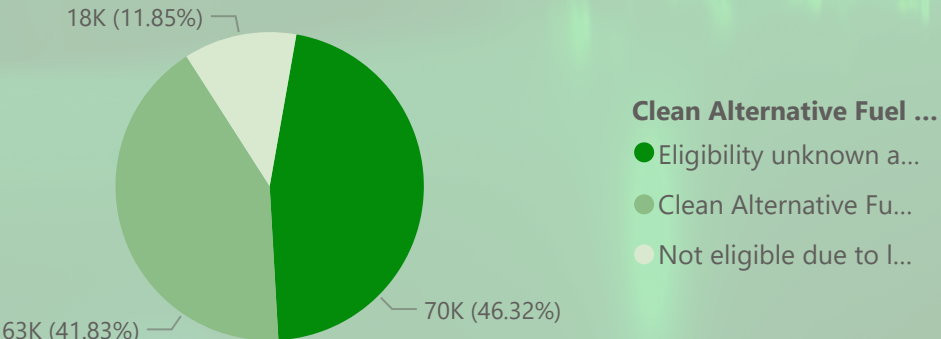
Total Vehicles by State



Total Vehicles by Make



Total Vehicles by Clean Alternative Fuel Vehicle (CAFV) Eligibility



Electric Vehicles Analysis

Total Vehicles

150.48K

Avg. Electric Range

67.88

BEV Vehicles

116.80K

77.62%

HEV Vehicles

34K

22.38%

DB1

DB2

Filters

State



All



Model



All



Make



All



Electric Vehicle T...



All



Model Year

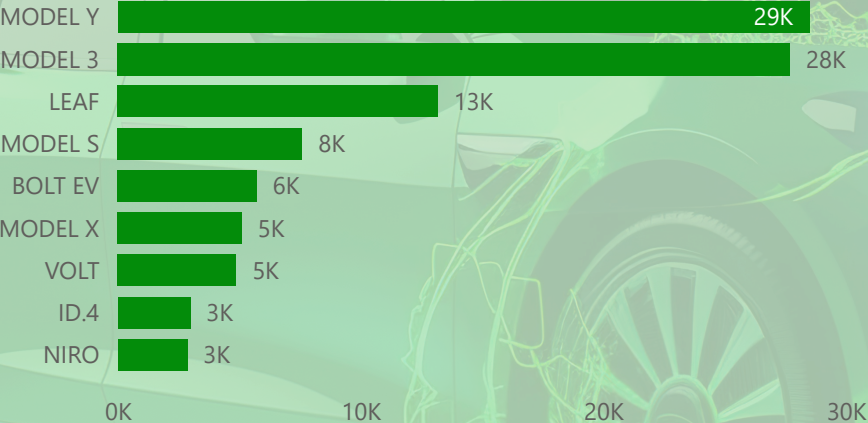


1997

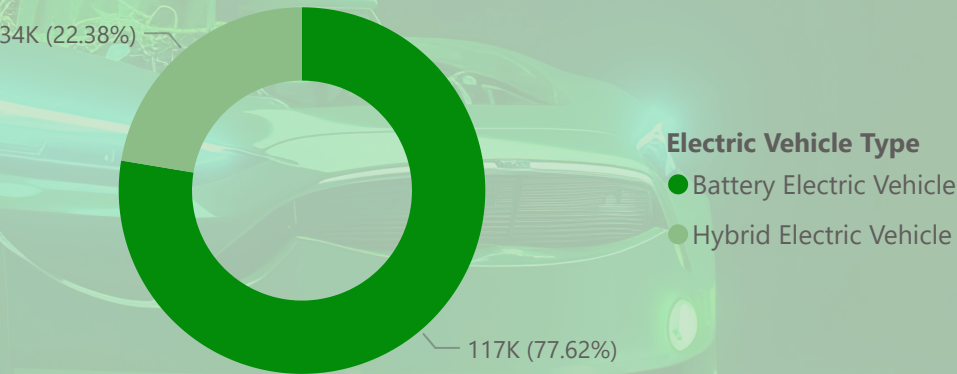
2024



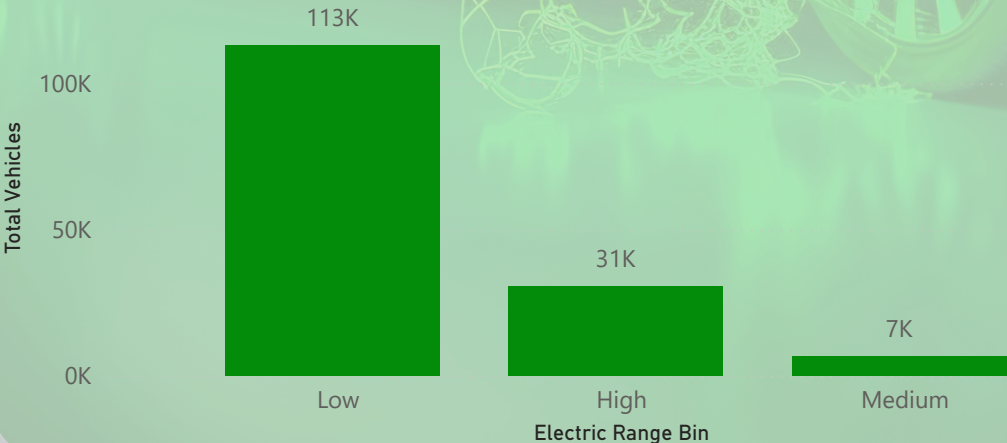
Total Vehicles by Model



Total Vehicles by Electric Vehicle Type



Total Vehicles by Electric Range Bin



City wise Makers and Vehichles

VIN (1-10)	State	City	Make	Total Vehicles
7SAYGDEE6P	WA	Seattle	TESLA	114
7SAYGDEE0P	WA	Seattle	TESLA	107
7SAYGDEE2P	WA	Seattle	TESLA	106
7SAYGDEE5P	WA	Seattle	TESLA	103
7SAYGDEE4P	WA	Seattle	TESLA	101
7SAYGDEE7P	WA	Seattle	TESLA	99
7SAYGDEE9P	WA	Seattle	TESLA	98
5YJYGDEE7M	WA	Seattle	TESLA	97
5YJYGDEE0M	WA	Seattle	TESLA	95
5YJ3E1EA7N	WA	Seatac	TESLA	91

Total 150475