

## Credit Card Transaction Report

Q4 Q3 Q2 Q1

week\_start\_date

All

Low

Mid

High

F

M

Revenue

57M

Amount

46M

Count

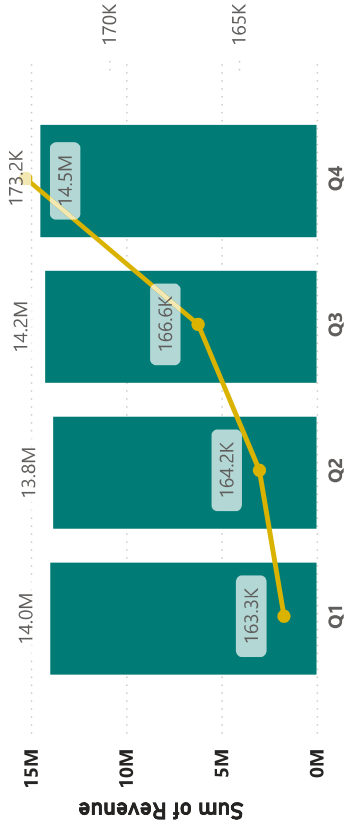
667K

Total Interest

7.98M

### Qtr Revenue and Total Trans count

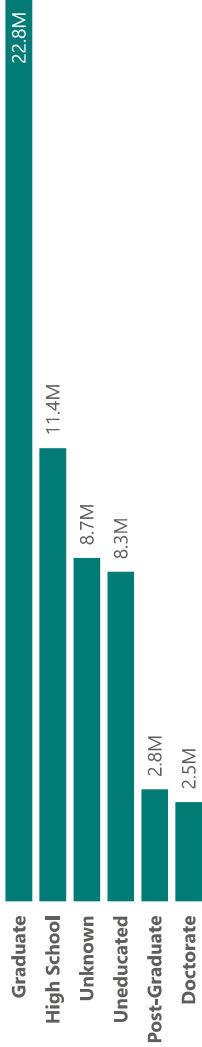
Sum of Revenue Sum of total\_trans\_ct



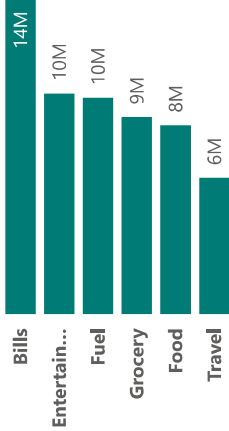
card\_category Sum of Revenue Sum of total\_trans\_amt Sum of interest\_earned

Blue	47188612	37840749	66,14,172.62
Silver	5659109	4647596	8,21,922.98
Gold	2533682	2091362	3,84,755.16
Platinum	1135608	953314	1,61,629.05
Total	56517011	45533021	79,82,479.81

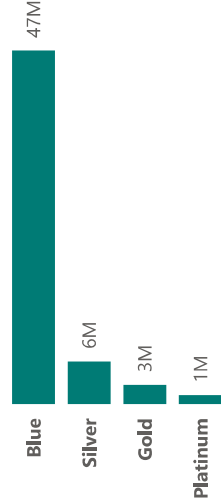
### Sum of Revenue by education\_level



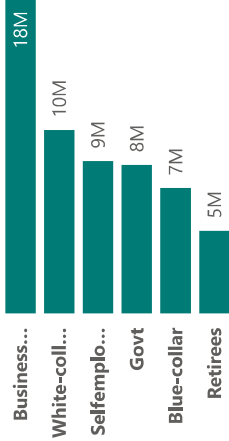
### Sum of Revenue by exp\_type



### Sum of Revenue by card\_category



### Sum of Revenue by customer\_job



### Revenue by use\_chip

