













## FILTERS

region	All
market	All
customer	All

## Top 10 Products

All values are in USD

Products	2020	2021	21 vs 20
AQ Electron 4 3600 Desktop Processor	3.0M	19.4M	 541%
AQ GT 21	0.8M	4.4M	 461%
AQ Home Allin1	0.7M	5.2M	 669%
AQ LION x1	0.0M	0.8M	 1619%
AQ LION x2	0.1M	0.9M	 1669%
AQ LION x3	0.1M	1.2M	 1692%
AQ Mx NB	0.0M	1.4M	 5624%
AQ Pen Drive DRC	0.6M	3.8M	 488%
AQ Smash 2	0.4M	11.2M	 2489%
AQ Zion Saga	0.7M	3.6M	 429%
<b>Grand Total</b>	<b>6.4M</b>	<b>52.0M</b>	<b>708%</b>



FILTERS

region	All
market	All
customer	All

Products	Sum of Qty
AQ Gamers	3.4M
AQ Gamers Ms	4.0M
AQ Master wired x1 Ms	4.2M
AQ Master wireless x1	3.4M
AQ Master wireless x1 Ms	4.1M
Grand Total	19.0M

Top 5 Products  
All values are in USD

FILTERS

region	All
market	All
customer	All

Products	Sum of Qty
AQ Gamer 1	52 K
AQ GEN Z	63 K
AQ Home Allin1	15 K
AQ HOME Allin1 Gen 2	9 K
AQ Smash 2	36 K
Grand Total	175 K

bottom 5 Products  
All values are in USD



FILTER

regionAll

marketAll

Division Level Report

All values are in USD

Division	2020	2021	21 vs 20
N & S	51.4M	94.7M	<div></div> 84%
P & A	105.2M	338.4M	<div></div> 222%
PC	40.1M	165.8M	<div></div> 314%
Grand Total	196.7M	598.9M	204%

## FILTERS

region All  
market All

## New Products - 2021

All values are in USD

Products	2021
AQ Clx3	4.4M
AQ Electron 3 3600 Desktop Processo	14.2M
AQ Gen Y	19.5M
AQ GEN Z	11.7M
AQ HOME Allin1 Gen 2	3.5M
AQ Lumina Ms	4.2M
AQ Marquee P3	4.9M
AQ Marquee P4	1.7M
AQ Maxima Ms	13.7M
AQ MB Lito	2.8M
AQ MB Lito 2	2.3M
AQ Qwerty	22.0M
AQ Qwerty Ms	15.4M
AQ Trigger	20.7M
AQ Trigger Ms	17.9M
AQ Wi Power Dx3	17.2M
<b>Grand Total</b>	<b>176.2M</b>

**FILTERS**

region	All
customer	All

**Top 5 Country - 2021**

All values are in USD

Countries	2021
Canada	35.1M
India	161.3M
South Korea	49.0M
United Kingdom	34.2M
USA	87.8M
Grand Total	#####