

CHERETA.NET USER MANAUAL

Contents

CHERETA.NET USER MANAUAL.....	1
Welcome page.	3
Login Page	4
Home Page	5
Tender List.....	5
More Information about tender.....	6
Save tender for later use.....	7
Saved tender list.....	8
Remove saved tenders.....	9
Tender report page.....	10
My Account	11
Choose tender type	12
Profile.....	13
Settings	14
Email Settings	15

Welcome page.

When you visit chereta.net you will be greeted with the landing page of the website. The landing page includes tenders that are posted recently and also tender report based on newspaper type.


Fig 1.0 shows the lading page on mobile phone.




Fig 1.0


Login Page


To login to your account enter your email and Password. Then click “ግባ”. If your credential are Correct you will be redirected to your account home Page.

 ግባ



ማንኛውም ጨረታ ኢምፔሊቦ

 ኢሜል

 የይለፍ ቃል

ግባ

የይለፍ ቃል ረስቻለሁ?

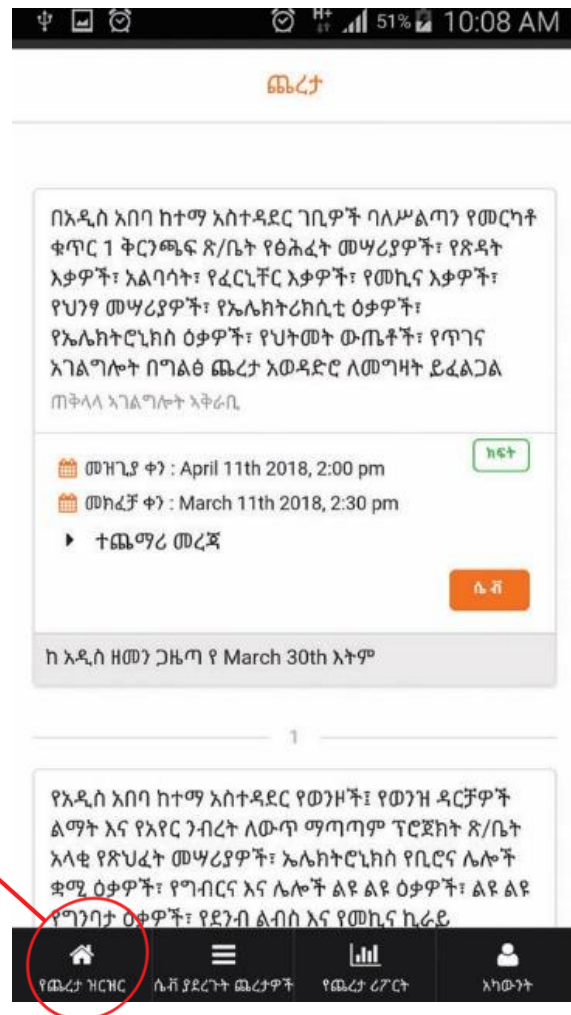
ካልተመዘገቡ ለዲስ አካውንት ይፍጠሩ

Home Page

Tender List

The home page will list all the tenders based on Your Interest.

Click here to see all tenders that are posted every day based on your interest.



More Information about tender

When you click “ተጨማሪ መረጃ” you will see all
Information about the tender that is posted.



Save tender for later use

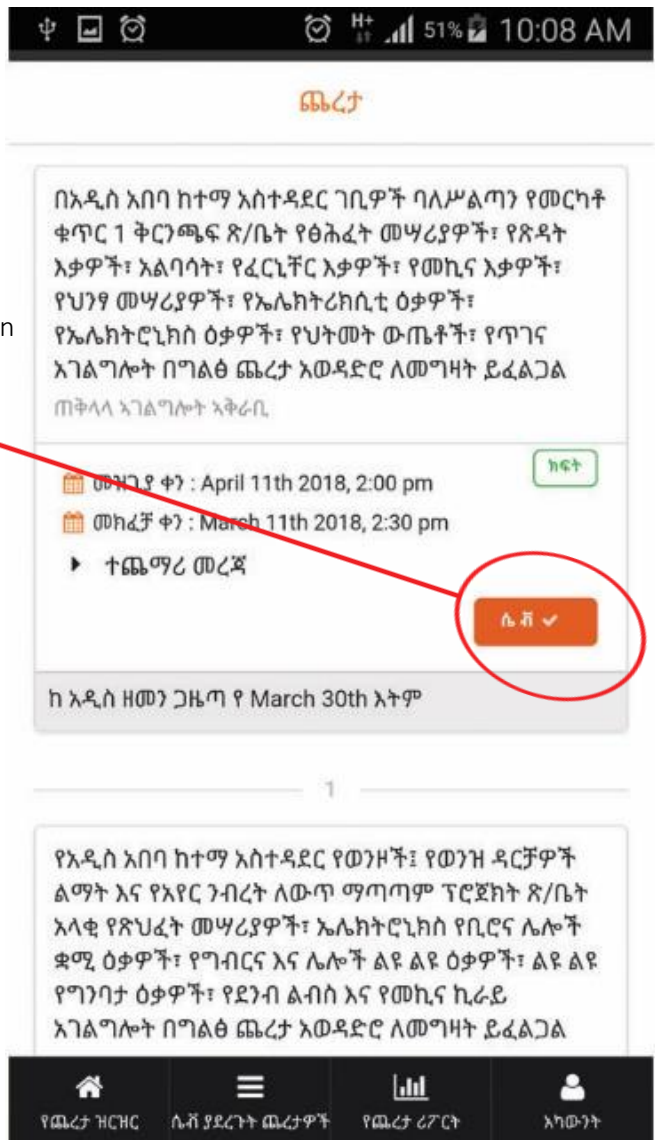
If you want to save tender for later user

Click the orange “ሴቭ” button and it will save the

Tender for you in the app. When you click save button

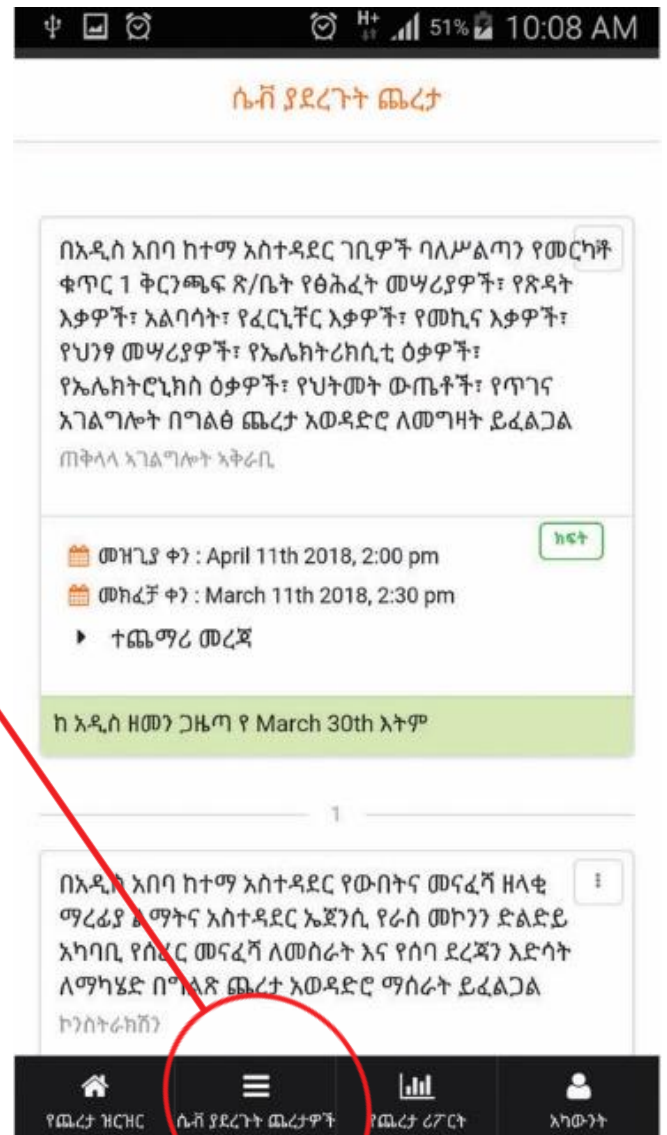
It will Show a loading icon and when it finishes it will

show a Check mark on the button.



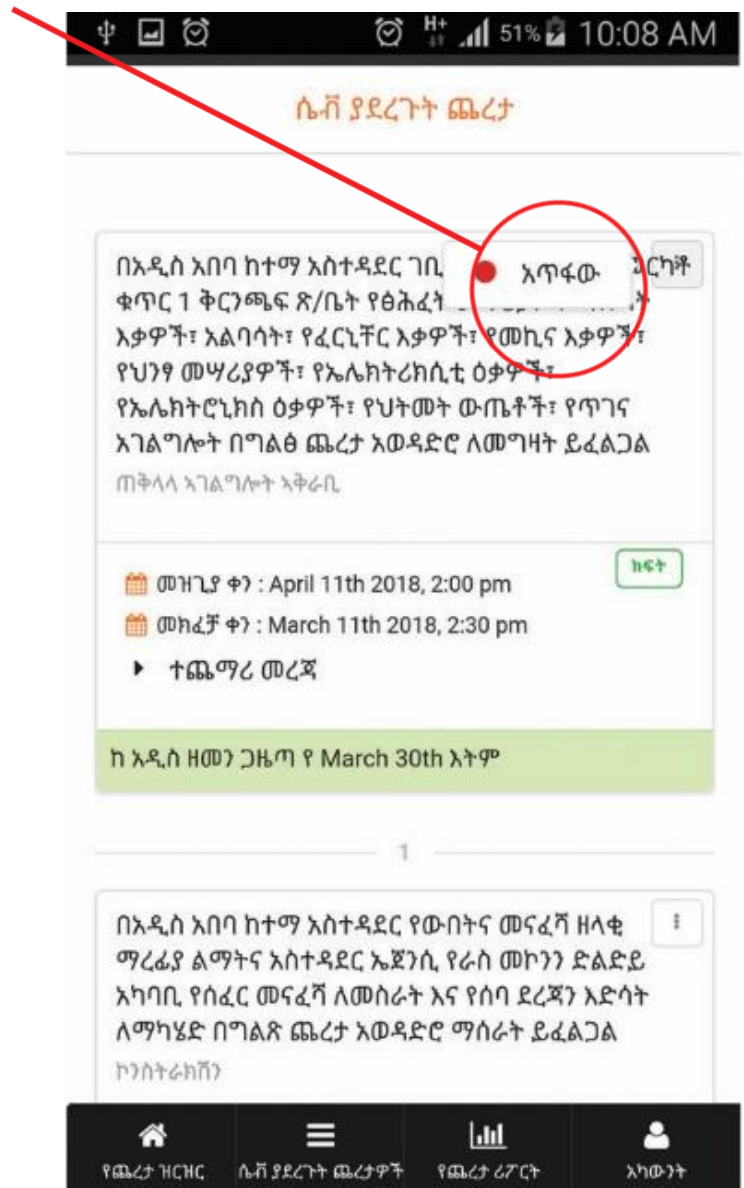
Saved tender list

“Saved tender list” page contains tenders that
You saved for later use.



Remove saved tenders

If you want to remove tenders you saved; go to
Saved tender list page and then click small button with
Three dots on the top right corner of a tender.
And it will reveal another button with a red dot on it.
When you click the “አጥፋው” button it will remove the
Tender from your profile.



Tender report page

In tender report page you will get all tender Report based on newspaper and based on tender Type.

The newspaper based report contains the newspaper Name and the number of tenders posted from it.

The tender type based report contains tender type Name and the total count of tenders posted.

የጠቅላይ ቁጥር

አስከ አሁን የወጡ የጠቅላይ ቁጥር

የጋዜጣ አይነት	የጠቅላይ ቁጥር
ከ አዲስ ዘመን	395 ጠቅላይ ቁጥር >
ከ ሄራልድ	110 ጠቅላይ ቁጥር >
ከ ሪፖርተር	20 ጠቅላይ ቁጥር >
ከ በኩር	12 ጠቅላይ ቁጥር >
ከ ድርጅት	4 ጠቅላይ ቁጥር >
ከ ድህረ ምሳሌ	0 ጠቅላይ ቁጥር >

የጠቅላይ ቁጥር ሪፖርት ለጋዜጣ አይነት ሪፖርት ለጠቅላይ ቁጥር ሪፖርት

My Account

My account contains a menu that lets you control

Your profile. You have “tender type settings”, “profile”

“Setting” and also “Email settings”



◀ የጨረታ አይነት መምረጫ

ምን እይነት ጨረታ ማየት ይፈልጋሉ

☒ መኪና ጨረታ

☐ የቤት ጨረታዎች

☐ ምግብ እና መጠጥ

☒ የእንጨት ሰራዎች

☐ ግዢ

☒ ጤና

☐ ሃይል

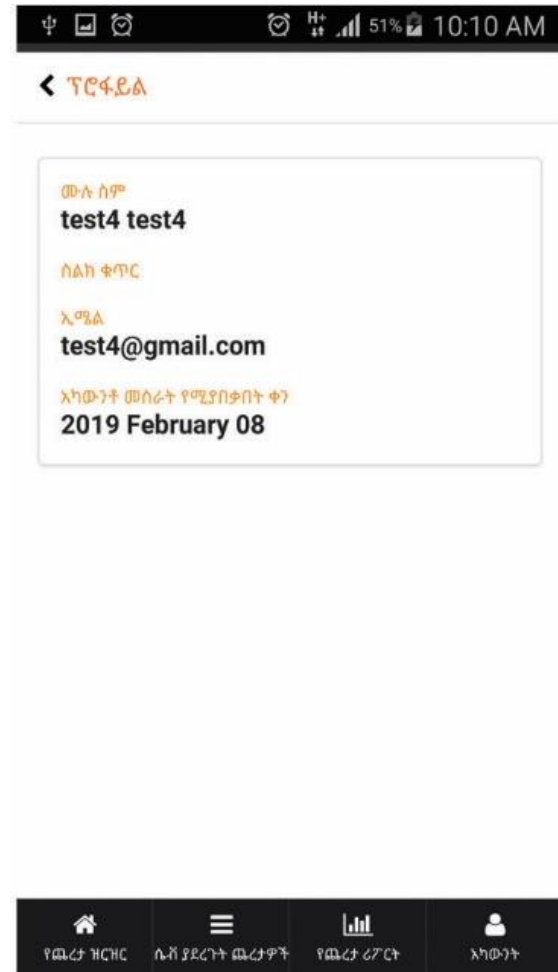
☐ ኮንስልታንሲ

☐ አካል ጥበቃ

☐ ሌሎች

Profile

In your profile you will see your full name,
phone number , email and the Also the date
your account will expire.



Settings

The settings page will let you manage your email
Full name , phone number and also your password.

The screenshot shows a mobile application interface in Amharic. At the top, there is a status bar with icons for signal, battery (51%), and time (10:10 AM). Below the status bar is a navigation bar with a back arrow and the title "ማስተካከያ" (Settings). The main content area contains four form sections, each with a title, a text input field, and a "ቀየር" (Change) button. The first section is for email, with the title "ኢሜል" (Email) and the input field containing "test4@gmail.com". The second section is for phone number, with the title "ፀሁድ ስም" (Phone Number) and the input field containing "test4 test4". The third section is for name, with the title "ስልክ ቁጥር" (Name) and an empty input field. The fourth section is for password, with the title "የሚሰጥኛታል" (Password) and the input field containing "*****". At the bottom of the screen is a navigation bar with four icons and their corresponding labels: "የጨረታ ዝርዝር" (Account Details), "ሴቶች ያደረጉት ጨረታዎች" (Matches you have made), "የጨረታ ሪፖርት" (Match report), and "እካዎን" (You).

ማስተካከያ

ኢሜል

test4@gmail.com ቀየር

ፀሁድ ስም

test4 test4 ቀየር

ስልክ ቁጥር

ቀየር

የሚሰጥኛታል

***** ቀየር

ፀሁድ

የጨረታ ዝርዝር ሴቶች ያደረጉት ጨረታዎች የጨረታ ሪፖርት እካዎን

Email Settings

To manage what kind of tender you want to

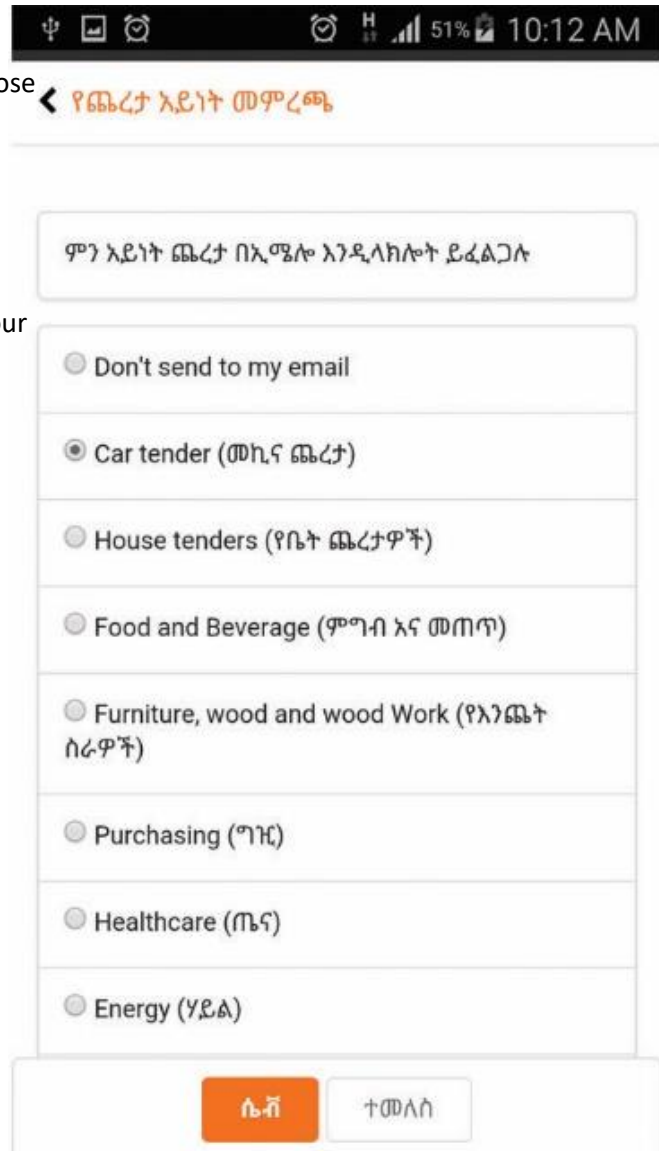
Get with your email go to email settings and choose

The tender type you're mostly interested with.

After selecting a tender you wanted most click

Save button. After that you will get tender

Notification on your email every day based on your interest.



10:12 AM 51%

የጨረታ አይነት መምረጫ

ምን አይነት ጨረታ በኢሜል እንዲላክሎት ይፈልጋሉ

- ☐ Don't send to my email
- ☒ Car tender (መኪና ጨረታ)
- ☐ House tenders (የቤት ጨረታዎች)
- ☐ Food and Beverage (ምግብ እና መጠጥ)
- ☐ Furniture, wood and wood Work (የእንጨት ስራዎች)
- ☐ Purchasing (ግዢ)
- ☐ Healthcare (ጤና)
- ☐ Energy (ሃይል)

ሴቭ ተመለስ

Thank you

Chereta.net

In front of Civil service university Palm building 6th floor.

0118 93 19 90