



# BANK LOAN REPORT | SUMMARY

Summary

Overview

Details

STATE

All

GRADE

All

PURPOSE

All

Total Loan Applications

38.6K

MTD

4.3K

MOM

6.9%

Total Funded Amount

\$435.8M

MTD

\$54.0M

MOM

13.0%

Total Amount Received

\$473.1M

MTD

\$58.1M

MOM

15.8%

Average interest rate

12.0%

MTD

12.4%

MOM

3.5%

Average DTI

13.3%

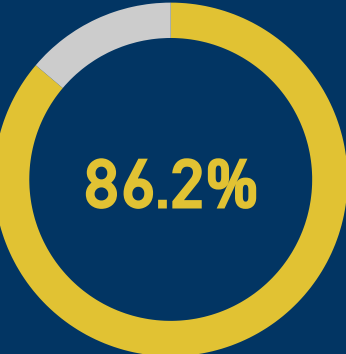
MTD

13.7%

MOM

2.7%

Good Loan Issued



Good Loan Applications

33K

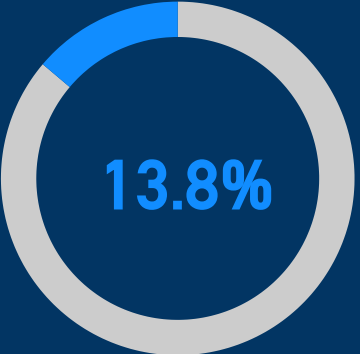
Good Loan Funded Amount

\$370.2M

Good Loan Received Amount

\$435.8M

Bad Loan Issued



Bad Loan Applications

5K

Bad Loan Funded Amount

\$65.5M

Bad Loan Received Amount

\$37.3M

## LOAN STATUS

loan_status	Total Loan Applications	Total Funded Amount	Total Amount Received	MTD Funded Amount	MTD Amount Received	Average DTI	Average interest rate
Current	1098	\$1,88,66,500	\$2,41,99,914	\$39,46,625	\$49,34,318	14.72%	15.10%
Charged Off	5333	\$6,55,32,225	\$3,72,84,763	\$87,32,775	\$53,24,211	14.00%	13.88%
Fully Paid	32145	\$35,13,58,350	\$41,15,86,256	\$4,13,02,025	\$4,78,15,851	13.17%	11.64%
Total	38576	\$43,57,57,075	\$47,30,70,933	\$5,39,81,425	\$5,80,74,380	13.33%	12.05%

BANK LOAN REPORT | OVERVIEW



Summary

Overview

Details

SELECT MEASURE

Total Amount Recei... ▾

STATE

AL ▾

GRADE

A ▾

PURPOSE

car ▾

Total Loan Applications

5

MTD (Blank)

MOM -100.0%

Total Funded Amount

\$25.5K

MTD (Blank)

MOM -100.0%

Total Amount Received

\$28.9K

MTD (Blank)

MOM -100.0%

Average interest rate

6.9%

MTD (Blank)


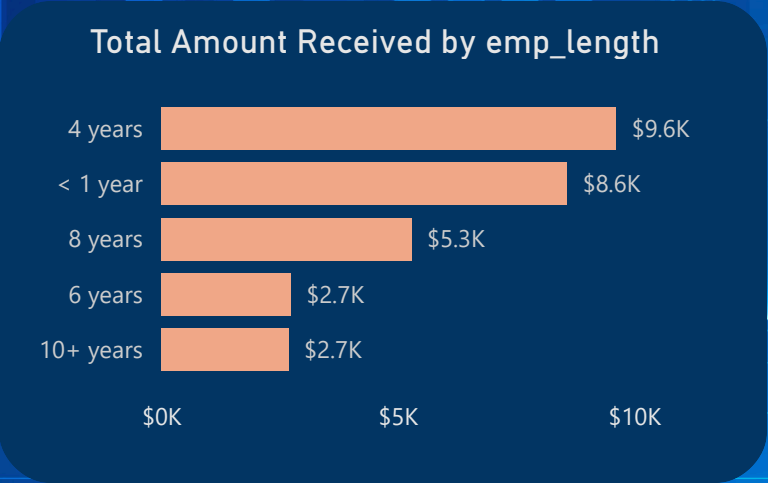
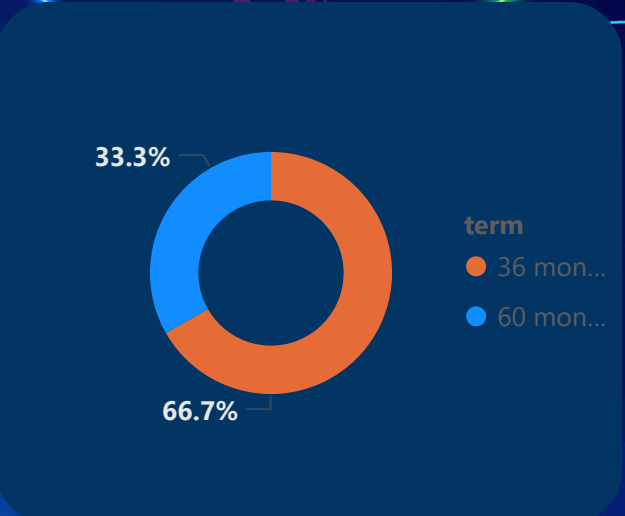
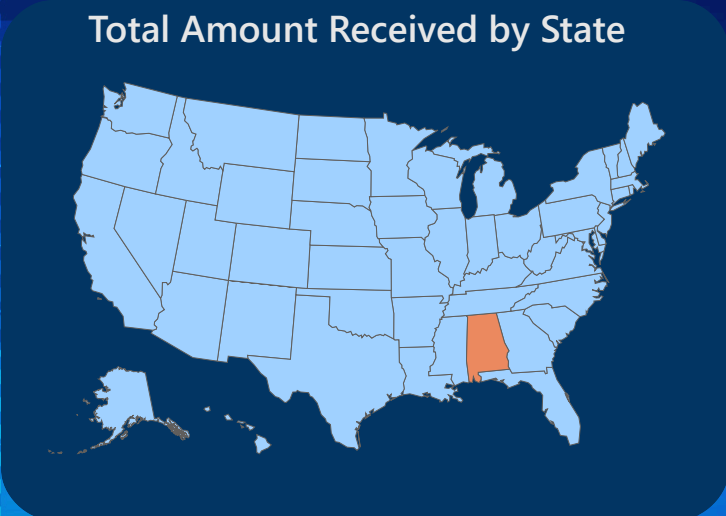
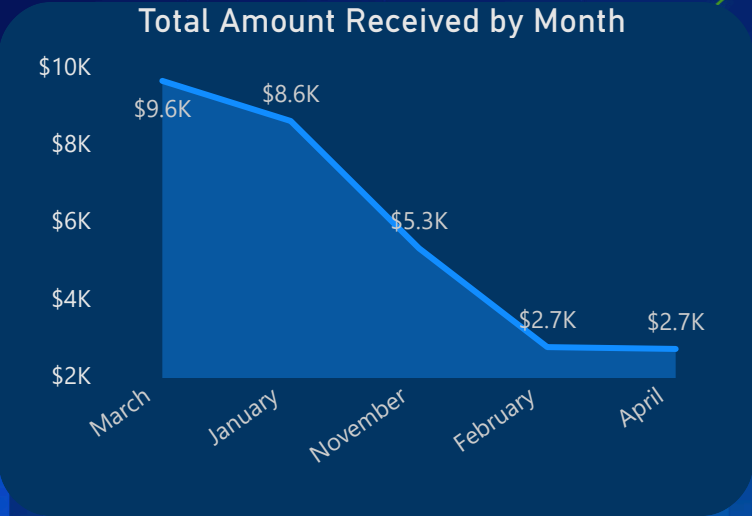
MOM -100.0%

Average DTI

6.3%

MTD (Blank)

MOM -100.0%





Summary

Overview

Details

#### SELECT MEASURE

All

#### STATE

All

#### GRADE

All

#### PURPOSE

All

## BANK LOAN REPORT | SUMMARY

Total Loan Applications

38.6K

MTD

4.3K

MOM

6.9%

Total Funded Amount

\$435.8M

MTD

\$54.0M

MOM

13.0%

Total Amount Received

\$473.1M

MTD

\$58.1M

MOM

15.8%

Average interest rate

12.0%

MTD

12.4%

MOM

3.5%

Average DTI

13.3%

MTD

13.7%

MOM

2.7%

id	Purpose	Home Ownership	Grade	Sub Grade	Issue Date	Total Funded Amount	Sum of Interest Rate	Sum of installment	Total
54734	Debt consolidation	RENT	B	B4	09 August 2021	\$25,000	0.12	829.10	
55742	credit card	RENT	B	B5	08 May 2021	\$7,000	0.11	228.22	
57245	Debt consolidation	OWN	C	C2	10 March 2021	\$1,200	0.13	40.50	
57416	Debt consolidation	RENT	C	C3	09 November 2021	\$10,800	0.14	366.86	
58915	Debt consolidation	RENT	B	B3	08 April 2021	\$7,500	0.10	162.34	
59006	credit card	MORTGAGE	C	C5	09 September 2021	\$3,000	0.14	102.92	
61390	credit card	MORTGAGE	A	A5	10 February 2021	\$4,000	0.08	125.13	
61419	Debt consolidation	RENT	D	D2	10 February 2021	\$5,600	0.15	194.02	
62102	Debt consolidation	RENT	B	B1	10 April 2021	\$3,200	0.10	103.08	
65426	car	MORTGAGE	B	B1	09 August 2021	\$4,000	0.11	131.22	
65640	home improvement	MORTGAGE	C	C2	08 May 2021	\$5,000	0.11	87.19	
66431	Debt consolidation	RENT	B	B5	09 February 2021	\$2,525	0.12	84.12	
66749	Debt consolidation	MORTGAGE	C	C4	08 December 2021	\$10,625	0.13	360.43	
66943	Debt consolidation	RENT	B	B4	10 August 2021	\$2,800	0.11	61.57	
66964	Debt consolidation	MORTGAGE	D	D3	08 June 2021	\$7,500	0.13	253.58	
67503	Debt consolidation	MORTGAGE	A	A4	09 October 2021	\$10,000	0.09	316.11	
68163	small business	MORTGAGE	A	A3	10 February 2021	\$3,000	0.07	92.82	
68381	Debt consolidation	RENT	A	A5	08 March 2021	\$6,625	0.09	209.54	
68817	major purchase	MORTGAGE	C	C1	08 March 2021	\$10,000	0.11	327.53	
68926	moving	RENT	D	D2	08 August 2021	\$2,300	0.13	77.69	