

413.69M

Total_Revenue

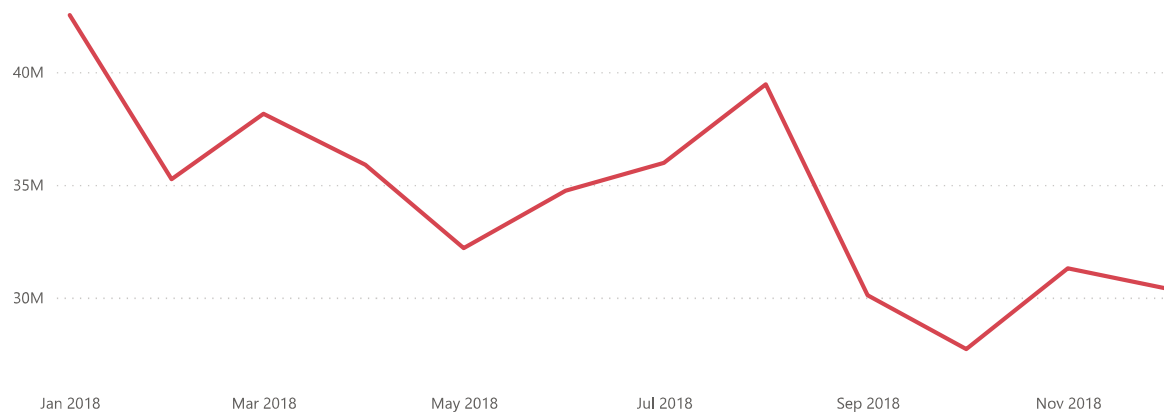
997K

Total_Qty

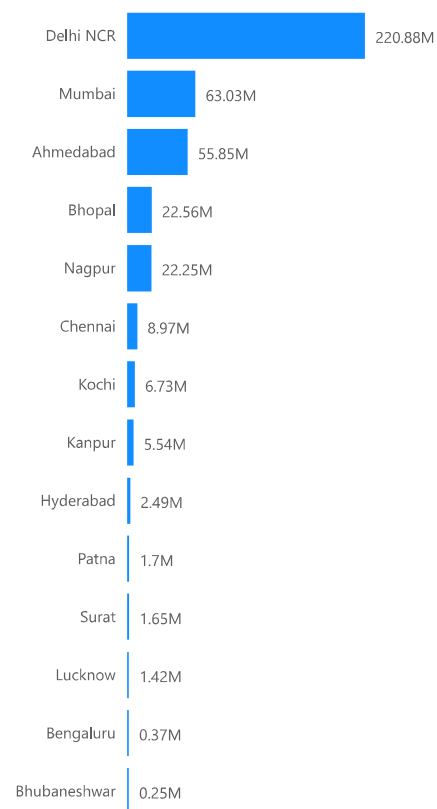
2017	2019
2018	2020

Jan 18	Feb 18	Mar 18	Apr 18	May 18	Jun 18	Jul 18	Aug 18	Sep 18	Oct 18	Nov 18	Dec 18
--------	--------	--------	--------	--------	--------	--------	--------	--------	--------	--------	--------

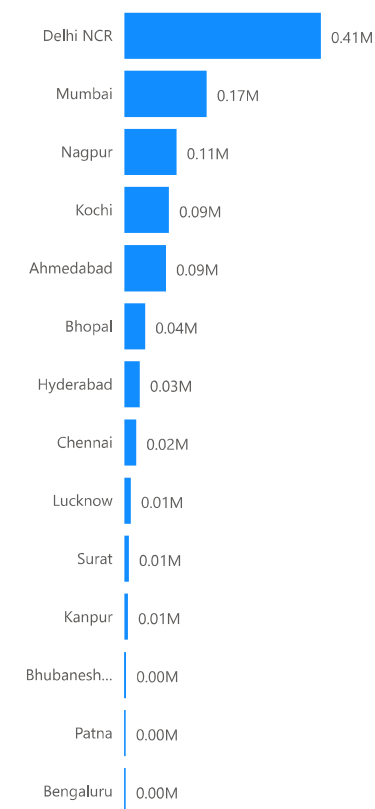
Revenue Trend



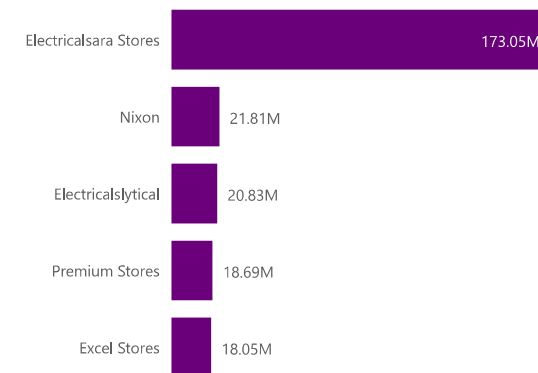
Total_Revenue by markets_name



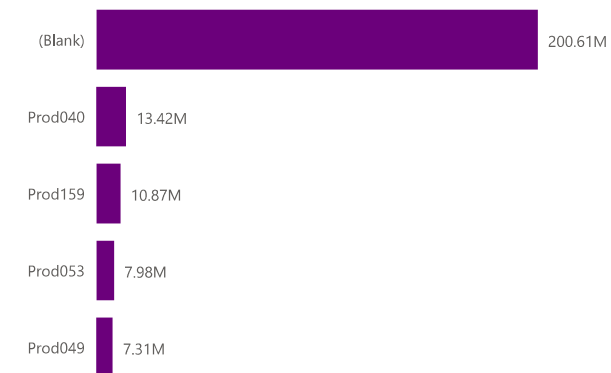
Total_Qty by markets_name



Top 5 customers



Top 5 Products



984.87...

Total_Revenue

2M

Total_Qty

2017

2018

2019

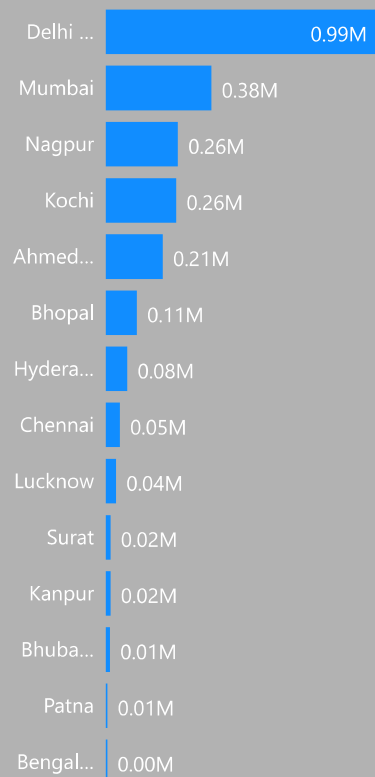
2020

Jun
17Jul
17Aug
17Sep
17Oct
17Nov
17Dec
17Jan
18Feb
18Mar
18Apr
18May
18

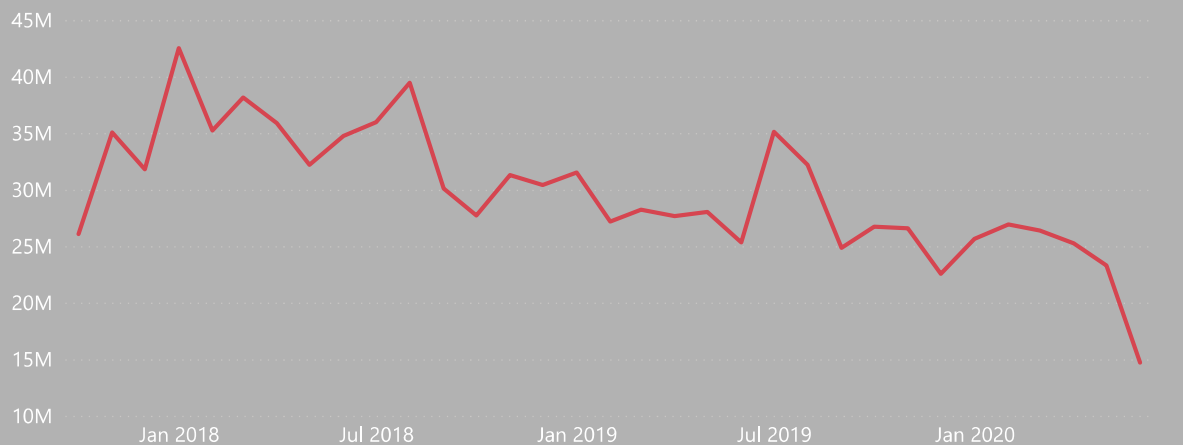
>

Total_Revenue by
markets_name

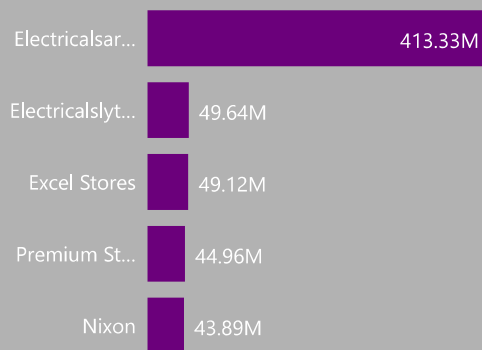
Total_Qty by markets_name



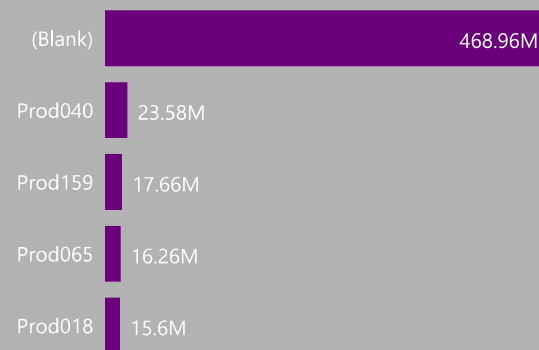
Revenue Trend



Top 5 customers



Top 5 Products



984.87...

Total_Revenue

2M

Total_Qty

2017

2018

2019

2020

Jun
17Jul
17Aug
17Sep
17Oct
17Nov
17Dec
17Jan
18Feb
18Mar
18Apr
18May
18

>

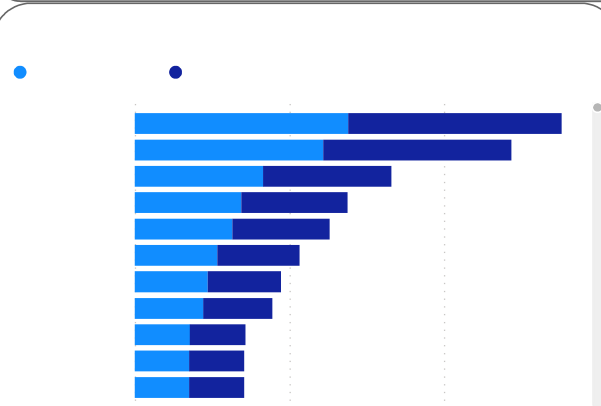
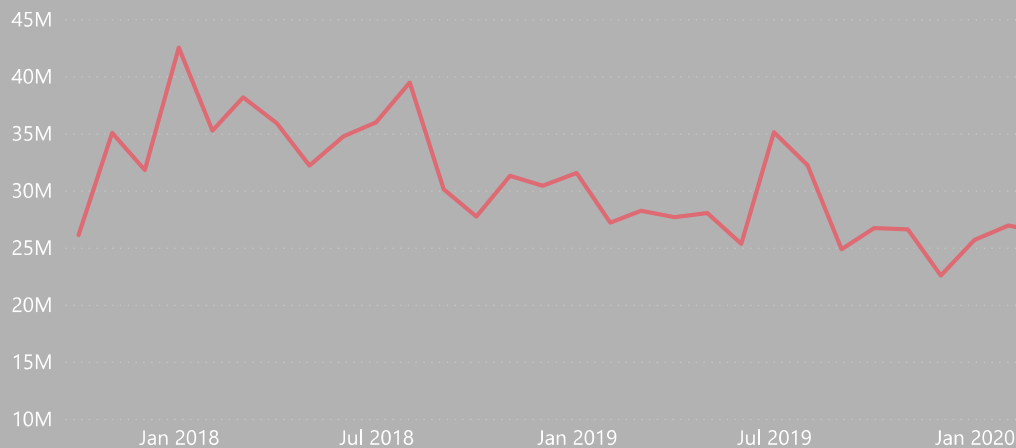
Total_Revenue by markets_name

Delhi N...	519.57M
Mumbai	150.08M
Ahmeda...	132.31M
Bhopal	58.61M
Nagpur	55.03M
Kochi	18.81M
Chennai	18.04M
Kanpur	13.58M
Hyderab...	7.44M
Patna	4.43M
Lucknow	3.09M
Surat	2.61M
Bhuban...	0.89M
Bengaluru	0.37M

Total_Qty by markets_name

Delhi ...	0.99M
Mumbai	0.38M
Nagpur	0.26M
Kochi	0.26M
Ahmed...	0.21M
Bhopal	0.11M
Hydera...	0.08M
Chennai	0.05M
Lucknow	0.04M
Surat	0.02M
Kanpur	0.02M
Bhuba...	0.01M
Patna	0.01M
Bengal...	0.00M

Revenue Trend



product_code	Cus001	Cus002	Cus003	C
Prod318	49,566.00	1,789,156.00	8,808,080.00	
Prod316	727,339.00	287,032.00		
Prod324	896,536.00			
Prod329	61,889.00			
Prod334		3,281,514.00	2,664,100.00	
Prod332				
Prod040	2,280,636.00			
Prod319	2,965,403.00			
Prod304	179,385.00	1,185.00		
Prod159	1,354,341.00			
Prod339	509,624.00	135,826.00		
Prod310	247,053.00	750.00		
Prod065	100,249.00	22,211.00	2,735,062.00	
Prod326			2,241,421.00	
Prod018				
Prod053		755,791.00		
Total	28,648,916.00	17,739,351.00	49,115,620.00	