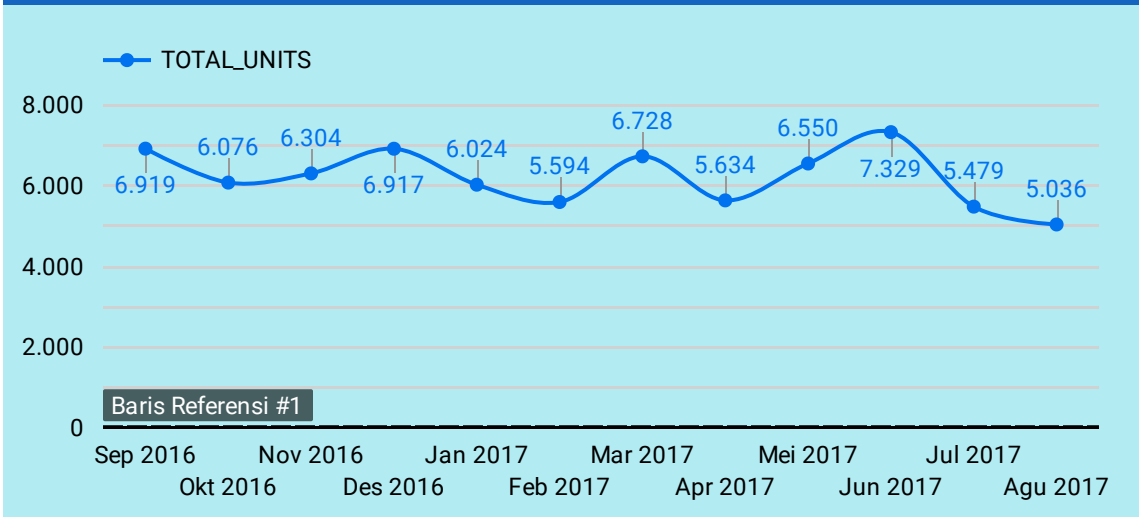
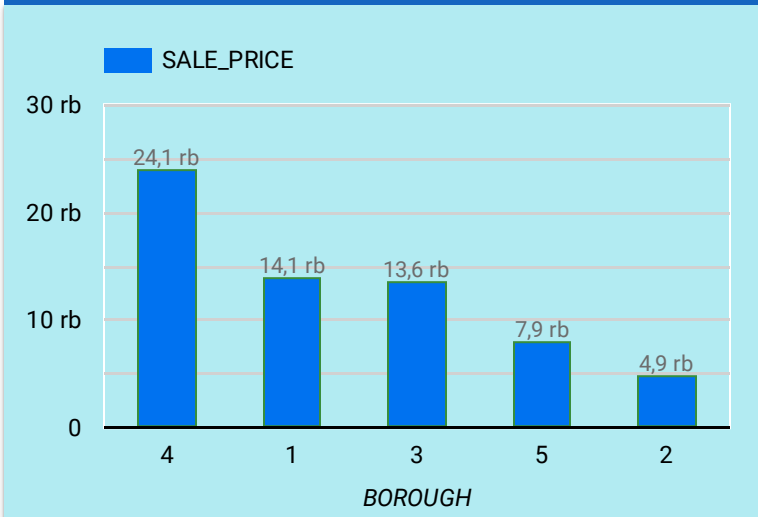


# NEW YORK PROPERTY SALES DASHBOARD

## Sales Report by Total Unit



## Borough by Sale Price



SALE\_PRICE  
63,9 M

TOTAL\_UNITS  
2,2 jt

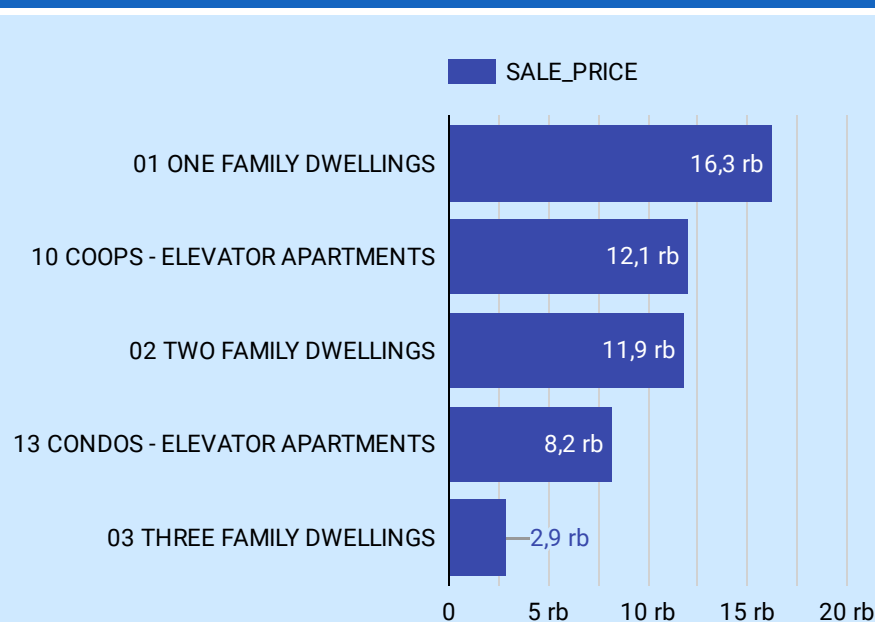
BLOCK  
331,2 jt

## Top 10 Neighborhood

	NEIGHBORHOOD	Record Count ▾
1.	FLUSHING-NORTH	2.297
2.	UPPER EAST SIDE (5...	1.560
3.	BEDFORD STUYVESA...	1.297
4.	UPPER WEST SIDE (5...	1.241
5.	UPPER EAST SIDE (7...	1.215
6.	BOROUGH PARK	1.140
7.	BAYSIDE	1.096
8.	MIDTOWN EAST	1.066
9.	ASTORIA	1.036
10.	FOREST HILLS	968

1 - 10 / 252 < >

## Top 5 Building Class Category



## Price Classification

