



Adventure Works | Sales Overview

25K

Total Orders

293

Total Product

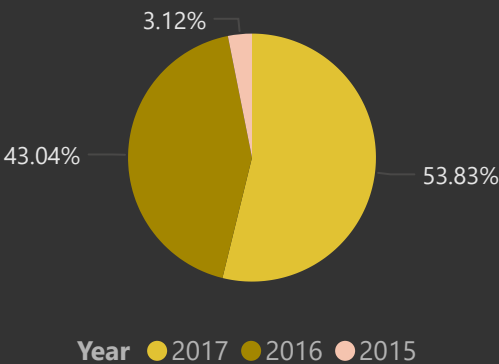
84174

Total Unit Sold

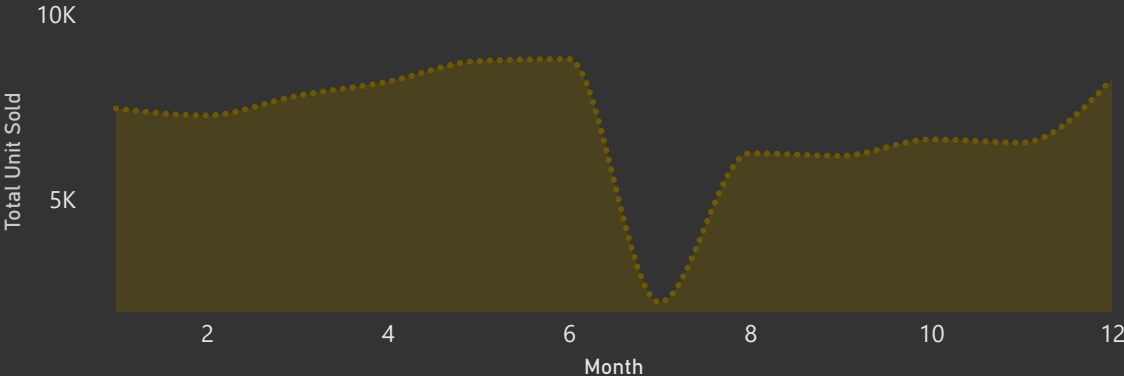
3.35

Avg Units per Order

Total Unit Sold by Year



Total Unit Sold by Month

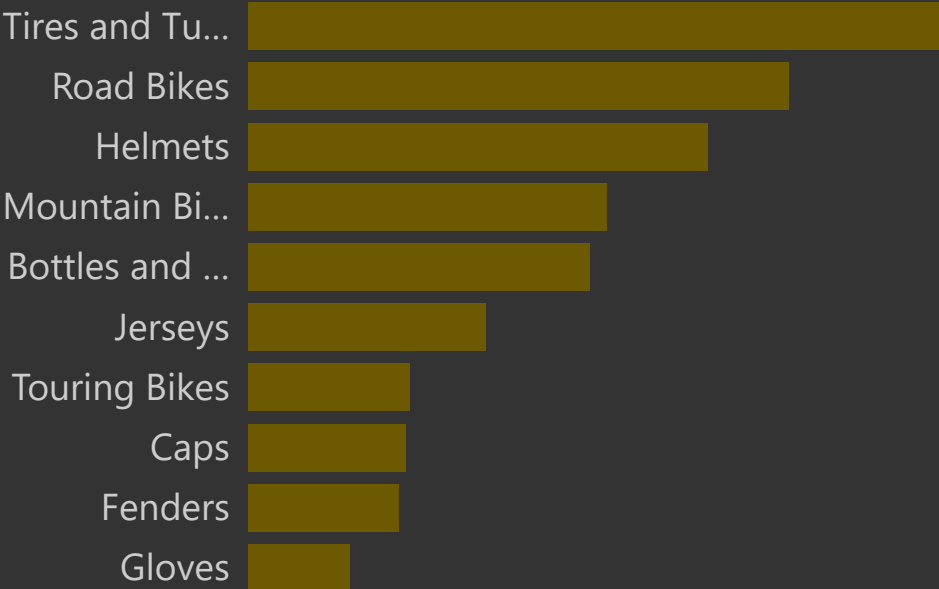


Total Unit Sold by Country



Sub category	Total Orders	Total Customer	Total Unit Sold	Total Product
Tires and Tubes	9084	7924	29772	11
Road Bikes	7099	5728	7099	43
Helmets	6034	5620	6034	3
Mountain Bikes	4706	3950	4706	32
Bottles and Cages	4485	4288	15106	3
Jerseys	3113	2997	3113	8
Touring Bikes	2124	2100	2124	22
Caps	2062	2013	4151	1
Fenders	1975	1965	3960	1

Total Orders by Sub category



Total Orders