

PRISM INSURANCE PVT.LTD.

PolicyNumber
All

ClaimNumber
All

CustomerID
All

PremiumAmount
5.98M

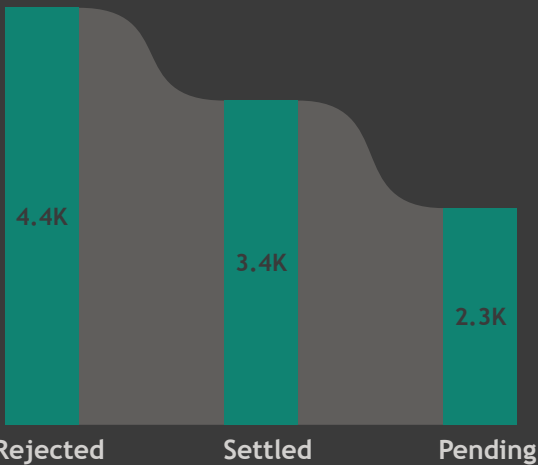
Coverage Amount
600.55M

Sum of ClaimAmount
16.91M

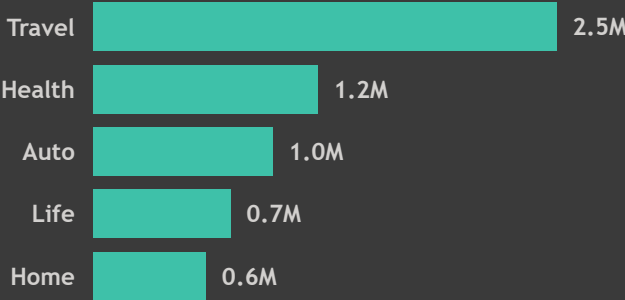
Female
5001

Male
5003

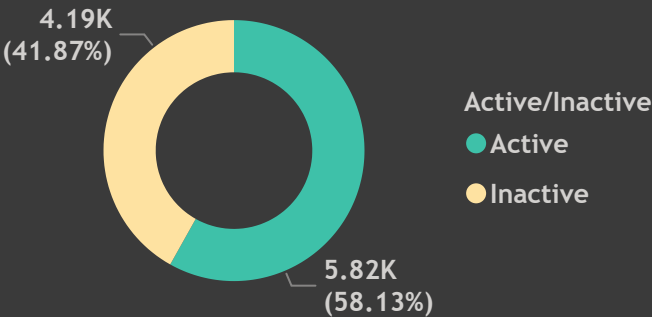
No.of Claims by Claim Status



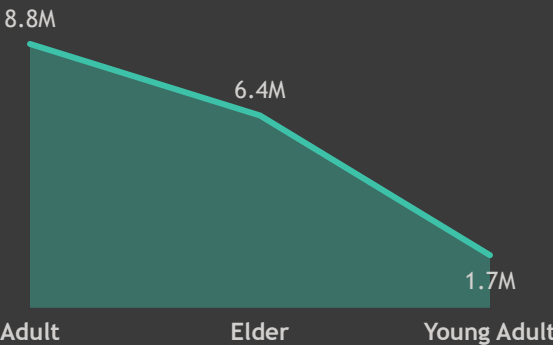
Premium Amount by Policy Type




Count of Active/Inactive Policies



Claim Amount by Age Group



PolicyType	Pending	Rejected	Sett
Auto	2,08,10,615.30	4,06,71,711.59	3
Health	2,76,82,791.20	5,24,01,928.42	4
Home	1,30,01,816.73	2,74,06,202.63	2
Life	1,72,59,587.93	3,37,22,751.49	2
Travel	5,72,47,694.90	10,73,95,611.51	8
Total	13,60,02,506.05	26,15,98,205.64	20,

	CustomerID	PolicyNumber	ClaimNumber	Age	Gender	CoverageAmount	Year	Quarter	Month	Day	PremiumAmount	Year	Quarter	Month	Day	PolicyType	ClaimStatus	Year	Quarter
	C10	P10	C10	44	Male	88,203.38	2024	Qtr 3	August	15	607.42	2023	Qtr 3	August	15	Travel	Pending	2023	Qtr 4
	C100	P100	C100	23	Male	87,942.50	2024	Qtr 4	December	6	690.52	2023	Qtr 4	December	6	Travel	Settled	2024	Qtr 2
	C1006	P1006	C1006	46	Male	53,043.28	2024	Qtr 3	September	11	208.67	2023	Qtr 3	September	11	Travel	Rejected		
	C1009	P1009	C1009	34	Female	18,900.37	2024	Qtr 3	August	9	367.12	2023	Qtr 3	August	9	Travel	Rejected		
	C1010	P1010	C1010	50	Male	28,388.56	2024	Qtr 3	August	16	213.26	2023	Qtr 3	August	16	Travel	Pending	2023	Qtr 4
	C1011	P1011	C1011	40	Female	96,734.30	2024	Qtr 4	November	11	439.98	2023	Qtr 4	November	11	Travel	Pending	2024	Qtr 3
	C1012	P1012	C1012	66	Male	85,012.57	2025	Qtr 1	March	29	104.86	2024	Qtr 1	March	29	Travel	Settled	2024	Qtr 2
	C1014	P1014	C1014	53	Male	30,079.07	2025	Qtr 1	January	20	707.11	2024	Qtr 1	January	20	Travel	Pending	2024	Qtr 1
	C1017	P1017	C1017	32	Female	23,762.16	2025	Qtr 3	July	5	803.14	2024	Qtr 3	July	5	Travel	Rejected		
	C1018	P1018	C1018	61	Male	1,02,577.04	2024	Qtr 3	September	24	406.41	2023	Qtr 3	September	24	Travel	Rejected		
	C1019	P1019	C1019	19	Female	32,892.17	2025	Qtr 1	January	14	321.82	2024	Qtr 1	January	14	Travel	Settled	2024	Qtr 1
	C1021	P1021	C1021	29	Female	1,02,242.05	2025	Qtr 1	March	25	594.64	2024	Qtr 1	March	25	Travel	Settled	2024	Qtr 2
	C1023	P1023	C1023	45	Female	21,260.00	2024	Qtr 4	December	2	1,071.56	2023	Qtr 4	December	2	Travel	Rejected		
	C1025	P1025	C1025	36	Female	1,07,525.23	2025	Qtr 2	May	2	353.75	2024	Qtr 2	May	2	Travel	Rejected		
	C1028	P1028	C1028	51	Male	71,319.90	2024	Qtr 3	July	30	335.96	2023	Qtr 3	July	30	Travel	Rejected		
	C103	P103	C103	20	Female	26,044.73	2024	Qtr 4	November	15	1,038.13	2023	Qtr 4	November	15	Travel	Settled	2024	Qtr 2
	C1031	P1031	C1031	31	Female	81,807.89	2024	Qtr 4	October	7	1,044.65	2023	Qtr 4	October	7	Travel	Pending	2024	Qtr 1
	C1036	P1036	C1036	41	Male	72,672.72	2025	Qtr 2	April	19	650.38	2024	Qtr 2	April	19	Travel	Settled	2024	Qtr 4
	C104	P104	C104	62	Male	51,939.46	2025	Qtr 2	April	11	1,013.12	2024	Qtr 2	April	11	Travel	Pending	2024	Qtr 2
	C1040	P1040	C1040	52	Male	20,539.19	2025	Qtr 2	April	3	929.81	2024	Qtr 2	April	3	Travel	Settled	2025	Qtr 1
	C1041	P1041	C1041	50	Female	41,057.92	2024	Qtr 4	October	28	570.80	2023	Qtr 4	October	28	Travel	Rejected		
	C1043	P1043	C1043	76	Female	40,477.52	2025	Qtr 2	May	11	226.74	2024	Qtr 2	May	11	Travel	Settled	2024	Qtr 3
	C1045	P1045	C1045	61	Female	83,741.63	2024	Qtr 3	July	22	253.85	2023	Qtr 3	July	22	Travel	Rejected		
	C1047	P1047	C1047	47	Female	39,883.98	2024	Qtr 4	November	20	688.53	2023	Qtr 4	November	20	Travel	Pending	2024	Qtr 3
	C1048	P1048	C1048	56	Male	44,786.30	2025	Qtr 1	February	16	442.55	2024	Qtr 1	February	16	Travel	Rejected		
	C1049	P1049	C1049	68	Female	1,08,791.26	2025	Qtr 1	February	17	231.83	2024	Qtr 1	February	17	Travel	Rejected		
	C105	P105	C105	49	Female	95,106.67	2025	Qtr 1	February	3	318.40	2024	Qtr 1	February	3	Travel	Settled	2024	Qtr 3
	C1054	P1054	C1054	64	Male	69,836.88	2024	Qtr 3	August	25	433.15	2023	Qtr 3	August	25	Travel	Rejected		
	C1056	P1056	C1056	59	Male	47,517.70	2024	Qtr 3	August	12	778.19	2023	Qtr 3	August	12	Travel	Settled	2023	Qtr 4
	C1058	P1058	C1058	56	Male	98,713.33	2025	Qtr 2	May	5	783.15	2024	Qtr 2	May	5	Travel	Rejected		
	C106	P106	C106	20	Male	59,257.97	2024	Qtr 4	November	29	319.44	2023	Qtr 4	November	29	Travel	Settled	2024	Qtr 2
	C1062	P1062	C1062	54	Male	76,065.86	2025	Qtr 3	July	8	528.78	2024	Qtr 3	July	8	Travel	Pending	2025	Qtr 2
	C1063	P1063	C1063	77	Female	74,102.38	2025	Qtr 2	May	22	675.04	2024	Qtr 2	May	22	Travel	Settled	2025	Qtr 1
	C1066	P1066	C1066	56	Male	51,038.53	2025	Qtr 1	February	12	125.61	2024	Qtr 1	February	12	Travel	Rejected		
	C107	P107	C107	52	Female	11,793.97	2025	Qtr 1	March	31	707.71	2024	Qtr 1	March	31	Travel	Settled	2024	Qtr 4
	C1070	P1070	C1070	23	Male	58,130.25	2025	Qtr 1	February	8	444.17	2024	Qtr 1	February	8	Travel	Rejected		