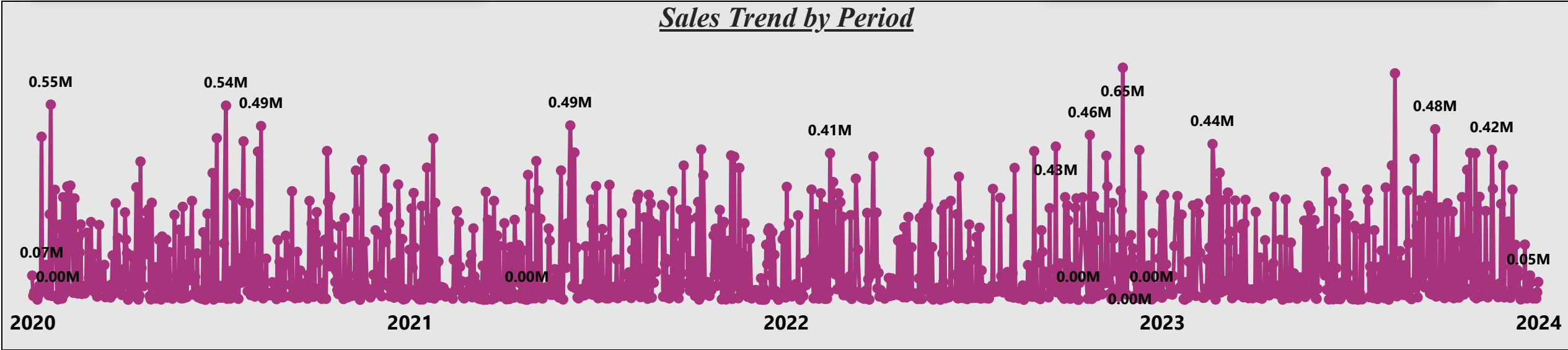


3510

Number of Orders

50

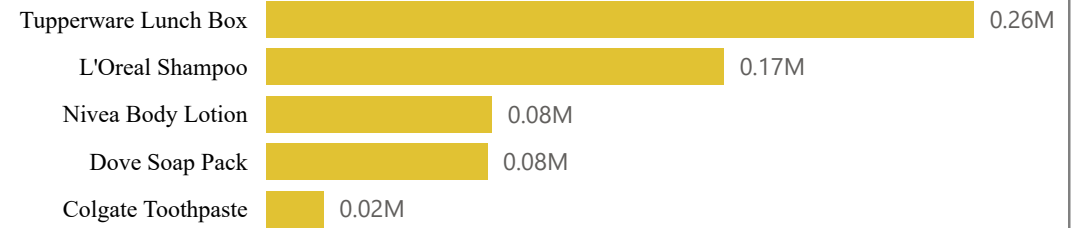
Number of Customers



Top 5 Products by Sales



Bottom 5 Products by Sales



Top 5 Products by Quantity



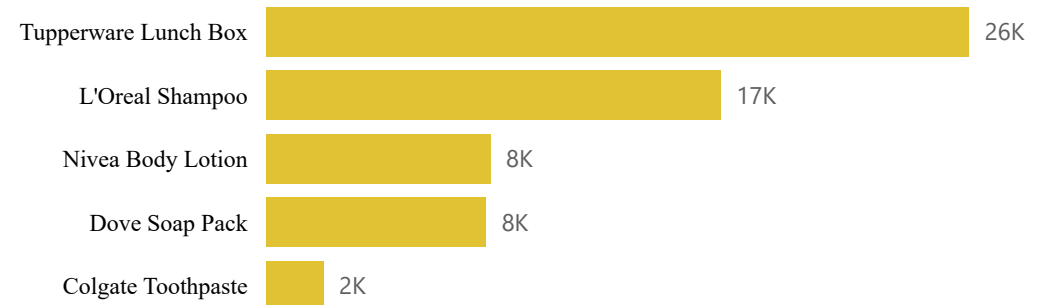
Bottom 5 Products by Quantity

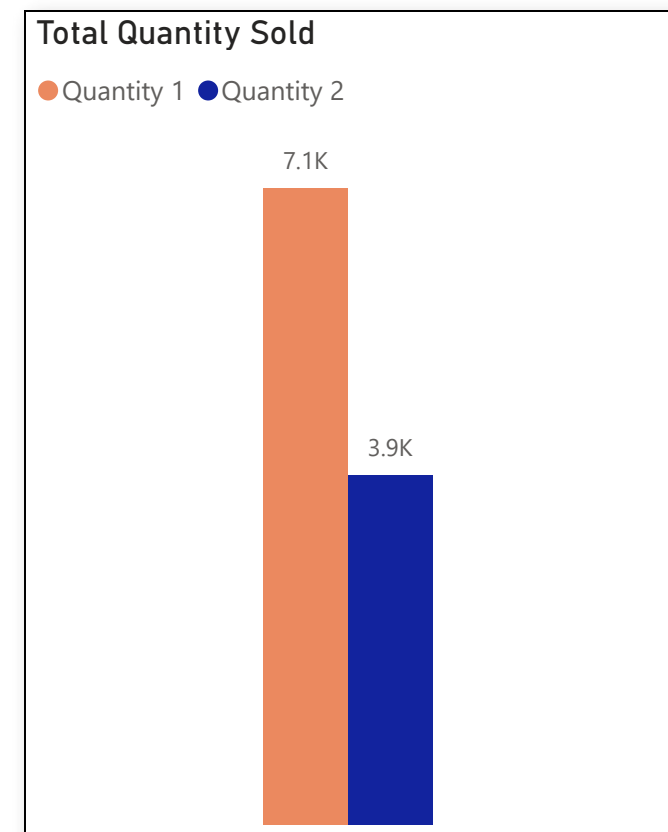
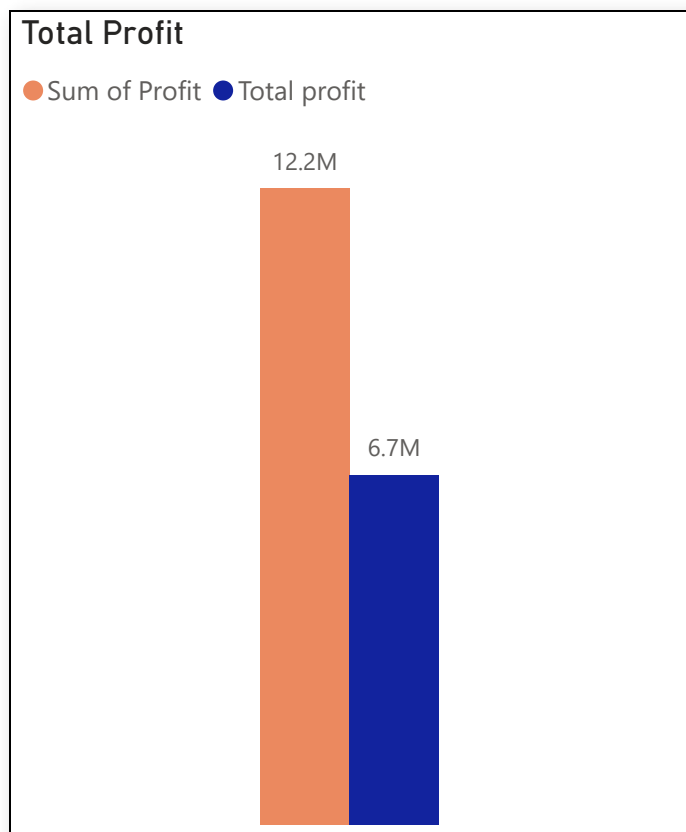
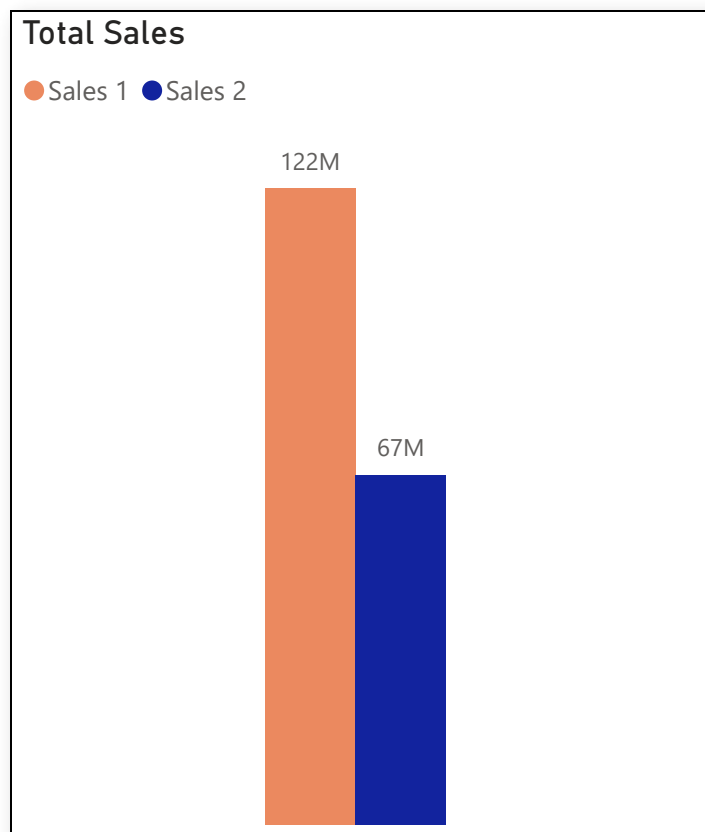
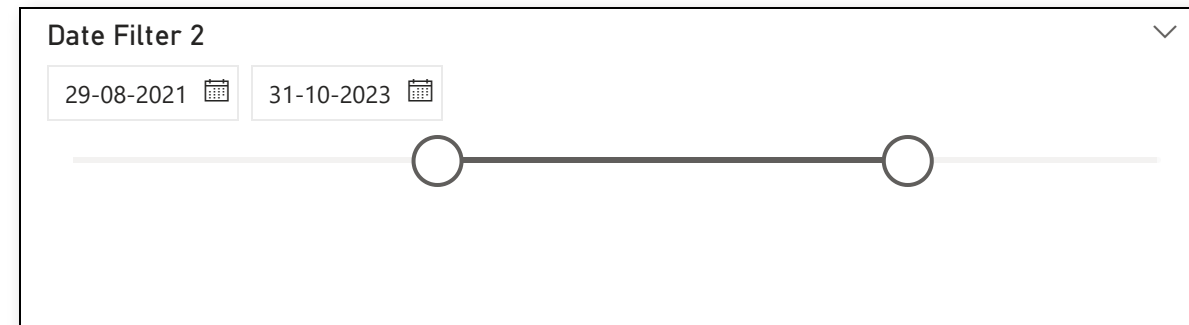






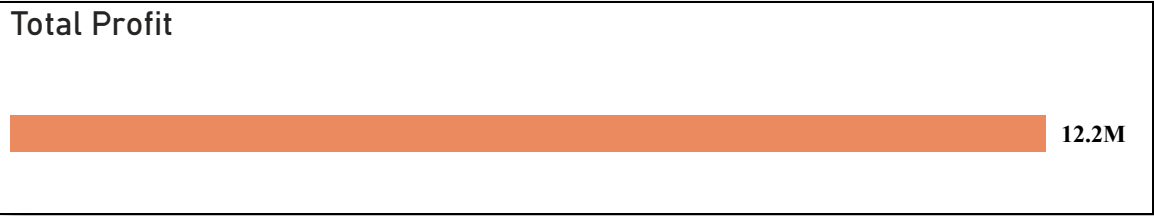

Top 5 Products by Profit



Bottom 5 Products by Profit







Promotion Name

All

CustomerID	Order ID	Date (dd/mm/yyyy)	Discount Percentage	Discount Value	Net Sales	Price Per Unit (INR)	Product ID	Sum of Profit	Promo
1	29	30 January 2020	0.00	0.00	2,299.00	2299	P018	229.90	0
1	59	11 February 2020	0.00	0.00	4,497.00	1499	P011	449.70	0
1	87	28 February 2020	0.00	0.00	4,398.00	2199	P010	439.80	0
1	160	07 March 2020	0.00	0.00	20,998.00	10499	P017	2,099.80	0
1	207	17 March 2020	0.00	0.00	5,998.00	2999	P012	599.80	0
1	222	20 April 2020	20.00	13,999.80	55,999.20	69999	P002	5,599.92	PR001
1	268	30 April 2020	20.00	879.60	3,518.40	2199	P010	351.84	PR001
1	310	02 May 2020	20.00	5,199.60	20,798.40	12999	P020	2,079.84	PR001
1	424	22 May 2020	20.00	2,599.80	10,399.20	12999	P020	1,039.92	PR001
1	435	01 June 2020	0.00	0.00	89,999.00	89999	P003	8,999.90	0
1	496	02 June 2020	0.00	0.00	47,997.00	15999	P013	4,799.70	0
1	506	15 June 2020	0.00	0.00	4,497.00	1499	P011	449.70	0
1	553	24 June 2020	0.00	0.00	4,497.00	1499	P011	449.70	0
1	561	28 June 2020	0.00	0.00	10,497.00	3499	P009	1,049.70	0
1	752	18 July 2020	50.00	199.50	199.50	399	P030	19.95	PR004
1	788	30 July 2020	0.00	0.00	10,998.00	5499	P008	1,099.80	0
1	811	01 September 2020	0.00	0.00	12,999.00	12999	P020	1,299.90	0
1	820	22 October 2020	0.00	0.00	79,999.00	79999	P001	7,999.90	0
1	888	27 November 2020	0.00	0.00	21,199.00	21199	P016	2,119.90	0
Total								1,22,30,791.26	