

# Homework 2

Name: Amey Bhide

## Online Quiz System Screenshots

### 1. Register Screen:

The screenshot shows a web browser at localhost:3001/register. The page has a dark header with the text "Online Quiz". The main content area is light gray and contains a white registration form. The form has the title "Register" and four input fields: "Full Name", "Email", "Password", and a dropdown menu for "Student". Below these fields is a green "Register" button. At the bottom of the form, there is a link: "Already have an account? [Login](#)".

### 2. Login Screen:

The screenshot shows a web browser at localhost:3001/login. The page has a dark header with the text "Online Quiz". The main content area is light gray and contains a white login form. The form has the title "Login" and two input fields: "Email" and "Password". Below these fields is a green "Login" button. At the bottom of the form, there is a link: "Don't have an account? [Register here](#)".

### Teacher Workflow:

#### 1. Dashboard after teacher Login

The screenshot shows the teacher dashboard after login. The dark header contains the text "Online Quiz" on the left and "Welcome, amey@example.com (teacher)" on the right, with "Go to Dashboard" and "Logout" buttons. The main content area is light gray. It starts with a "Welcome, Amey!" message and a "Create New Quiz" button. Below this is a section titled "Your Quizzes". It contains a card for a "Sample Quiz" (Test Quiz) with "View Submissions", "Edit", and "Delete" buttons.

## 2. Creating Quiz

Online Quiz

Welcome, amey@example.com (teacher) [Go to Dashboard](#) [Logout](#)

Create Quiz

Title:

Sample Test Quiz

Description:

Creating for testing purposes

Duration (minutes):

50

Questions

Question 1:

What is 2+2

Options:

1

2

3

4

Correct Option (0-3):

3

3

4

Correct Option (0-3):

3

Question 2:

What is 3+2

Options:

1

4

6

5

Correct Option (0-3):

3

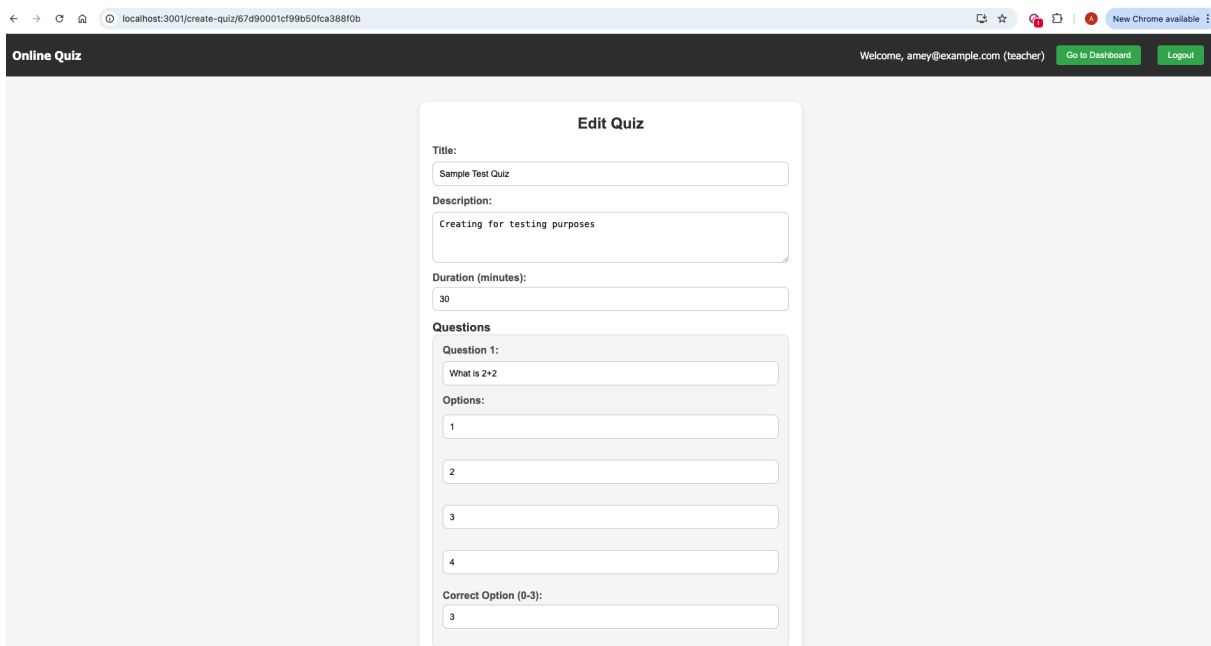
Add Question

Create Quiz

### 3. Quiz Created

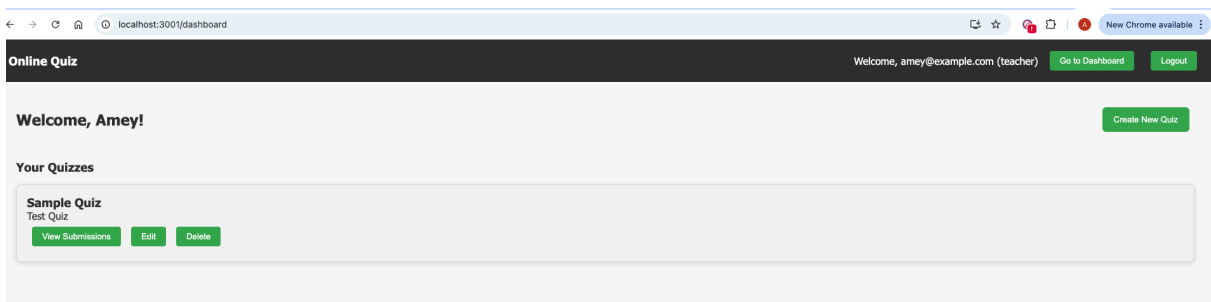
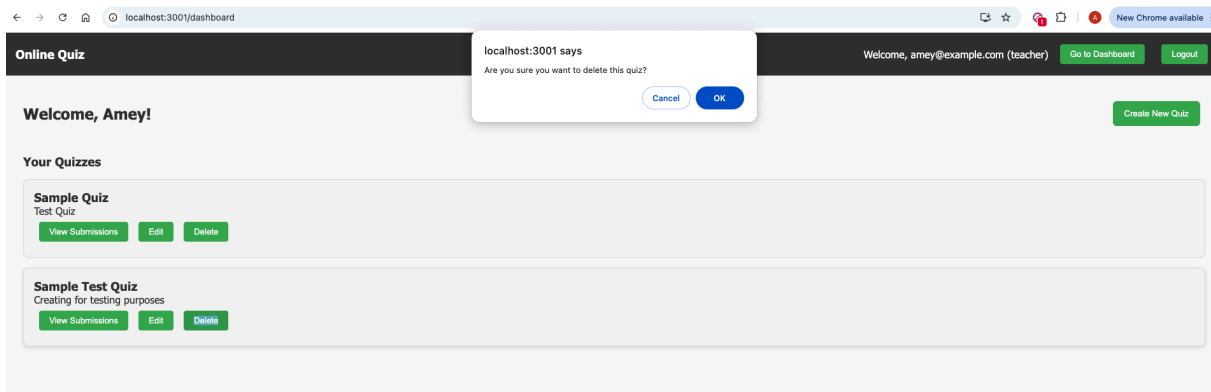


### 4. Editing Quiz

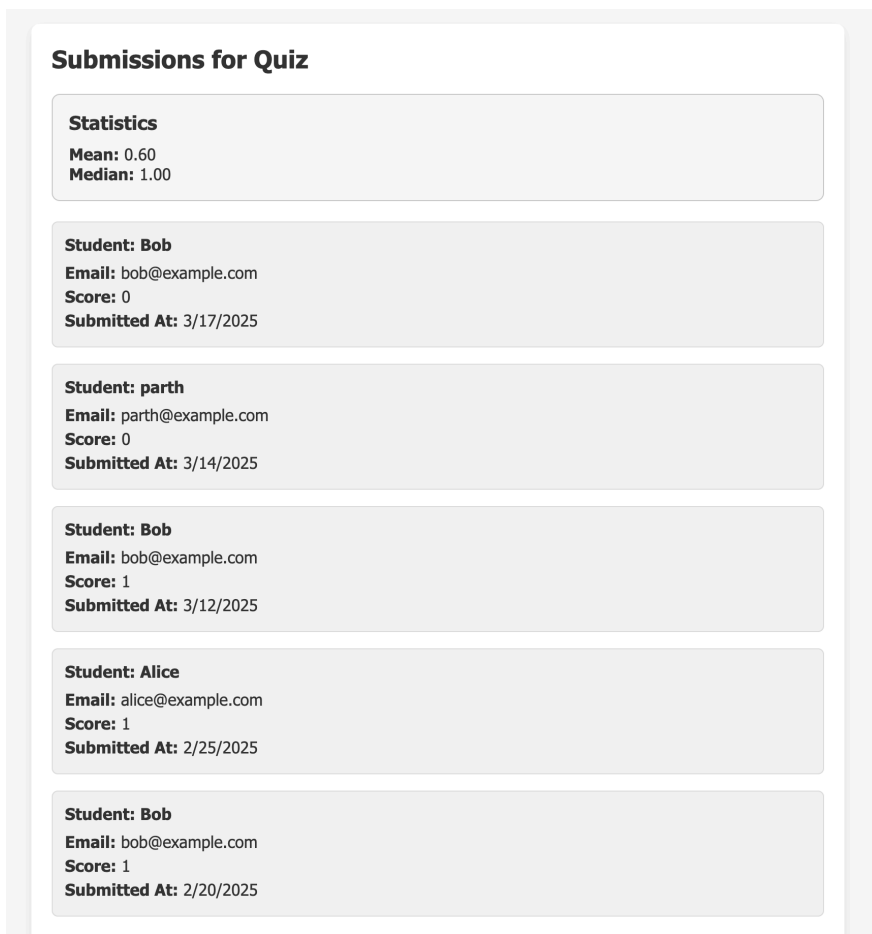


### 5. Deleting Quiz



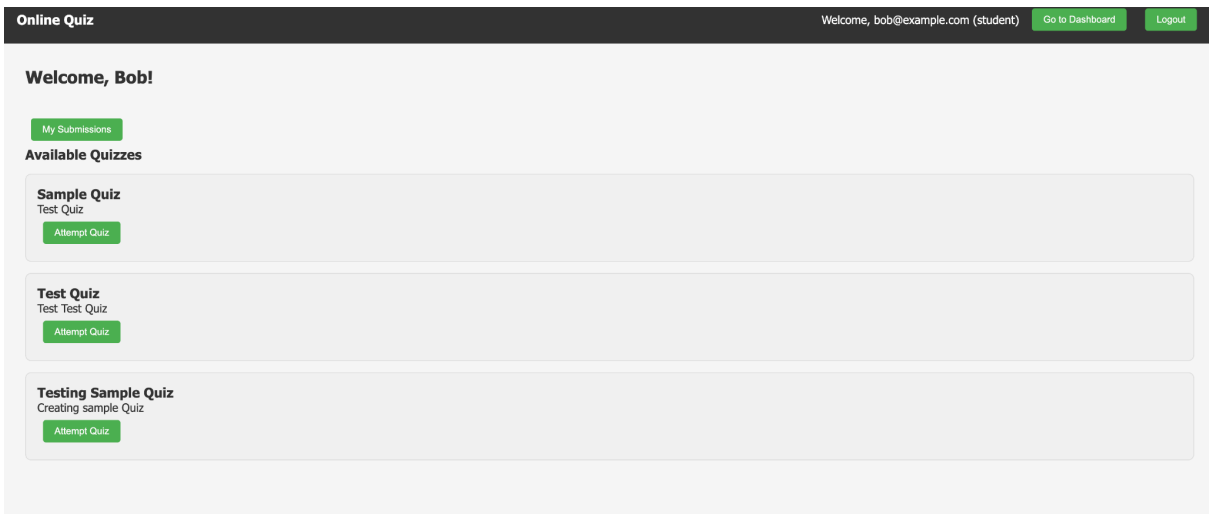


## 6. View Submissions of a particular quiz

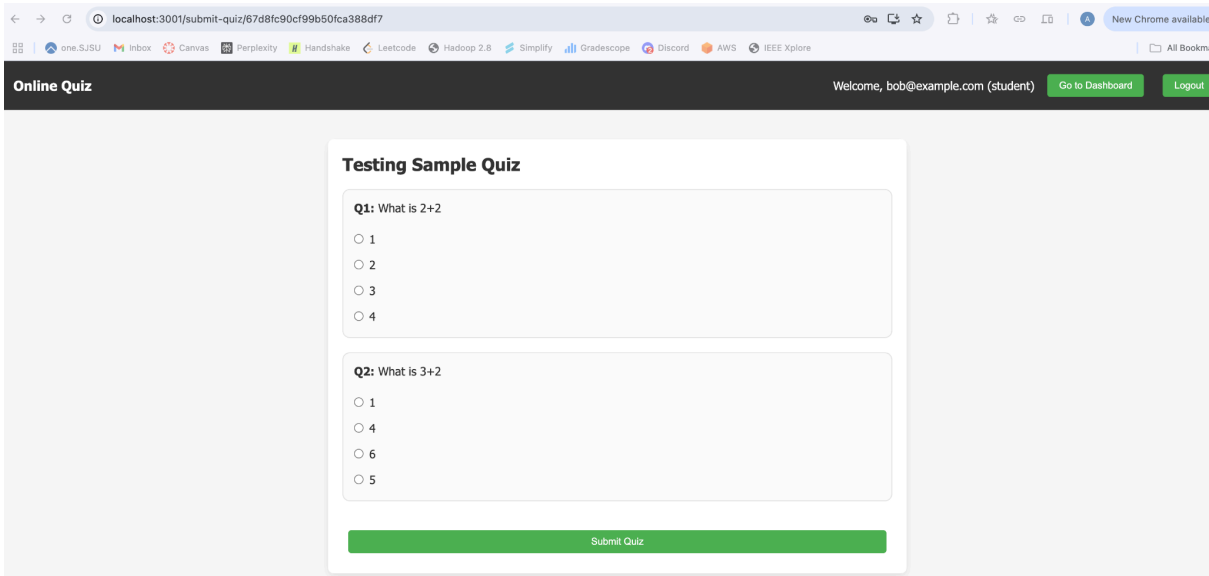


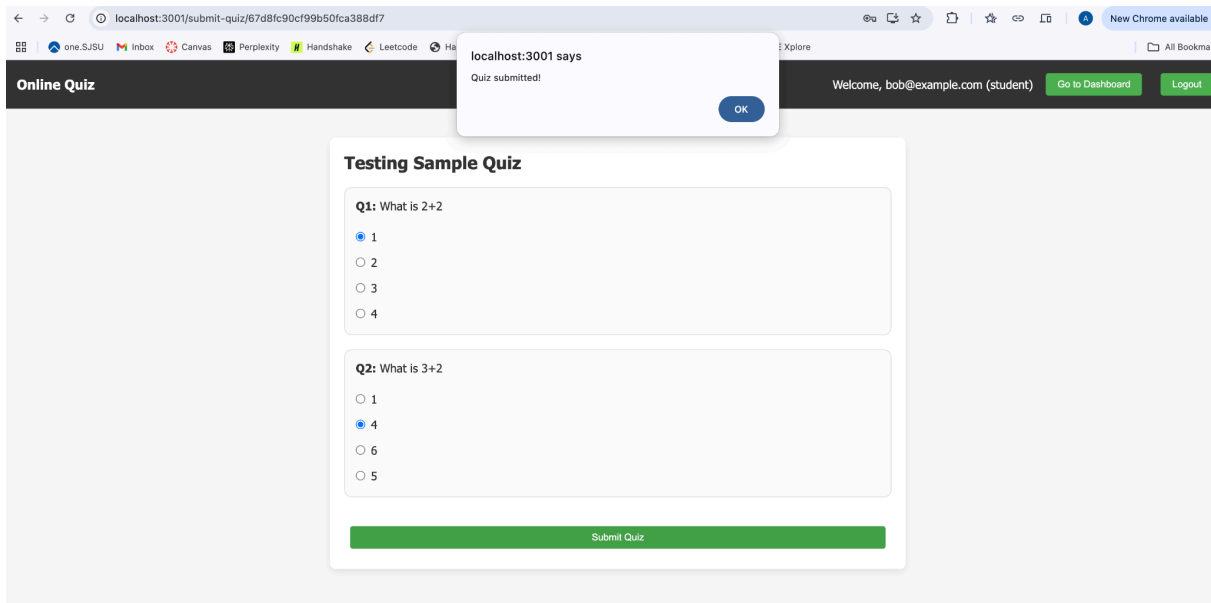
# Student Workflow

## 1. Dashboard after student login:



## 2. Attempting Quiz





### 3. Checking My submissions

