































	tench	English springer	cas cassette player	chain saw	church	French horn	garbage truck	go-kart	golf ball	parachute
Parameter $\theta$										
Observation $x$										
Mean										
Std.Dev	