

HR Data Insights

91.82%

Presence %

9.44%

WFH %

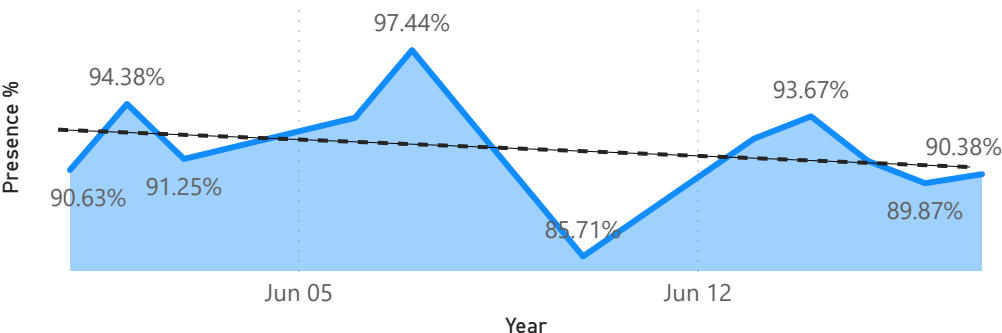
1.18%

SL %

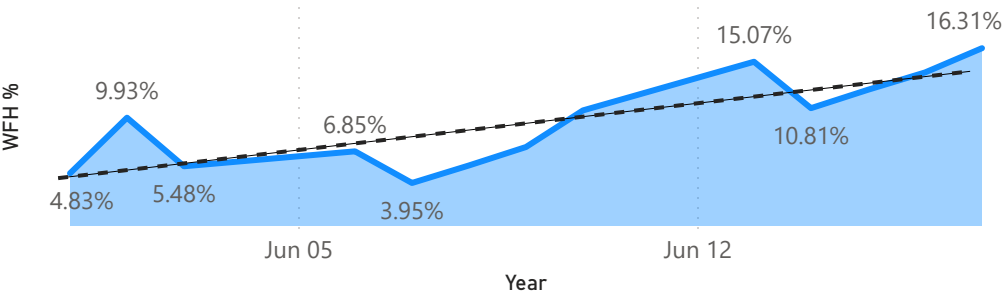
Employee Name	Presence %	WFH %	SL %
Ayanna Atkins	0.00%	0.00%	7.69%
Trystan Ortega	45.45%	0.00%	0.00%
Emma Freeman	61.54%	0.00%	19.23%
Miley Combs	61.54%	0.00%	0.00%
Ana Little	66.67%	0.00%	0.00%
Jovani Pope	66.67%	0.00%	0.00%
Miya Hampton	69.23%	0.00%	0.00%
Rodrigo Price	69.23%	11.11%	7.69%
Quincy Mendez	76.92%	10.00%	0.00%
Total	91.82%	9.44%	1.18%

Employee Name	01/06/2022	02/06/2022	03/06/2022	06/06/2022
Alexander Davenport	WFH	WFH	WFH	WFH
Gustavo Ritter	WFH	WFH	WFH	WFH
Leslie Navarro				
Makai Hardy				
Aditya Walls	P	P	P	P
Adriel Pace	P	P	P	WFH
Adyson Moyer	P	P	P	P
Alyson Huber	P	P	P	P
Total	HSL	HLWP	BL	BRL

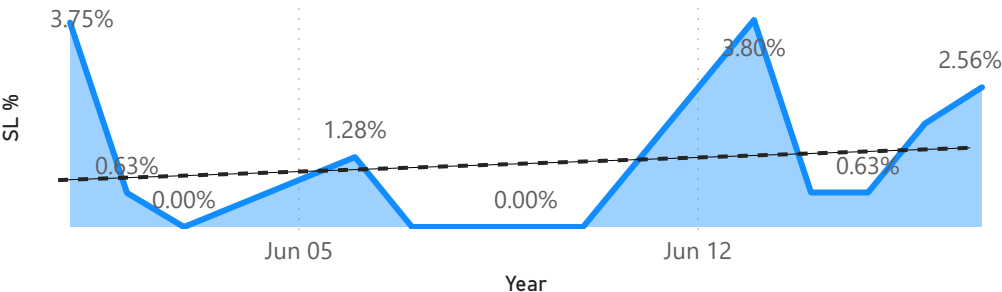
Presence Trend



Work From Home Trend



Sick Leave Trend



Apr 22

May 22

Jun 22

Day of Week Presence %

Day of Week	Presence %
Fri	89.15%
Mon	92.99%
Thu	91.31%
Tue	95.54%
Wed	91.74%
Total	91.82%

Day of Week WFH %

Day of Week	WFH %
Fri	10.74%
Mon	10.96%
Thu	10.44%
Tue	7.33%
Wed	7.62%
Total	9.44%

Day of Week SL %

Day of Week	SL %
Fri	0.85%
Mon	2.55%
Thu	0.85%
Tue	0.32%
Wed	1.48%
Total	1.18%