

# BANK LOAN REPORT | SUMMARY



## MENU

SUMMARY

OVERVIEW

DETAILS

## PURPOSE

All

## GRADE

All

## STATE

All

Total Loan Applications

38.6K

MTD

4.3K

MOM

6.9%

Total Funded Amount

\$435.8M

MTD

\$54.0M

MOM

13.0%

Total Amount Received

\$473.1M

MTD

\$58.1M

MOM

15.8%

Avg Interest Rate

12.05%

MTD

12.4%

MOM

3.5%

Avg DTI

13.33%

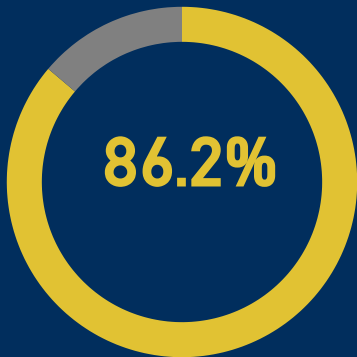
MTD

13.7%

MOM

2.7%

## GOOD LOAN ISSUED



Good Loan Applications

33.2K

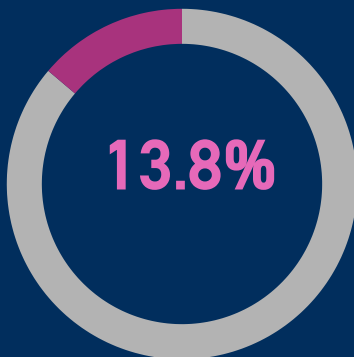
Good Loan Funded Amount

\$370.2M

Good Loan Total Recevied

\$435.8M

## BAD LOAN ISSUED



Bad Loan Applications

5.3K

Bad Loan Funded Amount

\$65.5M

Bad Loan Total Recevied

\$37.3M

## LOAN STATUS

Loan Status	Total Loan Applications	Total Funded Amount	Total Amount Received	MTD Funded Amount	MTD Total Amount Reveived	Avg Interest Rate	Avg DTI
Charged Off	5333	\$6,55,32,225.0	\$3,72,84,763.0	\$87,32,775	\$53,24,211	13.879%	14.00%
Current	1098	\$1,88,66,500.0	\$2,41,99,914.0	\$39,46,625	\$49,34,318	15.099%	14.72%
Fully Paid	32145	\$35,13,58,350.0	\$41,15,86,256.0	\$4,13,02,025	\$4,78,15,851	11.641%	13.17%
Grand Total	38576	\$43,57,57,075.0	\$47,30,70,933.0	\$5,39,81,425	\$5,80,74,380	12.049%	13.33%

# BANK LOAN REPORT | OVERVIEW



## MENU

SUMMARY

OVERVIEW

DETAILS

## SELECT MEASURE

Total Amount Received ▾

## GOOD VS BAD LOAN

All ▾

## GRADE

All ▾

## STATE

All ▾

Total Loan Applications

38.6K

MTD

4.3K

MOM

6.9%

Total Funded Amount

\$435.8M

MTD

\$54.0M

MOM

13.0%

Total Amount Received

\$473.1M

MTD

\$58.1M

MOM

15.8%

Avg Interest Rate

12.05%

MTD

12.4%

MOM

3.5%

Avg DTI

13.33%

MTD

13.7%

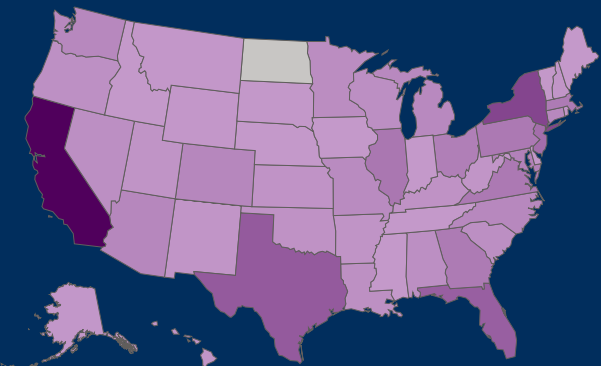
MOM

2.7%

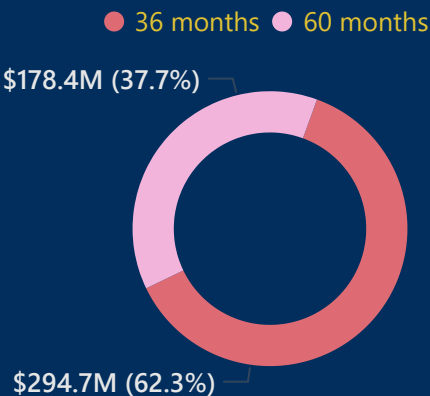
## Total Amount Received by Month



## Total Amount Received by State



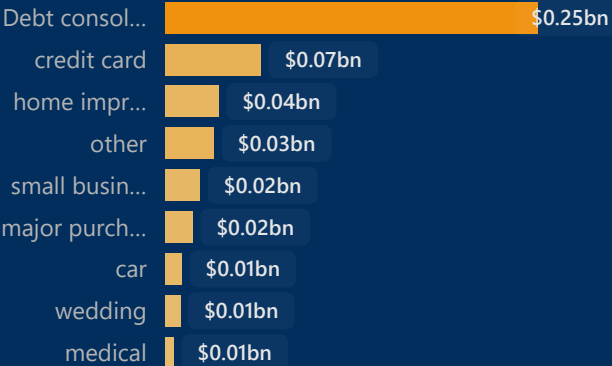
## Total Amount Received by Term




## Total Amount Received by Employee length



## Total Amount Received by Purpose



## Total Amount Received by Home Ownership



# BANK LOAN REPORT | DETAILS



Total Loan Applications

38.6K

MTD

MOM

4.3K

6.9%

Total Funded Amount

\$435.8M

MTD

MOM

\$54.0M

13.0%

Total Amount Received

\$473.1M

MTD

MOM

\$58.1M

15.8%

Avg Interest Rate

12.05%

MTD

MOM

12.4%

3.5%

Avg DTI

13.33%

MTD

MOM

13.7%

2.7%

## MENU

SUMMARY

OVERVIEW

DETAILS

## GOOD VS BAD LOAN

All



## GRADE

All



## STATE

All



Id	Purpose	HomeOwnership	Grade	SubGrade	IssueDate	Funded Amount	Int rate	Installment	Amount Collection
54734	Debt consolidation	RENT	B	B4	09 August 2021	\$25,000.0	11.89%	\$829.1	\$29,330.0
55742	credit card	RENT	B	B5	08 May 2021	\$7,000.0	10.71%	\$228.2	\$8,216.0
57245	Debt consolidation	OWN	C	C2	10 March 2021	\$1,200.0	13.11%	\$40.5	\$1,458.0
57416	Debt consolidation	RENT	C	C3	09 November 2021	\$10,800.0	13.57%	\$366.9	\$13,208.0
58915	Debt consolidation	RENT	B	B3	08 April 2021	\$7,500.0	10.08%	\$162.3	\$5,844.0
59006	credit card	MORTGAGE	C	C5	09 September 2021	\$3,000.0	14.26%	\$102.9	\$3,705.0
61390	credit card	MORTGAGE	A	A5	10 February 2021	\$4,000.0	7.88%	\$125.1	\$4,452.0
61419	Debt consolidation	RENT	D	D2	10 February 2021	\$5,600.0	14.96%	\$194.0	\$6,475.0
62102	Debt consolidation	RENT	B	B1	10 April 2021	\$3,200.0	9.88%	\$103.1	\$3,414.0
65426	car	MORTGAGE	B	B1	09 August 2021	\$4,000.0	11.14%	\$131.2	\$2,755.0
65640	home improvement	MORTGAGE	C	C2	08 May 2021	\$5,000.0	11.34%	\$87.2	\$3,154.0
66431	Debt consolidation	RENT	B	B5	09 February 2021	\$2,525.0	12.21%	\$84.1	\$3,028.0
66749	Debt consolidation	MORTGAGE	C	C4	08 December 2021	\$10,625.0	13.47%	\$360.4	\$12,975.0
66943	Debt consolidation	RENT	B	B4	10 August 2021	\$2,800.0	11.49%	\$61.6	\$3,144.0
66964	Debt consolidation	MORTGAGE	D	D3	08 June 2021	\$7,500.0	13.24%	\$253.6	\$9,129.0
67503	Debt consolidation	MORTGAGE	A	A4	09 October 2021	\$10,000.0	8.59%	\$316.1	\$11,280.0
68163	small business	MORTGAGE	A	A3	10 February 2021	\$3,000.0	7.14%	\$92.8	\$3,342.0
68381	Debt consolidation	RENT	A	A5	08 March 2021	\$6,625.0	8.63%	\$209.5	\$7,542.0