

Credit Card Transaction Report

Q4

Q3

Q2

Q1

week_start_date

All

Gold

Silver

Blue

Platinum

F

M

Low

Med

High

Revenue by Use Chip

Swipe

36M

Chip

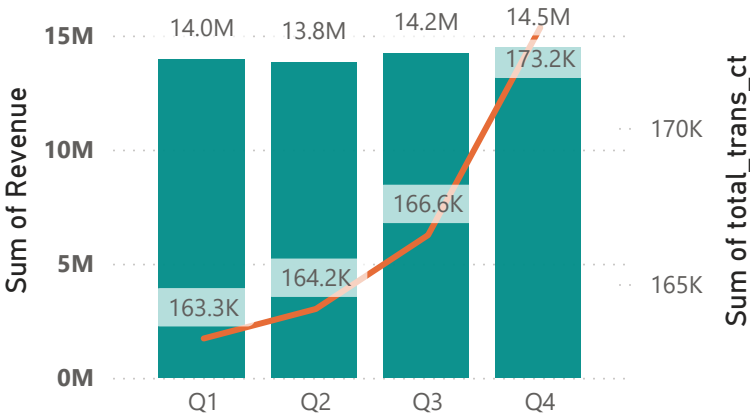
17M

Online

4M

QTR Revenue and Total Trans Count

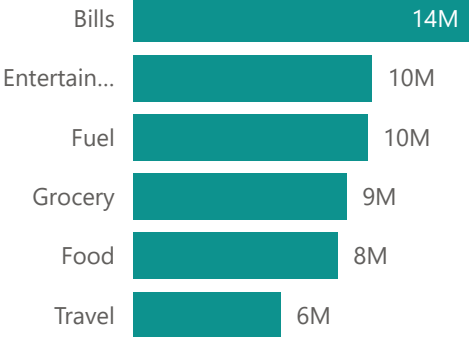
Sum of Revenue Sum of total_trans_ct



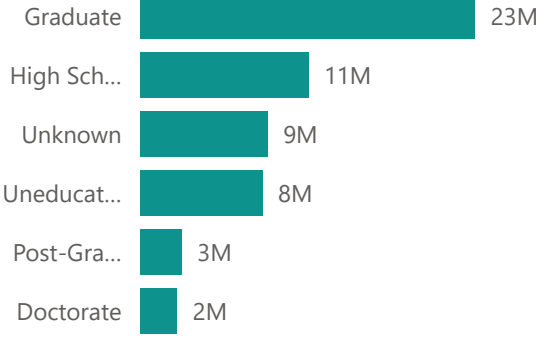
card_category Sum of Revenue Sum of total_trans_amt Sum of interest_earned

Blue	47188612	37840749	6614173
Silver	5659109	4647596	821923
Gold	2533682	2091362	384755
Platinum	1135608	953314	161629
Total	56517011	45533021	7982480

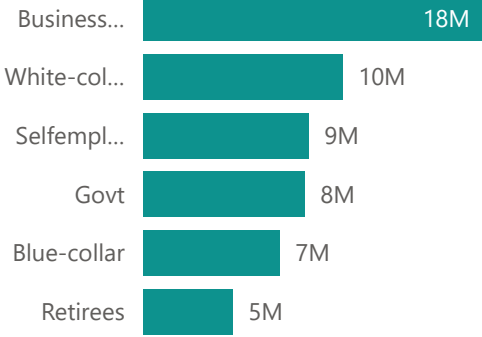
Revenue by Expenditure Type



Revenue by Education



Revenue by Customer Job



Revenue by Card Category

