







































Dahua HDCVI Camera - Price List					
S.No	Image	Model	Description		SP
020 Series					
1		HDW1020RP	1/4" 1Megapixel CMOS, 25/30fps@720P ,High speed, long distance real-time transmission ,Day/Night(ICR), AWB, AGC, BLC, 2D-DNR ,3.6mm fixed lens Max. IR LEDs length 20m, Smart IR,	878	
2		HFW1020RP	1/4" 1Megapixel CMOS, 25/30fps@720P ,High speed, long distance real-time transmission,Day/Night(ICR), AWB, AGC, BLC, 2D-DNR, 3.6mm fixed lens Max. IR LEDs length 20m, Smart IR, IP66, DC12V	1008	
Model (1100 Series)					
1		DH-HAC-HDW1100RP-S2	1/2.9" 1Megapixel CMOS, 25/30fps@720P, High speed, long distance real-time transmission , Day/Night(ICR), AWB, AGC, BLC, 2DNR, 3.6mm fixed lens (6mm optional) , Max. IR LEDs length 20m, Smart IR , DC12V	1008	
2		DH-HAC-HFW1100RP-S2	1/2.9" 1Megapixel CMOS, 25/30fps@720P, High speed, long distance real-time transmission , Day/Night(ICR), AWB, AGC, BLC, 2D-DNR, 6mm fixed lens (3.6mm optional) , Max. IR LEDs length 20m, Smart IR , IP66, DC12V	1138	
3		DH-HAC-HDW1100SP	1/2.9" Megapixel CMOS, 25/30FPS@720P, 3.6mm fixed lens, IR Leds length 20m, High speed, long distance realtime transmission, Plastic Body	1170	
4		DH-HAC-HFW1100SP	1/2.9" Megapixel CMOS, 25/30FPS@720P, 3.6mm fixed lens, IR Leds length 20m, IP66, High speed, long distance realtime transmission	1300	
5		DH-HAC-HFW1100BP-B (Default with bracket)	25/30fps @720P ,1/2.9" 1Megapixel CMOS, 30m IR, ICR, 2.8/3.6/6/8mm lens optional, IR Bullet IP66	2210	
6		DH-HAC-HFW1100BP-B (Default with bracket)	25/30fps @720P ,1/2.9" 1Megapixel CMOS, 50m IR, ICR, 3.6/6/8/12/16mm lens optional, IR Bullet IP66	2470	
7		DH-HAC-HDBW1100R-VF	1/2.9" 1Megapixel CMOS, 25/30fps@720P, 2.7-12mm vari-focal lens High speed, Max. IR LEDs length 30m, IK10, Smart IR, long distance real-time transmission	2925	
8		DH-HAC-HFW1100B-VF-IRE6	1/2.9" 1Megapixel CMOS, 25/30fps@720P, High speed, long distance real-time transmission, Day/Night(ICR), AWB, AGC, BLC, 2D-DNR, 2.7-12mm vari-focal lens, Max. IR LEDs length 60m, Smart IR, IP67, DC12V	3185	
9		DH-HAC-HDW1100EMP-A	1/3" 1Megapixel CMOSMax 30fps@720P , HD and SD output switchable ,3.6mm fixed lens (2.8mm, 6mm optional) , Max. IR length 50m, Smart IR , IP67, DC12V	2015	
One Camera (1200 Series)					
1		DH-HAC-HDW1200RP	1/2.9" 2 MP CMOS, 3.6mm lens, 20mtr	1495	
2		DH-HAC-HFW1200RP	1/2.9" 2 MP CMOS, 3.6mm lens, 20mtr, IP67, plastic Body	1625	
3		DH-HAC-HDW1200SP	1/2.7" 2MP CMOS,3.6mm fixed lens (6mm optional), 30mtr, IP67	1755	
4		DH-HAC-HFW1200SP	1/2.9" 2MegapixelCMOS, 25/30fps@1080P, 25/30/50/60fps@720P, High speed, long distance real-time transmission, HD and SD switchable, OSD Menu, control over coaxial cable, DWDR, Day/Night(ICR),AWB, AGC, BLC, 2DNR, 3.6mm fixed lens (2.8mm, 6mm optional), Max. IR LEDs length 30m, Smart IR	1918	
5		DH-HAC-HFW1200BP	1/2.7" 2Megapixel CMOS, 25/30fps@1080P, High speed, long distance real-time transmission, Day/Night(ICR), AWB, AGC, BLC, 2D-DNR, 6mm fixed lens (3.6mm, 8mm optional), Max. IR LEDs length 50m, Smart IR, IP67, DC12V	2600	
6		DH-HAC-HFW1200OP	1/2.7" 2Megapixel CMOS, 25/30fps@1080P, High speed, long distance real-time transmission, Day/Night(ICR), AWB, AGC, BLC, 2D-DNR, 6mm fixed lens (3.6mm, 8mm, 12mm, 16mm optional), Max. IR LEDs length 80m, Smart IR, IP67, DC12V	2860	
7		DH-HAC-HDBW1200R-VF	1/2.7" 2Megapixel CMOS, 25/30fps@1080P , Day/Night(ICR), AWB, AGC, BLC, 2D-DNR, 2.7-12mm vari-focal lens, Max. IR LEDs length 30m, IP67, IK10, DC12V	3510	
8		DH-HAC-HFW1200B-VF-IRE6	1/2.7" 2Megapixel CMOS, 25/30fps@1080P , Day/Night(ICR), AWB, AGC, BLC, 2D-DNR, 2.7-12mm vari-focal lens, Max. IR LEDs length 60m, IP67, DC12V	3770	
9		DH-HAC-HDW1200EMP-A	1/2.7" 2Megapixel CMOS , 25/30fps@1080P , High speed, long distance real-time transmission , Built-in MIC, Day/Night(ICR), AWB, AGC, BLC, 2DNR, 3.6mm fixed lens (6mm optional) , Max. IR LEDs length 50m, Smart IR , IP67, DC12V	2470	
One Camera (1220 series)					
1		DH-HAC-HDW1220RP	1/2.9" 2 MP CMOS, 3.6mm lens, 20mtr	1560	
2		DH-HAC-HFW1220RP	1/2.9" 2 MP CMOS, 3.6mm lens, 20mtr, IP67, plastic Body	1690	
3		DH-HAC-HDW1220SP	1/2.7" 2MP CMOS,3.6mm fixed lens (6mm optional), 30mtr, IP67	1820	
4		DH-HAC-HFW1220SP	1/2.9" 2MegapixelCMOS, 25/30fps@1080P, 25/30/50/60fps@720P, High speed, long distance real-time transmission, HD and SD switchable, OSD Menu, control over coaxial cable, DWDR, Day/Night(ICR),AWB, AGC, BLC, 2DNR, 3.6mm fixed lens (2.8mm, 6mm optional), Max. IR LEDs length 30m, Smart IR	1983	
5		DH-HAC-HFW1220BP	1/2.9" 2MegapixelCMOS, 25/30fps@1080P, 25/30/50/60fps@720P, High speed, long distance real-time transmission, HD and SD switchable, OSD Menu, control over coaxial cable, DWDR, Day/Night(ICR),AWB, AGC, BLC, 2DNR, 3.6mm fixed lens (2.8mm, 6mm, 8mm optional), Max. IR LEDs length 50m, Smart IR, IP67, DC12V	2730	
6		DH-HAC-HFW1220OP	Max 30fps@1080P, HD and SD output switchable, 3.6mm fixed lens (6mm, 8mm optional), Max. IR length 80m, Smart IR, IP67, DC12V	2990	
7		DH-HAC-HDW1220EMP-A	2MP, 3.6mm lens, 50Mtr, IR	2600	
8		DH-HAC-HDBW1220RP-VF	Max 30fps@1080P, HD and SD output switchable, 2.7-12mm vari-focal lens, Max. IR length 30m, Smart IR, IP67, IK10, DC12V	3640	
9		DH-HAC-HFW1220RP-VF-IR6	Max 30fps@1080P, HD and SD output switchable, 2.7-12mm vari-focal lens, Max. IR length 60m, Smart IR, IP67, DC12V	3900	
D R (2231 Series)					
1		DH-HAC-HDW2231SP	2MP, 3.6mm lens, 30Mtr, IR	3510	
2		DH-HAC-HFW2231SP	2MP, 3.6mm lens, 30Mtr, IR, WDR	3770	
3		DH-HAC-HFW2231BP	2MP, 3.6mm lens, 50Mtr, IR, WDR	4225	
4		DH-HAC-HFW2231OP	2MP, 3.6mm lens, 80Mtr, IR, WDR	4550	
5		DH-HAC-HDBW2231RP-Z	2MP, 2.7-13.5mm lens, 30Mtr, IR, WDR, IP67,IK10	6370	
6		DH-HAC-HFW2231RP-Z-IRE6(2.7-13.5mm)	2MP, 2.7-13.5mm lens, 60Mtr, IR, WDR, IP67	6370	
7		DH-HAC-HFW2231RP-Z-IRE6(7-22mm)	2MP, 7-22mm lens, 60Mtr, IR, WDR, IP67	7150	

Dahua 4 MP HDCVI Camera - Price List

S No	Image	Model	Description	SP
4MP Range Lite				
1		<u>DH-HAC-HDW1400RP</u>	4MP, 3.6mm lens, 20Mtr. IR, DWDR	2340
2		<u>DH-HAC-HFW1400RP</u>	4MP, 3.6mm lens, 20Mtr. IR, DWDR, IP67	2470
3		<u>DH-HAC-HDW1400SP</u>	Max 30fps@4MP, High speed, long distance real-time transmission, HD and SD output switchable. OSD Menu. control over coaxial	2600
4		<u>DH-HAC-HFW1400SP</u>	4MP, 3.6mm lens, 20Mtr. IR, DWDR, IP67	2860
5		<u>DH-HAC-HDW1400EMP-A</u>	4MP, 3.6mm lens, 50Mtr. IR, DWDR, IP67	3055
6		<u>DH-HAC-HFW1400BP</u>	4MP, 3.6mm lens, 50Mtr. IR, DWDR, IP67	3380
7		<u>DH-HAC-HFW1400DP</u>	4MP, 3.6mm lens, 80Mtr. IR, DWDR, IP67	3770
8		<u>DH-HAC-HDBW1400RP-VF</u>	4MP, 2.7-13,5mm lens, 30Mtr. IR, DWDR, IP67	4810
9		<u>DH-HAC-HFW1400RP-VF-IRE6</u>	4MP, 2.7-13,5mm lens, 60Mtr. IR, DWDR, IP67	5070
4MP Range WDR				0
1		<u>DH-HAC-HDW2401MP</u>	4MP, 3.6mm lens, 30Mtr. IR, IP67, WDR	4160
2		<u>DH-HAC-HFW2401SP</u>	4MP, 3.6mm lens, 30Mtr. IR, IP67, WDR	4550
3		<u>DH-HAC-HFW2401DP</u>	4MP, 3.6mm lens, 80Mtr. IR, IP67, WDR	5200
4		<u>DH-HAC-HDBW2401RP-Z</u>	4MP, 2.7-12mm lens, 30Mtr. IR, IP67, IK10, WDR	7150
5		<u>DH-HAC-HFW2401RP-Z-IRE6</u>	4MP, 2.7-12mm lens, 60Mtr. IR, IP67, WDR	7150
6		<u>DH-HAC-EB2401P</u>	4MP, 1.18mm lens, IK10, WDR	7800

Dahua HDCVI PTZ Camera				
Series	Image	Model	Description	SP
1		DH-SD59225I-HC	2MP, 25x Optical zoom, 150Mtr. IR, IP66, WDR	27300
2		DH-SD6C225I-HC-S2	2MP, 25x Optical zoom, 150Mtr. IR, IP66, WDR	29250

**All Govt levies & Taxes Extra.








**Conditions apply




















Dahua HCVR								
SN	Picture	Model	Resolution	Video	Audio	HDD	RS485	SP
XVR Series Recorder (without Harddisk)								
<i>4xxx Series</i>								
1		DH-XVR4104HS / XVR 4104 HS BOM (without Harddisk)	720P@25fps 1080N@25fps	4 Ch.	1 Ch.	1 SATA	Yes	2860
2		DH-XVR 4104HE (without Harddisk)	1080P	4 Ch.	1 Ch.	1 SATA		3900
3		DH-XVR4108HS / XVR 4108HS CKD Machien (without Harddisk)	720P@15fps 1080N@12fps	8 Ch.	1 Ch.	1 SATA	Yes	4420
4		DH-XVR 4108HE (without Harddisk)	720P@15fps 1080N@12fps	8 Ch.	8 Ch.	1 SATA	Yes	6045
5		DH-XVR4116HS / XVR 4116HS CKD Machien (without Harddisk)	720P@15fps 1080N@12fps	16 Ch.	1 Ch.	1 SATA	Yes	6565
6		DH-XVR4116HE (without Harddisk)	720P@15fps 1080N@12fps	16 Ch.	16 Ch.	1 SATA	Yes	9360
7		DH-XVR-4208AN (without Harddisk)	720P	8 Channel	1 Channel	2 SATA	1 Port	8320
8		DH-XVR4216AN (without Harddisk)	720P@15fps 1080N@12fps	16 Ch.	1 Ch.	2 SATA	Yes	11375
9		DH-XVR4216A (without Harddisk)	1080N(12fps)/720P(15fps)960H/D1/HD1/BCIF/CIF/QCIF (1~25/30fps)	16 Ch.	4 Ch.	2 SATA	Yes	13000
10		DH-XVR4232AN (without Harddisk)	720P@15fps	32Ch.	1 Ch.	2 SATA	Yes	20800
<i>5xxx Series</i>								0
11		DH-XVR5108HS (without Harddisk)	720P@25fps 1080N@25fps 1080P@15fps	8 Ch.	1 Ch.	1 SATA	Yes	5720
12		DH-XVR5108HE (without Harddisk)	720P@25fps 1080N@25fps 1080P@15fps	8 Ch.	8CH.	1 SATA	Yes	8060
13		DH-XVR5116HS (without Harddisk)	720P@25fps 1080N@25fps 1080P@15fps	16 Ch.	1 Ch.	1 SATA	Yes	9750
14		DH-XVR5116HE (without Harddisk)	720P@25fps 1080N@25fps 1080P@15fps	16 Ch.	CH.	1 SATA	Yes	12090
15		DH-XVR5216A (without Harddisk)	720P@25fps 1080N@25fps 1080P@15fps	16 Ch.	4 Ch.	2 SATA	Yes	15080
16		DH-XVR5232AN (without Harddisk)	1080P	32 Channel	1 Channel	2 SATA	1 Port	25480
<i>7xxx Series</i>								0
1		DH-XVR7216A (without Harddisk)	1080P	16 Channel	4 Channel	2 SATA	1 Port	20800





**All Govt levies & Taxes Extra.


**Above prices are without HDD / Storage.




**Conditions apply

Dahua HCVR 4MP Supported								
SN	Picture	Model	Resolution	Video	Audio	HDD	RS485	SP
1		DHI-HCVR7208AN-4M (without Harddisk)	4MP	8 Channel	1 Channel	2 SATA	1 Port	12350
2		DHI-HCVR7216AN-4M (without Harddisk)	4MP	16 Channel	1 Channel	2 SATA	1 port	17875
								0
1		DH-XVR5104H-4M (without Harddisk)	4MP	4 Channel	1 Channel	1 SATA	1 Port	6500
2		DH-XVR-5108H-4KL (without Harddisk)	4K@7fps, 5MP@12fps 4MP@15fps, 2MP@25fps	8 Ch.	1 Ch.	1 SATA	Yes	9100
3		DH-XVR-5116H-4KL (without Harddisk)	4K@7fps, 5MP@12fps 4MP@15fps, 2MP@25fps	16 Ch.	1 Ch.	1 SATA	Yes	14300
4		DH-XVR5208AN-4KL (without Harddisk)	4K@7fps, 5MP@12fps 4MP@15fps, 2MP@25fps	8 Ch.	1 Ch.	2 SATA	Yes	11700
5		DH-XVR5216AN-4KL (without Harddisk)	4K@7fps, 5MP@12fps 4MP@15fps, 2MP@25fps	16 Ch.	1 Ch.	2 SATA	Yes	17550

Disti Pricelist - Regular Series											
SN	Picture	Model	Type	Res.	Lens	IR	Audio	WDR	IP Rating	SD Card	SP
1/1.3 Mega Pixel / 720p											
1		HDW1020SP-S2	IR Dome	25fps@720p	3.6mm opt: 2.8mm	30m	N/A	D-WDR	IP67	N/A	2470
2		HFW1020SP-S2	Bullet IR	25fps@720p	3.6mm opt: 2.8mm	30m	N/A	D-WDR	IP67	N/A	2600
3		HDW1120SP	IR Dome	25/30fps@1.3M	3.6mm opt: 6mm	30m	N/A	D-WDR	IP67	N/A	3120
4		HFW1120SP	IR Bullet	25/30fps@1.3M	3.6mm (6mm optional)	30M	N/A	N/A	IP66	N/A	3250
5		HDBW1120E-S	IR Dome	25/30fps@1.3M	3.6mm opt: 6mm	30m	N/A	D-WDR	IP67	Yes	3614
1.3 Mega Pixel											0
1	 IPC-K15 WIRELESS&W		Cube	25/30fps@1.3M	2.8mm	10m	2 way	D-WDR	N/A	Yes	4030
2.0 Mega Pixel											0
1		HDW1220SP-S2	Dome IR	25fps@2MP	3.6mm	30m	N/A	D-WDR	IP67	N/A	3705
2		HFW1220SP-S2	Bullet IR	25fps@2MP	3.6mm	30m	N/A	D-WDR	IP67	N/A	3835
4		HDW1230S H.265	Dome IR	25/30fps@2MP	3.6mm	30M	N/A	N/A	IP66	N/A	4030
3		HFW1230S H.265	Bullet IR	25/30fps@2MP	3.6mm	30M	N/A	N/A	IP66	N/A	4160
3.0 Mega Pixel											0
1		HDW1320S-S2	Dome IR	20fps@3MP	3.6mm	30m	N/A	D-WDR	IP67	N/A	4160
2		HFW1320S-S2	Bullet IR	20fps@3MP	3.6mm	30m	N/A	D-WDR	IP67	N/A	4290
3		HDW1320S	Dome IR	3MP@20fps 2MP@25fps	3.6mm opt: 6mm	30m	N/A	D-WDR	IP67	N/A	4550
4		HFW1320S	Bullet IR	3MP@20fps 2MP@25fps	3.6mm opt: 6mm	30m	N/A	D-WDR	IP67	N/A	4680
5		HDBW1320E-S	Dome IR	3MP@20fps 2MP@25fps	3.6mm opt: 6mm	30m	N/A	D-WDR	IP67	Yes	5200
6		HDBW2320R-ZAS	VF Vandal Dome IR Motorized	20fps@3MP 25fps@2MP	2.7mm~12mm	30m	Yes	D-WDR	IP67 & IK10	Yes	8710
7		HFW2320R-ZS- IRE6-S2	VF IR Bullet Motorized	20fps@3MP 25fps@2MP	2.7mm~12mm	60m	N/A	D-WDR	IP67	Yes	8710
4.0 Mega Pixel											0
3		HDW1431S H.265	Dome IR	4MP	3.6mm opt: 6mm	30m	N/A	WDR	IP67	N/A	5915
4		HFW1431S H.265	Dome IR	4MP	3.6mm opt: 6mm	30m	N/A	WDR	IP67	N/A	6045

WiFi Camera											
SN	Picture	Model	Type	Res.	Lens	IR	Audio	WDR	IP Rating	SD Card	SP
1/1.3 Mega Pixel / 720p											
1		C15	Cube	25/30fps@1.3M	2.0mm	10m	2 Way	D-WDR	N/A	YES	3900
2		A15	WiFi Pan/Tilt	25/30fps@1.3M	3.6mm	10m	2 Way	D-WDR	N/A	YES	6955
3		IPC-HFW1120SP-W	Wifi Mini Bullet	25/30fps@1.3M	3.6mm opt: 2.8mm	30m	No	D-WDR	IP67	No	4550
4		IPC-HDBW1120EP-W	Wifi Mini Dome	25/30fps@1.3M	3.6mm opt: 2.8mm	30m	No	D-WDR	IP67/K10	No	4680
3.0 Mega Pixel											0
1		C35	Cube	3MP@20fps 2MP@25fps	2.0mm	10m	2 Way	D-WDR	N/A	YES	4940
2		A35	WiFi Pan/Tilt	3MP@20fps 2MP@25fps	3.6mm	10m	2 Way	D-WDR	N/A	YES	8580
3		IPC-HFW1320SP-W	Wifi Mini Bullet	3MP@20fps 2MP@25fps	3.6mm opt: 2.8mm	30m	No	D-WDR	IP67	No	5785
4		IPC-HDBW1320EP-W	Wifi Mini Dome	3MP@20fps 2MP@25fps	3.6mm opt: 2.8mm	30m	No	D-WDR	IP67/K10	No	5915

NVR Pricelist							
SN	Picture	Model	Channels	Recording/Transfer Rate	Prev/Playback	HDD	SP
Max 80Mbps Incoming Bandwidth, Up to 6Mp Resolution Preview & Playback							
1		NVR2104HS-S2(Without HDD)	4 Ch.	80Mbps/80Mbps	Up to 4ch@1080P real-time live-view & playback	1 SATA	3965
2		NVR2108HS-S2(Without HDD)	8 Ch.	80Mbps/80Mbps	Up to 4ch@1080P real-time live-view & playback	1 SATA	4745
3		NVR2116HS-S2(Without HDD)	16 Ch.	80Mbps/80Mbps	5MP@2Ch, 3MP@4Ch, 1080p@8Ch, 720@16Ch	1 Sata	5720
Max 80Mbps Incoming Bandwidth, Up to 6Mp Resolution Preview & Playback							0
1		NVR2204-S2(Without HDD)	4 Ch.	80Mbps/80Mbps	Up to 4ch@1080P real-time live-view & playback	2 SATA	6370
2		NVR2208-S2(Without HDD)	8 Ch.	80Mbps/80Mbps	Up to 4ch@1080P real-time live-view & playback	2 SATA	7020
3		NVR2216-S2(Without HDD)	16 Ch.	80Mbps/80Mbps	5MP@2Ch, 3MP@4Ch, 1080p@8Ch, 720@16Ch	2 Sata	7865
4		NVR2204-P-F2(Without HDD)	4 Channel	80Mbps	6Mp resolution preview&playback	2 SATA	8775
Max 200 Mbps Recording , Up to 8Mp Resolution Preview & Playback, 2 SATA(Support H.265)							0
1		NVR4216-4KS2(Without HDD)	16 Ch.	200 Mbps/200 Mbps	4ch@4K / 16ch@1080P	2 Sata	10010
2		NVR4232-4KS2(Without HDD)	32ch.	200 Mbps/200 Mbps	4ch@4K / 16ch@1080P	2 Sata	14040
Max 200 Mbps Recording , Up to 8Mp Resolution Preview & Playback, 4 SATA(Support H.265)							0
1		NVR4416-4KS2(Without HDD)	16 Ch.	200 Mbps/200 Mbps	4ch@4K / 16ch@1080P	4 Sata	22100
2		NVR4432-4KS2(Without HDD)	32 Ch.	200 Mbps/200 Mbps	4ch@4K / 16ch@1080P	4 Sata	27300

<i>Speed Dome</i>											
SN	Picture	Model No	Res.	Image Sensor	IR	Zoom	Audio	WDR	ICR	IP Rating	SP
2		SD6C230U-HNI (H.265)	25fps@2MP	2MP CMOS, 30X	150 Mtrs.	30X	Yes	WDR	Yes	IP66	50700
3		SD59131U-HNI	720P@ 60fps POE+	1.3MP CMOS, 31X	150 Mts	31X	Yes	WDR	Yes	IP66	32500
4		SD59225U-HNI	50/60fps@108 0P,	2MP CMOS, 25X	150 Mtrs.	25X	Yes	WDR	Yes	IP66	34450

POE Switch						
SN	Model No	Switching Capacity	Packet Forwarding Rate	Ethernet Port	PoE Protocol	SP
1	DH-PFS3005-4P-58	1Gbps	744 Kbps	1*10/100 Base-T 4*10/100 Base-T (PoE power supply)	IEEE802.3af, IEEE802.3at	2730
2	DH-PFS3110-8P-96	1Gbps	744 Kbps	1*1000 Base-X 1*10/100/1000 Base-T 8*10/100 Base-T (PoE power supply)	IEEE802.3af, IEEE802.3at	5590
3	DH-PFS3009-8ET-96	1.8 Gbps	1.34 Mbps	1*10/100 Base-T 8*10/100 Base-T (PoE power supply)	IEEE802.3af (PoE), IEEE802.3at (PoE+), Hi-PoE	4550
4	DH-PFS4218-16ET-190	8.8Gbps	5.36 Mbps	2*10/100/1000 Base-T (Combo port) 2*1000 Base-X (Combo port) 16*10/100 Base-T (PoE power supply)	IEEE802.3af, IEEE802.3at, Hi-PoE	14950
5	DH-PFS4226-24ET-240	8.8 Gbps	6.5 Mbps	2*10/100/1000 Base-T (Combo port) 2*1000 Base-X (Combo port) 24*10/100 Base-T (PoE power supply)	IEEE802.3af, IEEE802.3at, Hi-PoE	17290
6	PFS3006-4ET-60	1.8Gbps	890kpps	2*10/100Mbps Uplink ports 4*10/100 Mbps PoE ports	IEEE802.3af (PoE), IEEE802.3at (PoE+), Hi-PoE	2860
7	PFS3008-8GT-60	20Gbps	11.9Mpps	4*10/100/1000Mbps PoE ports 4*10/100/1000Mbps ports	IEEE802.3af (PoE), IEEE802.3at (PoE+), Hi-PoE	4550
8	PFS3008-8ET-60	1.8Gbps	1.19Mpps	4*10/100 Mbps PoE ports 4*10/100Mbps ports	IEEE802.3af (PoE), IEEE802.3at (PoE+), Hi-PoE	3120
10	PFS3010-8ET-96	5.6Gbps	4.17Mpps	8 x 10/100Mbps PoE ports 2 x 10/100/1000Mbps ports	IEEE802.3af (PoE), IEEE802.3at (PoE+), Hi-PoE	5330