



Amazon Sale Dashboard

78.57M

Total Sale

116K

Total Qty

0.65K

Average Sale

121.14K

Count of Order ID

ship-state

All

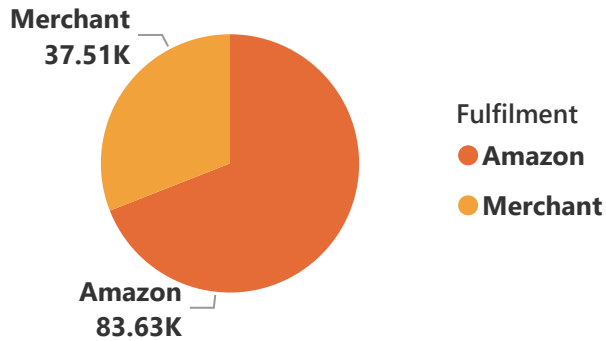
Size

All

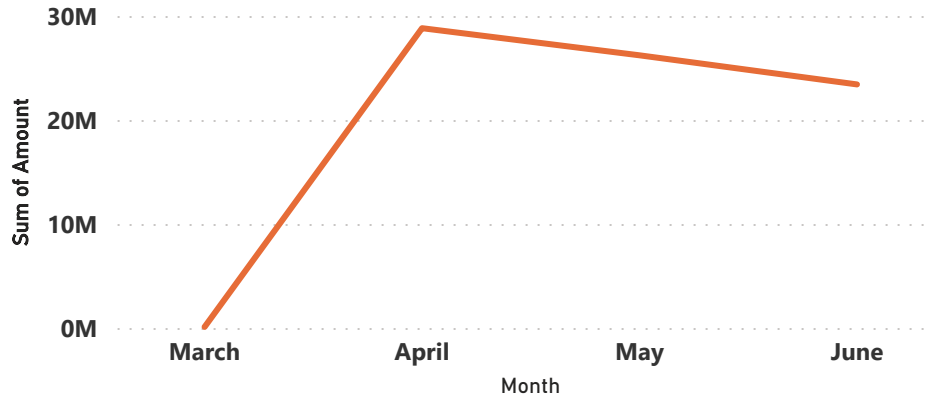
Status

All

Count of Order ID by Fulfilment



Sum of Amount by Month



ship-state

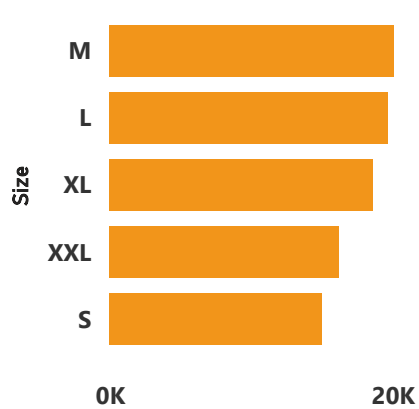
Sum of Amount

UTTAR PRADESH	68,23,947.08
TELANGANA	69,15,018.08
TAMIL NADU	65,19,182.30
MAHARASHTRA	1,33,40,333.05
KARNATAKA	1,04,80,694.22
DELHI	43,43,747.46

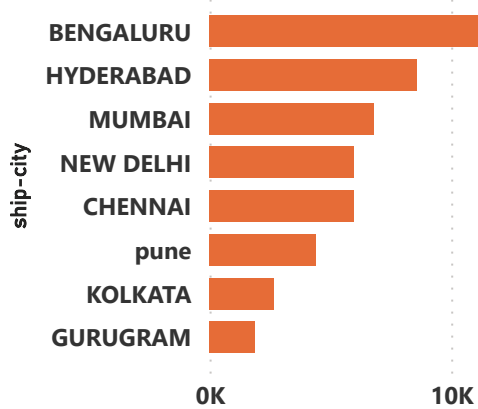
Sum of Qty by Category



Sum of Qty by Size



Count of Order ID by ship-city



Sum of Sale by Category

