

# SALE DASHBOARD

City

All

34,492.04K

REVENUE

209K

SALES QTY

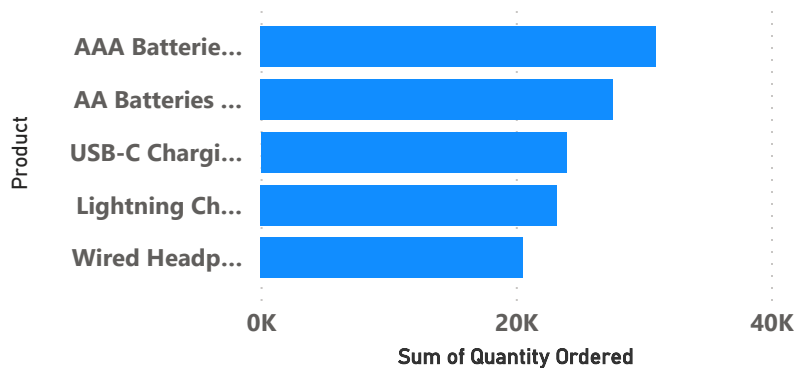
58.83%

PROFIT MARGIN

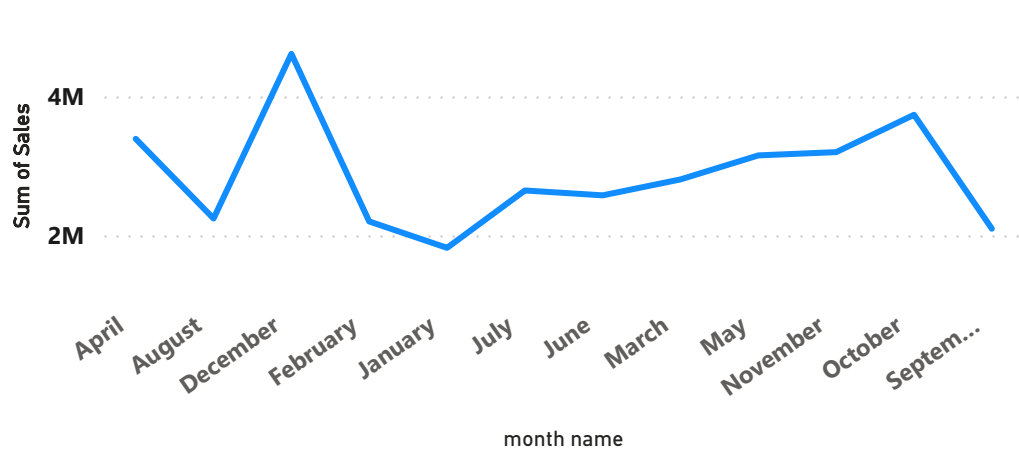
Product

All

## Top 5 selling product



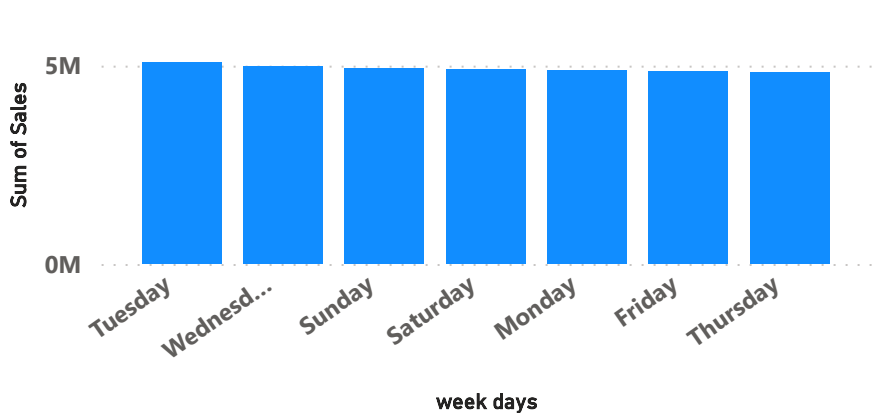
## Sum of Sales by month name




## Top 5 cities by sales using map



## Weekly sales distribution by weekday



## top 5 products by sale count



month na...

- ☐ April
- ☐ August
- ☐ December
- ☐ February
- ☐ January
- ☐ July
- ☐ June

week days

- ☐ Friday
- ☐ Monday
- ☐ Saturday
- ☐ Sunday
- ☐ Thursday
- ☐ Tuesday
- ☐ Wednesday