


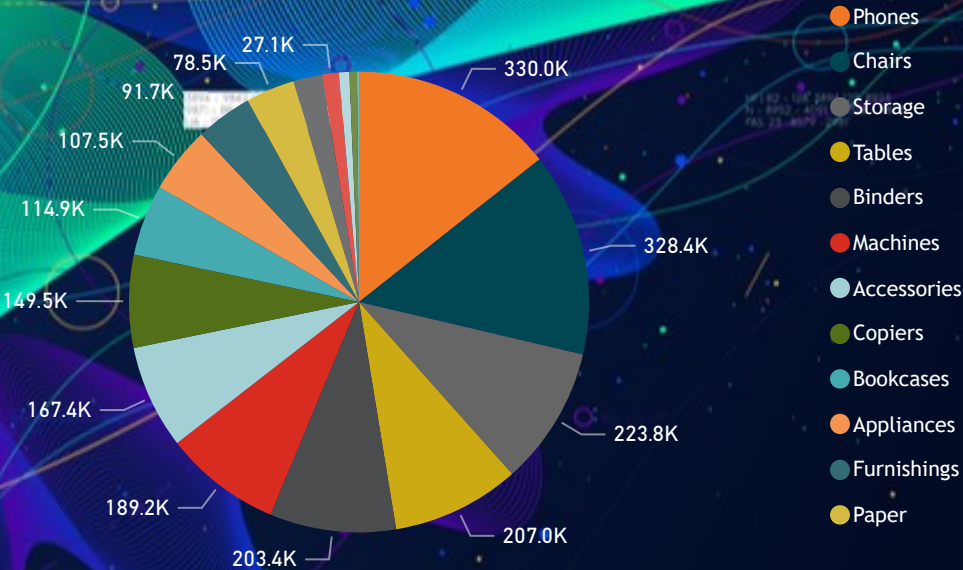
SUPERSTORE SALES DASHBOARD

73% Sum of Profit by State

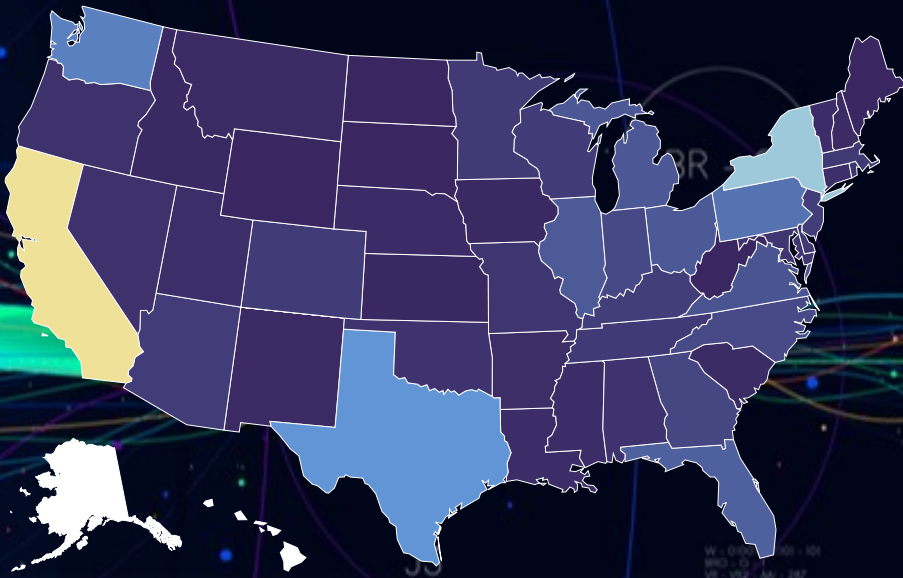
51%



Sum of Sales by Sub-Category



Sum of Sales by State



2,297.2K

Sum of Sales

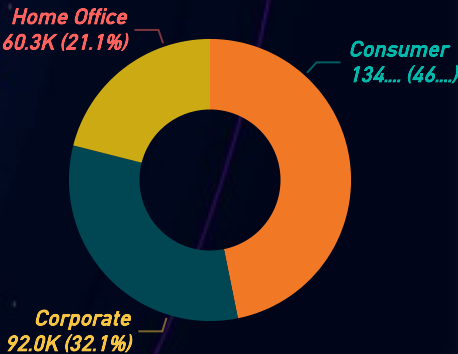
286.4K

Sum of Profit

Sub-Categ...

- ☐ Select all
- ☐ Accessories
- ☐ Appliances
- ☐ Art
- ☐ Binders
- ☐ Bookcases
- ☐ Chairs
- ☐ Copiers
- ☐ Envelopes
- ☐ Fasteners
- ☐ Furnishings
- ☐ Labels
- ☐ Machines
- ☐ Paper
- ☐ Phones
- ☐ Storage
- ☐ Supplies
- ☐ Tables

Sum of Profit by Segment



Sum of Quantity by Region

