

# Foster Grant Core ASAS Metrics

Date

02-01-2023



19-02-2025



Banner

All

State

All

City

All

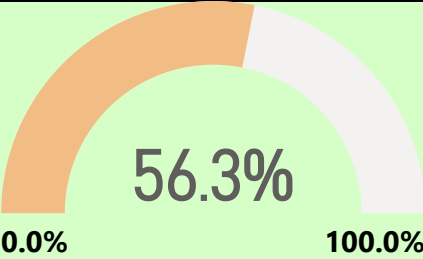
1,04,247

Total Planned

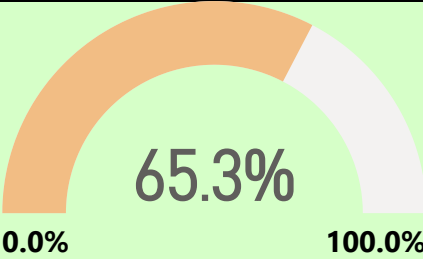
68,060

Total Visited

Average Week 2 % ASAS



Total Visit % ASAS



36,187

Voided

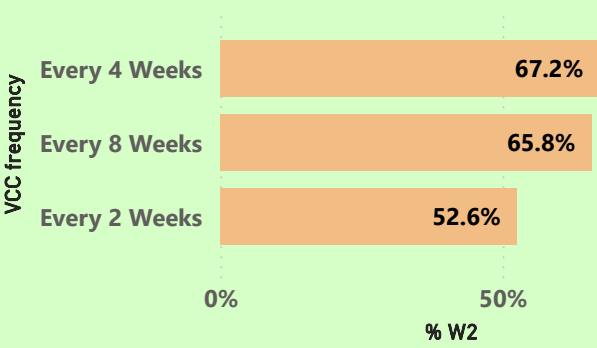
34.7%

Void %

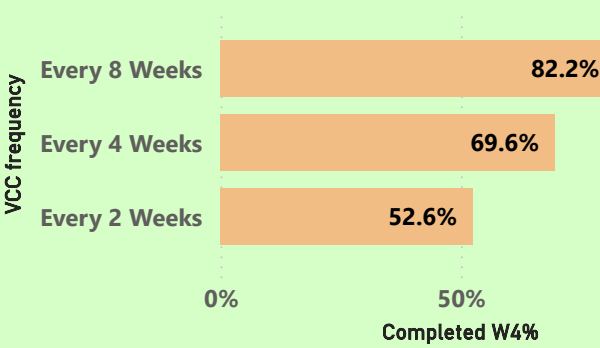
Once in 4 Weeks Cadence ASAS

Core	Total Planned	Total Visited	Total Missed	Visit %	Missed %
202301	420	371	49	88.3%	11.7%
202301	232	215	17	92.7%	7.3%
202301	44	44	0	96.4%	3.6%
202302	456	385	71	84.4%	15.6%
202302	24	24	0	91.5%	8.5%
Total	28,572	20,014	8,558		

2 Week ASAS by VCC



4 Week ASAS by VCC



Core Metrics - As Serviced / As Scheduled by VCC Week

VCC Week	Core	Total Planned	Total Visited	Voided	W1 Completed	W2 Completed	W3 Completed	W4 Completed	After W4	W1% ASAS	W2% ASAS	W3% ASAS	W4% ASAS
01-02-2023	202301	2,483	2,327	156	1677	435	152	77	4	67.5%	85.1%	91.2%	
01-09-2023	202302	2,474	2,239	235	1020	844	295	95	4	41.2%	75.3%	87.3%	
01-16-2023	202303	2,515	2,306	209	1240	799	179	107		49.3%	81.1%	88.2%	
01-23-2023	202304	2,221	2,044	177	1346	401	217	94		60.6%	78.7%	88.4%	
01-30-2023	202305	2,527	2,255	272	1138	689	289	160		45.0%	72.3%	83.7%	
02-06-2023	202306	1,470	1,326	144	722	375	184	50		49.1%	74.6%	87.1%	
Total		1,04,247	68,060	36,187	38622	20021	6685	3139	8	37.0%	56.3%	62.7%	

Completed ASAS by Account/Banner by VCC Week

Account No.	Banner	Total Planned	Total Visited	Total Void	W1 Completed	W2 Completed	W3 Completed	W4 Completed	After W4	W1% ASAS	W2% ASAS	W3% ASAS	W4% ASAS
1213	DOLLAR GENERAL	67,784	43,339	24,445	26572	12257	3039	1515	8	39.2%	57.3%		
3086	FAMILY DOLLAR	36,463	24,721	11,742	12050	7764	3646	1624		33.0%	54.3%		
Total		1,04,247	68,060	36,187	38622	20021	6685	3139	8	37.0%	56.3%		

Market ASAS

Market Location	Total Planned	Total Visited	Voided	% ASAS
AARONSBURG, PA	11	5	6	45.5%
ABBEVILLE, AL	9	6	3	66.7%
ABBEVILLE, GA	10	7	3	70.0%
ABBEVILLE, LA	12	5	7	41.7%
ABBEVILLE, SC	11	7	4	63.6%
Total	1,04,247	68,060	36,187	65.3%

Store Visit Details (For Core)

Account No.	Total Planned	Total Visited	Voided	W1 Completed	W2 Completed	W3 Completed	W4 Completed
1213	67,784	43,339	24,445	26572	12257	3039	
3086	36,463	24,721	11,742	12050	7764	3646	
Total	1,04,247	68,060	36,187	38622	20021	6685	