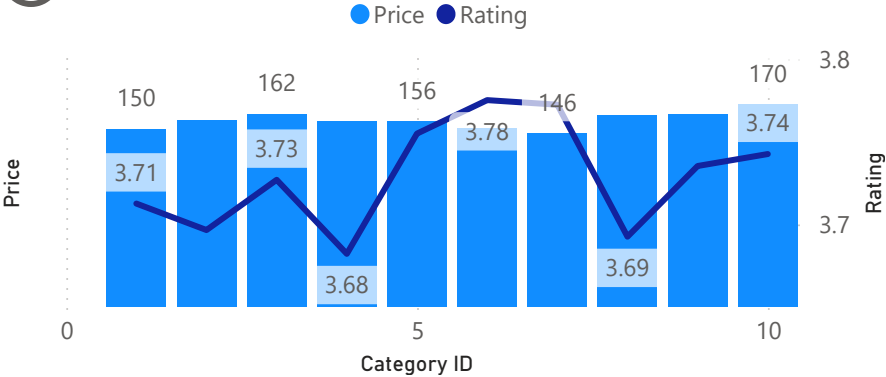




Price and Rating by Category ID



Ask a question about your data

Try one of these to get started

top delivery bins by

what is the estimated

Category	Price	Return	Reviews	Rating	Estimatted Revenue
1	149.75	0.33	186	3.71	1,43,98,41,913.46
2	157.29	0.31	175	3.70	1,36,44,53,742.48
3	162.27	0.34	177	3.73	1,78,88,45,186.39
4	156.10	0.32	185	3.68	1,35,80,39,587.72
5	156.21	0.34	188	3.75	1,48,33,94,458.89
6	150.59	0.33	305	3.78	4,26,71,16,989.47
7	146.24	0.33	206	3.77	1,80,98,45,863.10
8	161.13	0.33	210	3.69	2,15,97,64,074.23
9	161.91	0.32	195	3.74	2,04,09,44,190.76
10	170.08	0.34	173	3.74	1,66,75,15,417.22

E-Commerce Product Performance Dashboard

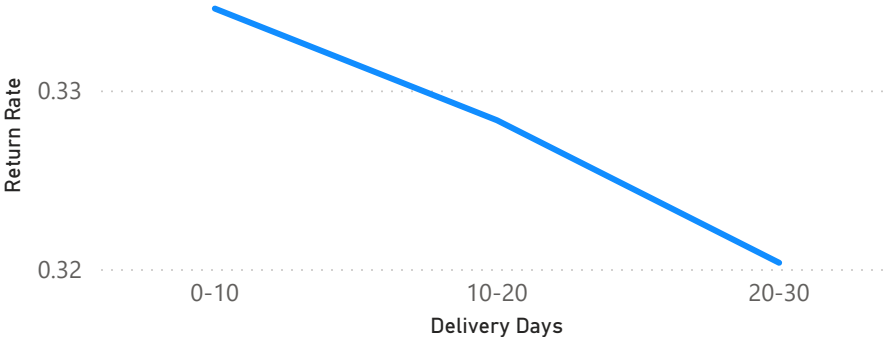
187.69bn

Estimatted Revenue

2000

Count of Reviews

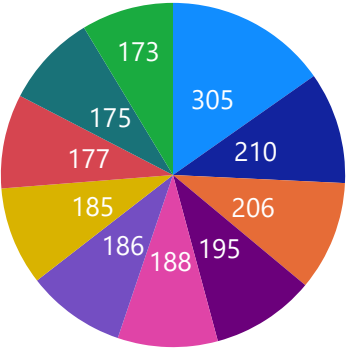
Return Rate by Delivery time



Select Category IDs

All

Category Counts



Reviews & Return Rate by Category

