

1970

2022

Country

All

Region

All

Series Name

All

Countries

122











Indicators

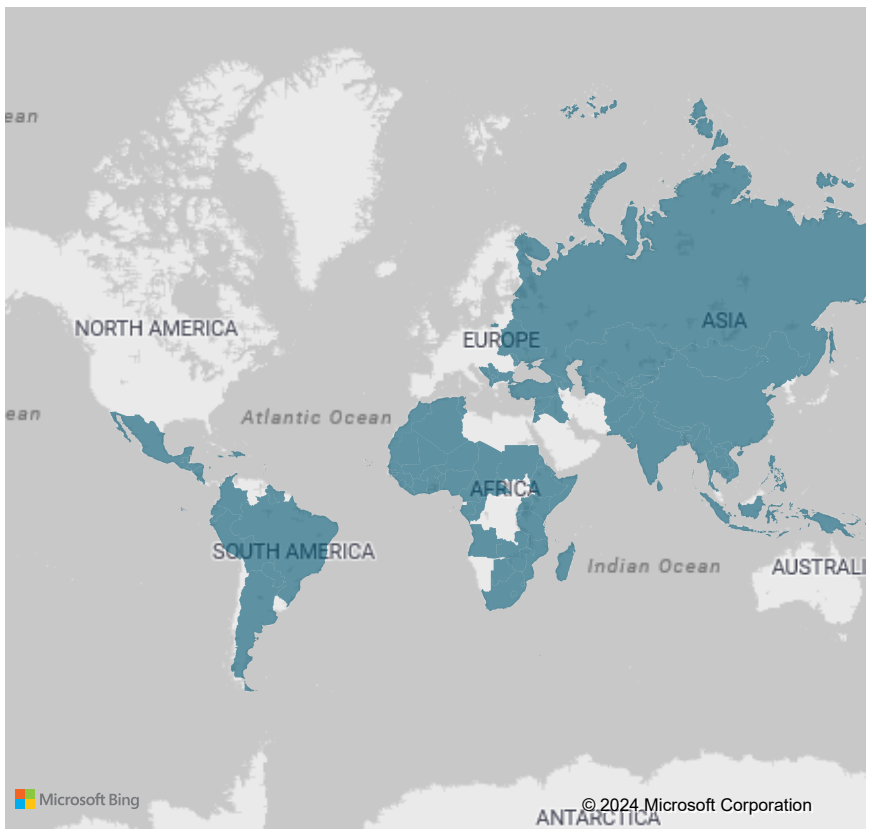
89

Total Debt

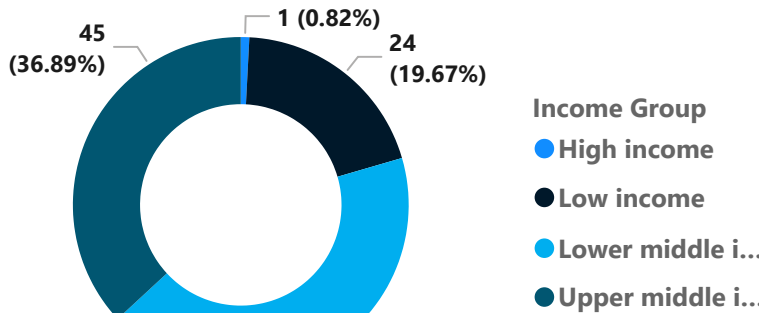
\$8.97T

Which Countries Have the Highest Debt?











Flag	Country Name	Total Debt	%GT Total Debt
	China	\$2,388.74bn	39.55%
	India	\$616.86bn	10.21%
	Mexico	\$600.42bn	9.94%
	Brazil	\$578.60bn	9.58%
	Turkiye	\$458.70bn	7.59%
	Indonesia	\$396.23bn	6.56%
	Russian Federation	\$376.12bn	6.23%
	Argentina	\$247.68bn	4.10%
	Thailand	\$192.08bn	3.18%
	Colombia	\$184.12bn	3.05%



What are the Income Group Distributions of Different Countries?



Which Countries Have the Highest Principal Repayments?

Flag	Country Name	Principal Repayment
	China	\$325.2bn
	Brazil	\$106.3bn
	Russian Federation	\$85.7bn
	Indonesia	\$57.5bn
	Turkiye	\$51.5bn
	India	\$44.4bn
	Thailand	\$39.0bn
	Kazakhstan	\$38.6bn
	Mexico	\$28.5bn
	Viet Nam	\$23.5bn

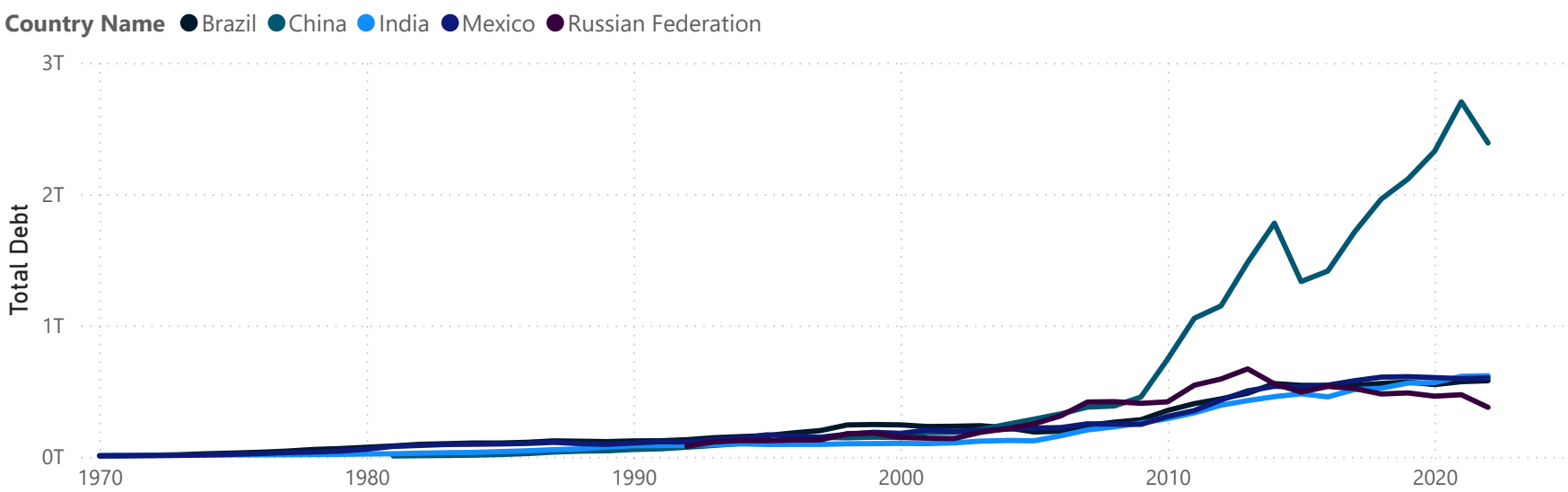
What is the Total Debt Across Different Indicators?

Series Name	Series Code	Value
External debt stocks, total (DOD, current US\$)	DT.DOD.DECT.CD	142.84T
Total reserves (includes gold, current US\$)	FI.RES.TOTL.CD	106.57T
External debt stocks, long-term (DOD, current US\$)	DT.DOD.DLXF.CD	105.70T
External debt stocks, public and publicly guaranteed (PPG) (DOD, current US\$)	DT.DOD.DPPG.CD	63.34T
External debt stocks, variable rate (DOD, current US\$)	DT.DOD.VTOT.CD	63.10T
External debt stocks, public sector (PPG) (DOD, current US\$)	DT.DOD.DEPS.CD	63.07T
External debt stocks, long-term public sector (DOD, current US\$)	DT.DOD.PUBS.CD	63.06T
External debt stocks, general government sector (PPG) (DOD, current US\$)	DT.DOD.DEGG.CD	45.58T
External debt stocks, long-term private sector (DOD, current US\$)	DT.DOD.PRVS.CD	42.65T
External debt stocks, private nonguaranteed (PNG) (DOD, current US\$)	DT.DOD.DPNG.CD	42.36T
External debt stocks, short-term (DOD, current US\$)	DT.DOD.DSTC.CD	33.16T
Disbursements on external debt, long-term + IMF (DIS, current US\$)	DT.DIS.DLTF.CD	19.73T
Disbursements on external debt, long-term (DIS, current US\$)	DT.DIS.DLXF.CD	19.18T
Debt service on external debt, total (TDS, current US\$)	DT.TDS.DECT.CD	18.74T

What is the Most Common Debt Indicator?

Indicator Name	Count
Population, total	5681
External debt stocks, total (DOD, current US\$)	5596
Total external debt per capita (US\$)	5596
Net transfers on external debt, total (NTR, current US\$)	5591
External debt stocks, long-term (DOD, current US\$)	5588
External debt stocks, long-term public sector (DOD, current US\$)	5586
External debt stocks, public and publicly guaranteed (PPG) (DOD, current US\$)	5586
External debt stocks, public sector (PPG) (DOD, current US\$)	5586
External debt stocks, general government sector (PPG) (DOD, current US\$)	5581
Debt service on external debt, total (TDS, current US\$)	5580

What is the Trend of Total Debt by Country Over the Years?



19702022

Country

India

Series Name

All

Series Code

All

Country Flag

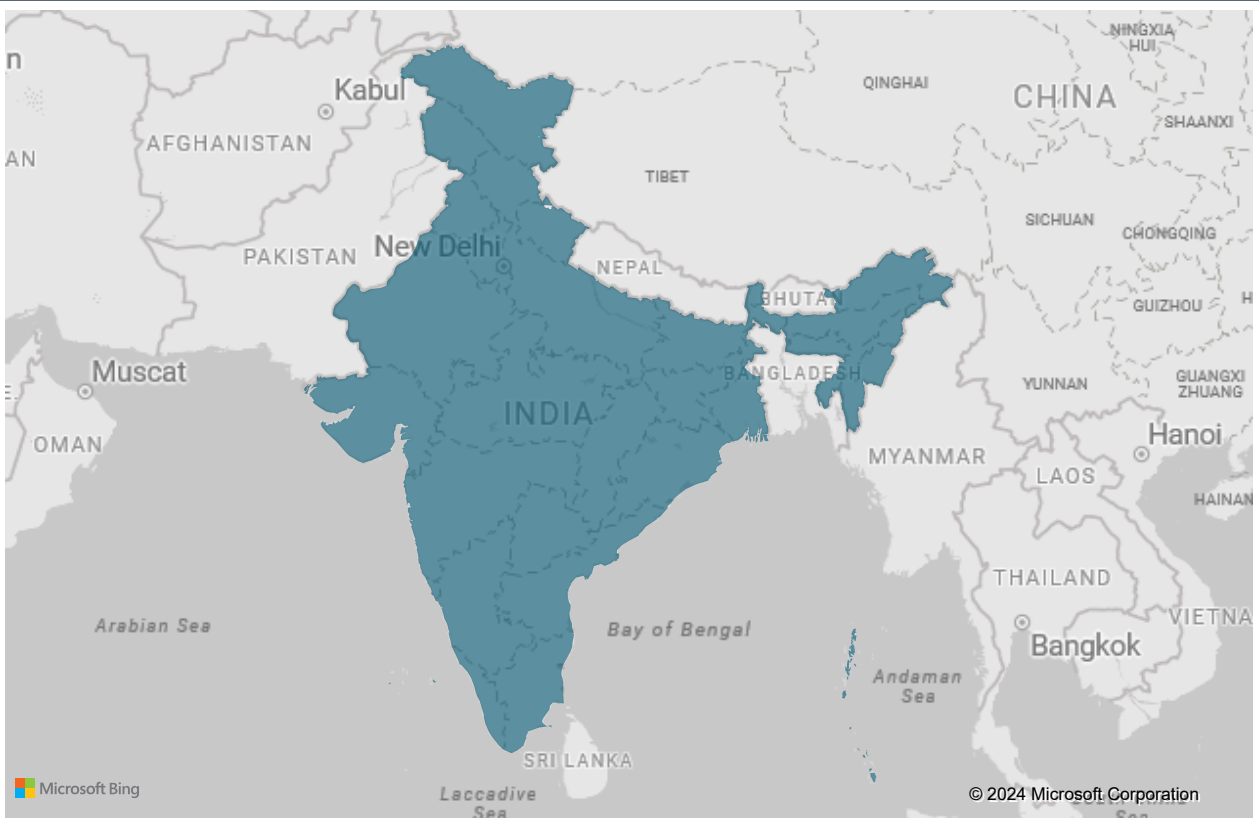
Country Name

Total Population



India

1,417.17M



### What are the Values of Different Indicators for a Country?

External debt stocks, total (DOD, current US\$)

0.62T

Total reserves (includes gold, current US\$)

0.56T

External debt stocks, long-term (DOD, current US\$)

0.47T

External debt stocks, variable rate (DOD, current US\$)

0.39T

External debt stocks, long-term private sector (DOD, current US\$)

0.26T

External debt stocks, private nonguaranteed (PNG) (DOD, current US\$)

0.26T

External debt stocks, long-term public sector (DOD, current US\$)

0.21T

External debt stocks, public and publicly guaranteed (PPG) (DOD, current US\$)

0.21T

External debt stocks, public sector (PPG) (DOD, current US\$)

0.21T

Present value of external debt (current US\$)

0.19T

### What is the Trend of Total Debt by Country Over the Years?

Country Name India

