

# Credit Card Transaction Report

Q4

Q3

Q2

Q1

week\_start\_date

All

Revenue

55M

Total interest

45M

Transaction amt

8M

Transaction count

656K

F

M

Med

Low

High

Silver

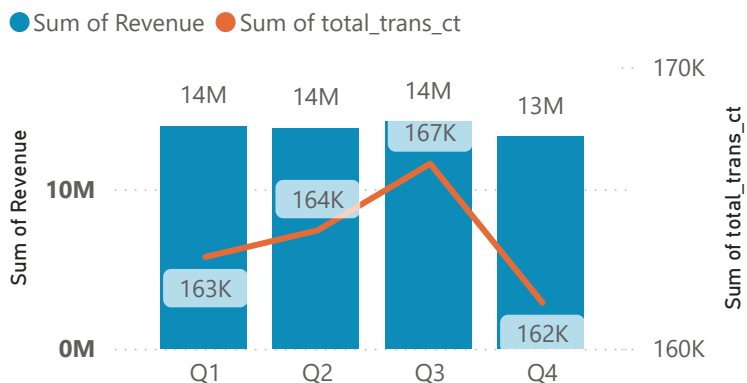
Blue

Gold

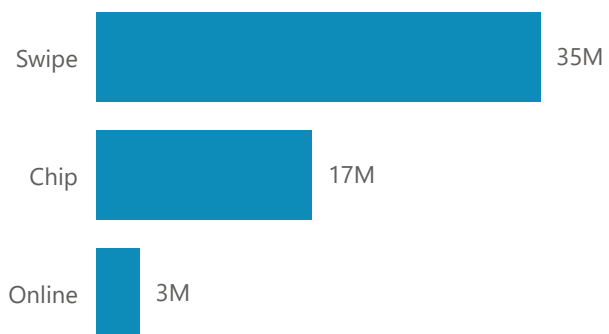
Platinum

card_category	Sum of Revenue	Sum of total_trans_amt	Sum of interest_earned
Blue	46139398	36957875	6495888
Gold	2454072	2024078	373784
Platinum	1135608	953314	161629
Silver	5586332	4586746	812081
<b>Total</b>	<b>55315410</b>	<b>44522013</b>	<b>7843382</b>

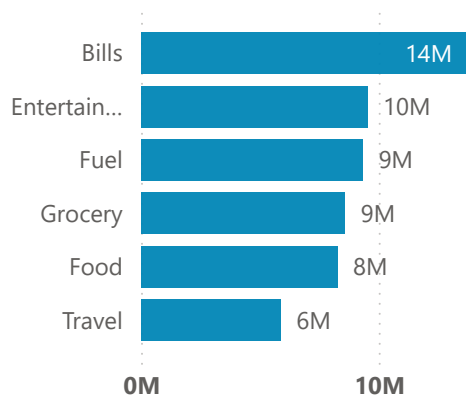
Sum of Revenue and Sum of total transaction count by qtr



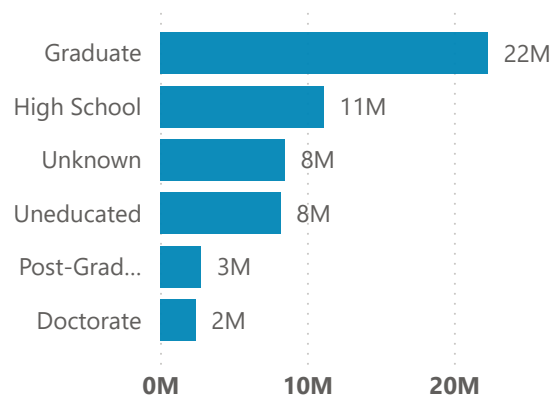
Sum of Revenue by chip type



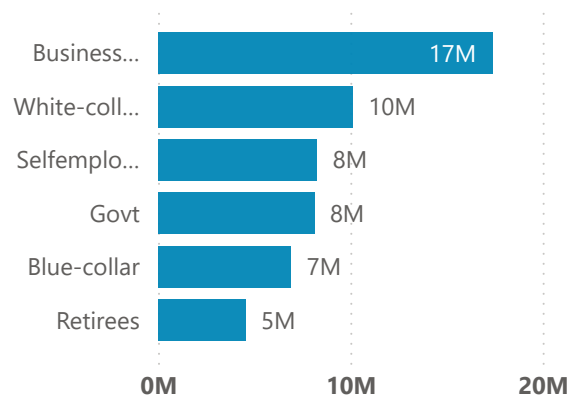
Revenue by expenditure type



Sum of Revenue by education level



Sum of Revenue by customer job



Sum of Revenue by card type

