



# Visualization of Population and other differences in India between 2001 and 2011

Total Population  
(2001)

80176

Total Population  
(2011)

91276

Total  
Umemployment  
(2001)

1348

Total  
Umemployment  
(2011)

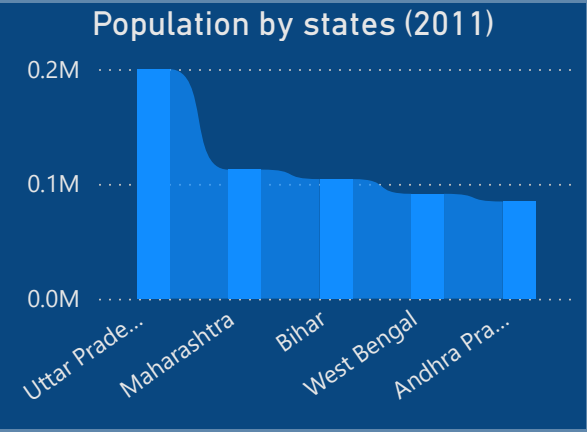
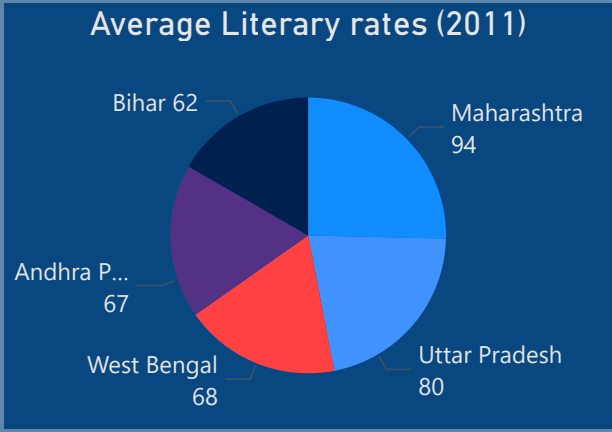
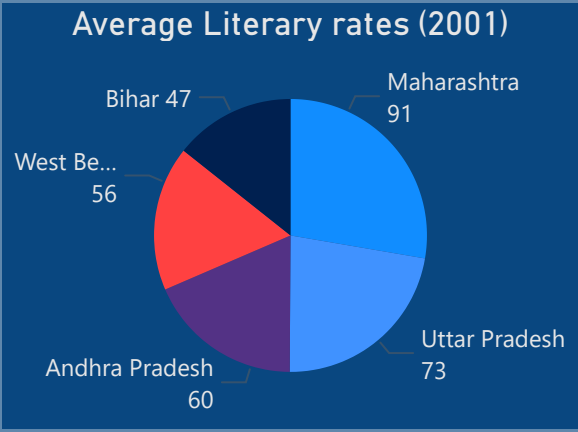
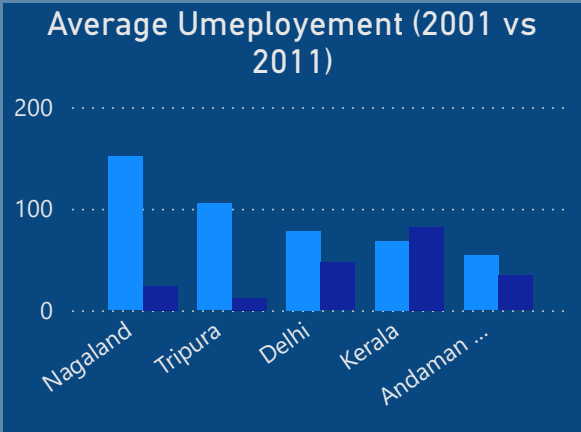
1979

Average Literary  
Rate (2001)

56

Average Literary  
Rate (2011)

68



Poverty Difference between 2001 and 2011

States_Union Territories	Average of 2011 -Poverty	Average of 2001 -Poverty
Andaman and Nicobar Islands	1.00	20.99
Assam	31.98	36.09
Bihar	33.74	42.60
Delhi	9.91	8.23
Goa	5.09	4.40
Kerala	7.05	12.72
Nagaland	18.88	32.67
Tripura	14.05	34.44

