









| <div>  </div> <div> <div>Overall</div> <div>Vehicle Type</div> <div>₹ Revenue</div> <div>Cancellation</div> <div>Ratings</div> </div> |  |   |                     |                       | <div>01-07-2024</div> <div>31-07-2024</div> |                          |
|--|--|---|---------------------|-----------------------|---|--------------------------|
|  |  | Vehicle Type  | Total Booking Value | Success Booking Value | Avg. Distance Travelled                     | Total Distance Travelled |
|  |  | <br>Prime Sedan  | 5.76M               | 3.59M                 | 24.87                                       | 161K                     |
|  |  | <br>Prime SUV  | 5.48M               | 3.36M                 | 24.83                                       | 154K                     |
|  |  | <br>Prime Plus | 5.57M               | 3.45M                 | 25.00                                       | 156K                     |
|  |  | <br>Mini       | 5.49M               | 3.39M                 | 543.10                                      | 3.39M                    |
|  |  | <br>Auto       | 5.54M               | 3.45M                 | 10.05                                       | 63.21K                   |
|  |  | <br>Bike       | 5.67M               | 3.46M                 | 160.5K                                      | 161K                     |
|  |  | <br>E-Bike     | 5.67M               | 3.52M                 | 25.05                                       | 161K                     |

