



Sales Overview

Monthly Sales

Top 10 Categories

Time Performance

Year

All

Month

All

Sales

€ 1,101K

No. Transactions

22.741K

Avg Sales per Order

€ 48.0

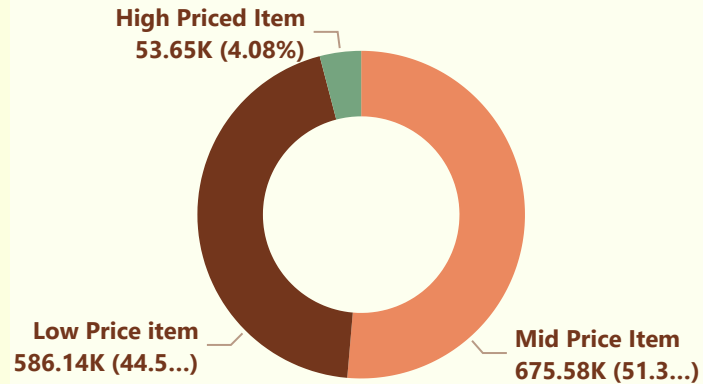
No. Customers

50K

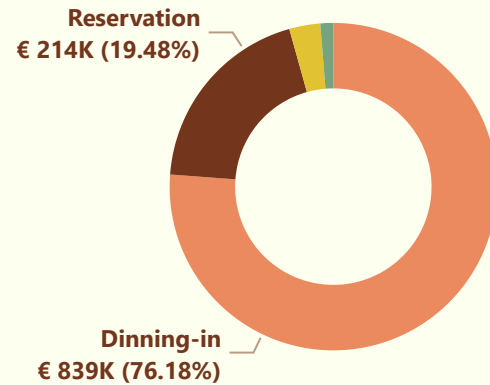
Avg. Sales Per Customer

€ 21.85


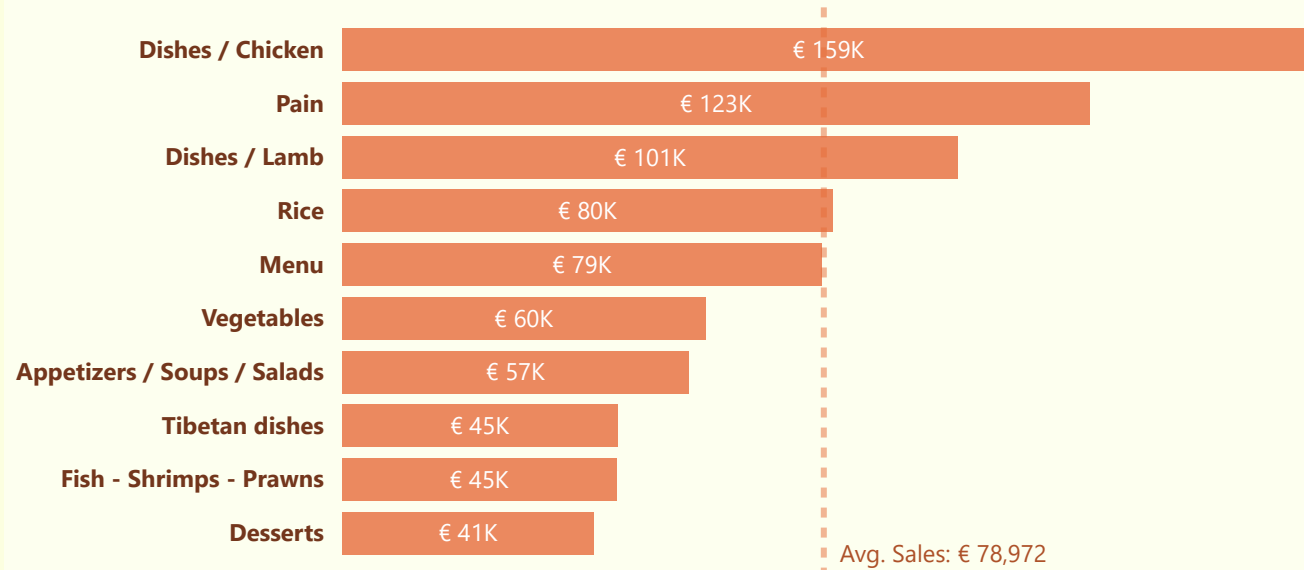
Sales by Item Price Level



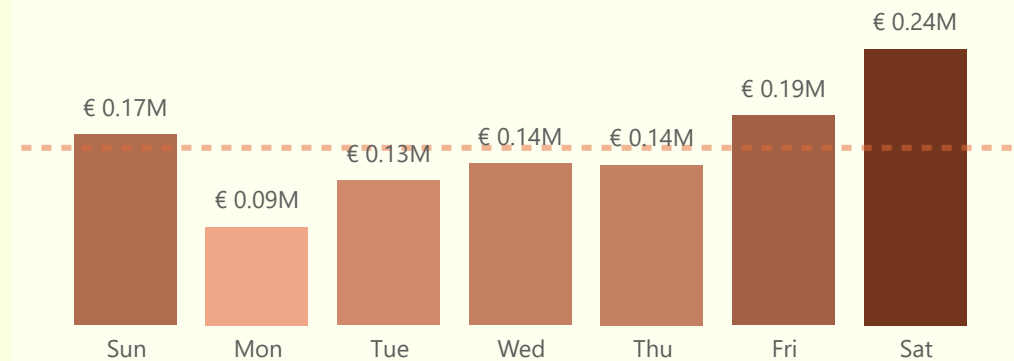
Sales by Order Type



Sales of Top 10 Categories



Sales by Day





Sales Overview

Monthly Sales

Top 10 Categories

Time Performance

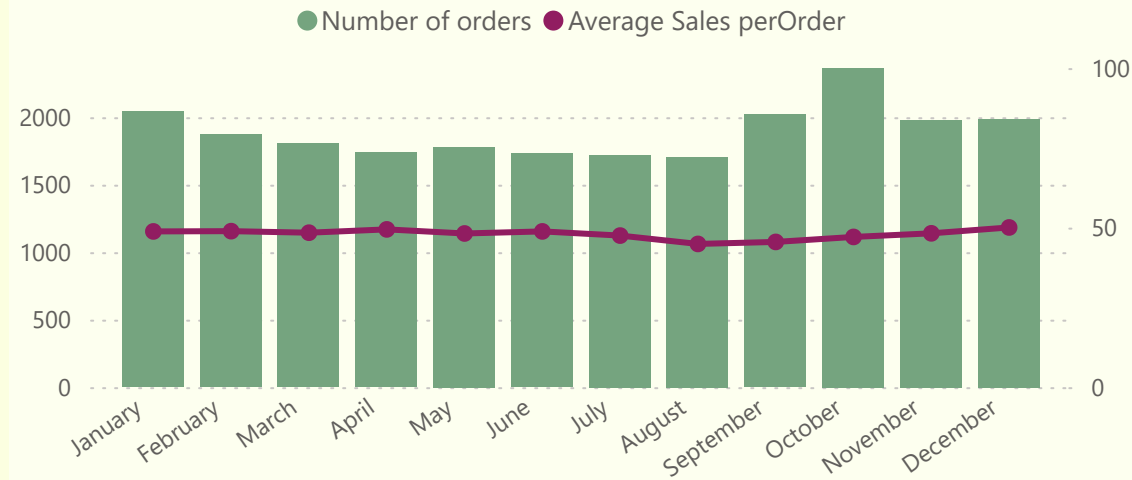
Year

All

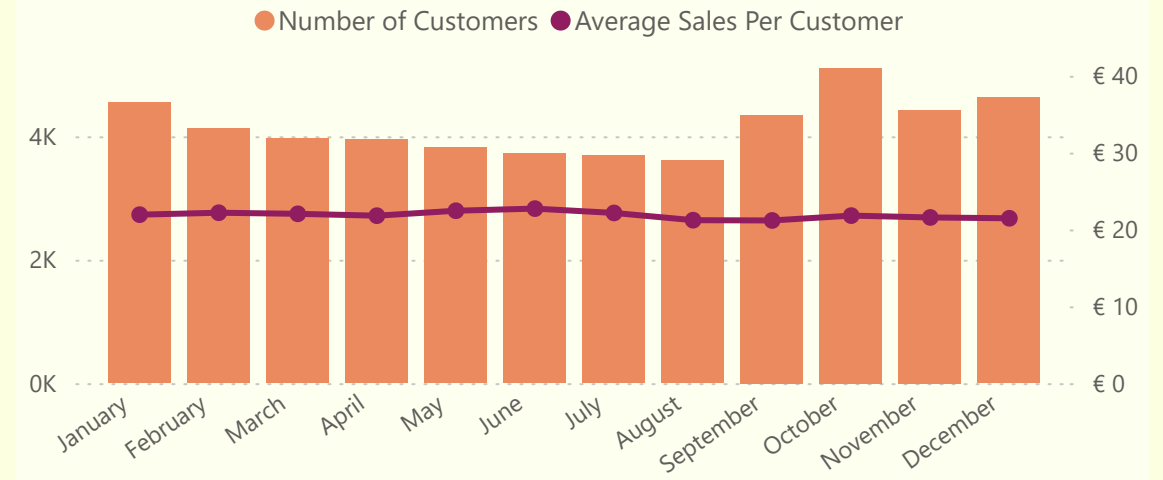
Month

All

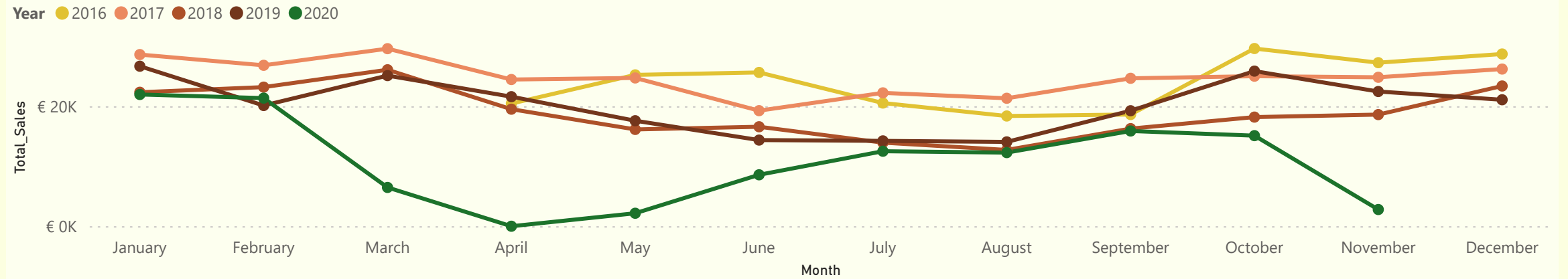
Avg. Sales and No. Orders by Month



Avg. Sales Per Customer and No. Customers by Month



Sales Evolution over Time



Year	January	February	March	April	May	June	July	August	September	October	November	December	Total
2017	€ 28,628	€ 26,836	€ 29,610	€ 24,465	€ 24,728	€ 19,273	€ 22,241	€ 21,340	€ 24,669	€ 25,021	€ 24,840	€ 26,212	€ 297,862
2019	€ 26,686	€ 20,130	€ 25,120	€ 21,603	€ 17,594	€ 14,367	€ 14,234	€ 14,064	€ 19,261	€ 25,868	€ 22,465	€ 21,092	€ 242,485
2018	€ 22,342	€ 23,199	€ 26,092	€ 19,518	€ 16,143	€ 16,589	€ 13,939	€ 12,725	€ 16,279	€ 18,200	€ 18,618	€ 23,385	€ 227,025
2016				€ 20,459	€ 25,240	€ 25,646	€ 20,545	€ 18,382	€ 18,629	€ 29,635	€ 27,273	€ 28,722	€ 214,531
2020	€ 21,970	€ 21,365	€ 6,468	€ 0	€ 2,165	€ 8,578	€ 12,507	€ 12,279	€ 15,882	€ 15,105	€ 2,786		€ 119,100



Sales Overview

Monthly Sales

Top 10 Categories

Time Performance

Year

All

Month

All

No. Categories

68

No. Items

515

Quantity Sold

197K

Quantity Sold of Top 10 Items

58K

% of Qty. Sold of Top 10 items

29.33%

Sales of Top 10 Items

€ 425K

% of Sales of Top 10 Items

38.57%

Category	Sales	Sales% of Total	Item Price	Quantity Sold
+ Tandoor specialty starters	€ 22,709	2.06%	€ 7.6	3019
+ Appetizers	€ 21,845	1.98%	€ 4.8	4614
+ PDO Red Wines	€ 19,379	1.76%	€ 9.5	2018
+ Tibetan entry	€ 16,434	1.49%	€ 6.6	2557
+ Tea/coffee	€ 13,854	1.26%	€ 3.0	4570
+ Tibetan specialties Starter	€ 12,527	1.14%	€ 6.0	2147
+ Menu Express	€ 11,968	1.09%	€ 11.0	1088
+ Rose wines AOP	€ 10,704	0.97%	€ 10.8	986
+ Bordeaux Red PDO	€ 8,494	0.77%	€ 15.7	534
+ Wine by the glass 14 cl	€ 8,432	0.77%	€ 4.0	2113
+ Lassi	€ 8,134	0.74%	€ 3.8	2121
+ Waters	€ 7,464	0.68%	€ 2.6	2844
+ Sagarmatha starter mix	€ 7,014	0.64%	€ 10.9	642
+ Supplement	€ 6,894	0.63%	€ 2.0	3449
+ Tasting menu	€ 6,087	0.55%	€ 25.9	235
+ Coasts of Provence	€ 5,706	0.52%	€ 17.2	331
+ Tea	€ 5,420	0.49%	€ 3.5	1550
+ Wine India	€ 5,246	0.48%	€ 11.5	464
Total	€ 1,101,010	100.00%	€ 5.6	196916

Sales of Top 10 items



Menu Type ● Fixed Menu ● Individual Items Menu



Sales Overview

Monthly Sales

Top 10 Categories

Time Performance

Year

All

Month

All

Min. Time Duration to Close Orders

00:00:05

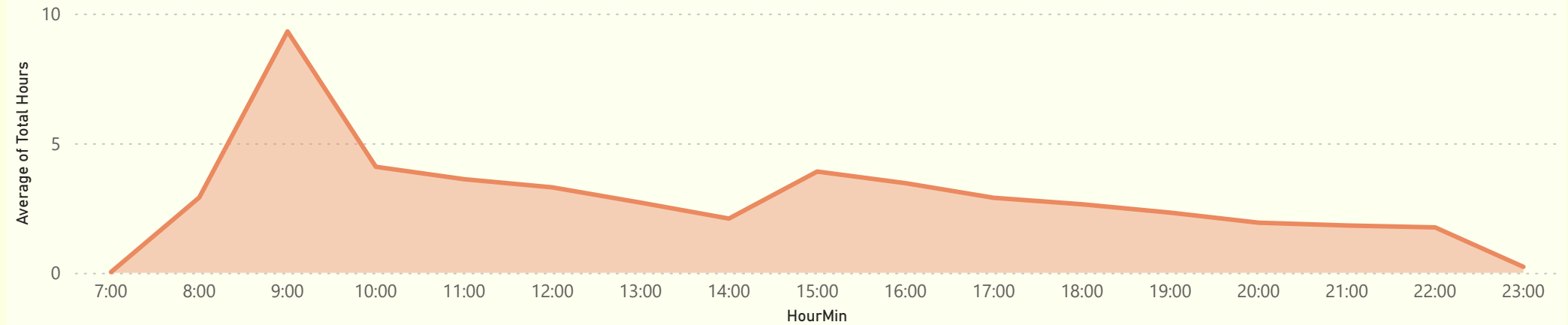
Avg. Time Duration to Close Orders

02:41:23

Max. Time Duration to Close Orders

2d 00:30:03

Avg. Duration to Close an Order.



No. Transactions and No. Customers per Hour

Count of id\_order Sum of m\_customers\_nb

